THE DIOCESE OF RHODE ISLAND



JOURNAL OF THE 232nd CONVENTION

October 27th-28th, 2023

Convention 2022 to Convention 2023

Episcopal Diocese of Rhode Island

JOURNAL OF CONVENTION October 27th -28th 2023

REPORTS FROM CONVENTION 2022-2023

Officers and Committees of Convention	3
Canonically Resident Clergy	6
Convention Roll of Delegates & Alternates	10
Convention Roll of Clergy	12
Journal of Proceedings	14
Bishop's Address	20
Convention Necrology	24
Parochial Organizations	25
ANNUAL REPORTS	
Bishop's Official Acts	26
Report of Diocesan Council	27
Report of the Standing Committee	44
Report of the Commission on Ministry	46
Report of the Creation Care Task Force	48
Report of the Congregation Development Commission	50
Report of Episcopal Charities	51
Report of the Elections Committee	53

APPENDIX

- I. Parochial Statistics and Reports
- II. Summary Budget
- III. Audit Report

Diocesan Officers

The Rt. Rev. W. Nicholas Knisely, President 275 N. Main St., Providence, RI 02903 401-274-4500, x223 nicholas@episcopalri.org

Ms. Victoria Escalera, Treasurer 275 N. Main St., Providence RI 02903 274-4500, x246 vicki@episcopalri.org

The Rev. Bettine Besier Secretary to Convention 275 N. Main Street Providence, RI 02903 (860)303-5927 jnuttall8@hotmail.com

Standing Committee

The Rev. Elizabeth Habecker (2023)

Mr. Orville Forbes (2023) Dr. Rebecca Silliman (2024)

The Rev. Susan Wrathall (2024)

Mr. David Monroe (2025)

The Rev. Jacquelyn Kirby (2025)

The Rev. Kevin Beesley (2026)

Mr. W. Grant Willis (2026)

Diocesan Council

The Rt. Rev. W. Nicholas Knisely,

President

Elected by Convention

Mr. Robert Fye (2024)

Ms. Phyllis Spaziano (2024)

Ms. Olive Swinski (2024)

The Rev. Dorothy Brightman (2024)

The. Rev. John Lynch (2024)

The Rev. Christa Levesque-Moore (2024)

Ms. Margaret Clifton (2025) The Rev. Peter Tierney (2025) **Appointed by Bishop**

The Rev. Tanya Watt (2024)

Ms. Allison Huff (2024)

Ms. Cheryl Abney (2024)

The Rev. Elizabeth Sherman (2024)

The Rev. Edward Beaudreau (2025)

Diocesan Council Ex-Officio

Ms. Victoria Escalera, Treasurer The Rev. Canon Dr. Dena Cleaver-

Bartholomew, Staff

Mr. Edward Biddle, Staff

Commission on Finance

Mr. Stanley Schofield (2024)

Mr. James Segovis (2024), Chair

Mr. Andrew Faulkner (2024)

Mr. Robert Bergstrand (2024)

The Rev. Dr. Veronica Tierney (2024)

The Rev. Mary Ann Canavan (2025)

Ms. Jane Peach (2025)

The Rev. Dante Tavolaro (2025)

The Bishop, ex officio

Ms. Victoria Escalera ex officio

Mr. Edward Biddle, Staff

The Rev. Canon Dr. Dena

Cleaver-Bartholomew, Staff

Ms. Joan T. DeCelles, Staff

Commission on Ministry

The Rev. Craig Swan (2022)

Ms. Murry Edwards (2024)

Ms. Elizabeth Fornal (2024) Chair

The Rev. Linda Griggs (2024)

The Rev. Jonathan Huyck (2024)

Ms. Patricia Morokoff (2024)

Mr. Kenneth Stomberg (2024)

The Rev. Joan Testin (2024)

The Rev. Canon Dr. Canon Dena

Cleaver- Bartholomew, Staff

Commission on Investments

The Rev. Scott Lee (2024), Chair The Rev. Jennifer Pederick (2024)

Mr. David Monroe (2024)

Ms. Elizabeth Segovis (2024)

Mr. Matthew DiTomasso (2024)

Mr. Dennis McLeavey (2024)

Mr. Mark D'Agostino (2024)

Mr. Rick Burlingame (2025)

Ms. Liz Segovis (2025)

The Rev. Dr. Veronica Tierney (2025)

Mr. Ed Biddle, Staff

Ms. Vicki Escalera, Treasurer, ex officio

The Bishop, ex officio

Clergy Misconduct Intake Officers

The Rev. Sandra Haines-Murdocco

401-742-0621

intake@episcopalri.org

The Rev. Craig Swan

315-729-6580

intake@episcopalri.org

Mr. John Bracken

401-864-5186

jhbracken3@gmail.com

Mr. David Whitman

401-749-5859

dwhitman48@gmail.com

Commission on Congregational Development

The Rev. Patrick Greene (2024), Chair

The Rev. Julianne Hanavan (2024)

Ms. Phyllis Schumacher (2024)

Ms. Ivy Swinski (2024)

The Rev. Timothy Watt (2024)

The Rev. Johanna Marcure (2024)

Ms. Allison Martin (2025)

The Rev. Canon Dr. Dena Cleaver-Bartholomew,

Staff

The Rev. Mary Ann Mello, Staff

Disciplinary Board

The Rev. Joan Testin, (2024), Chair

Mr. James Grayshaw (2024)

The Rev. Alvin Marcetti (2024)

Mr. Neal McNamera (2024)

The Rev. Susan Wrathall (2024)

The Rev. Linda Griggs (2024)

Mr. Stephen Croteau (2025)

Mr. John Hines (2025)

The Rev. Hartwell Hylton (2025) *

The Rev. Jennifer Zogg (2025)

Deputies to General Convention 2022/2025

Mr. Scott Avedisian (2025)

Ms. Olive Swinski (2025)

Ms. Laura Clarke (2025

Mr. Adejuwon Aikulola (2025)

The Rev. Sunil Chandy (2025)

The Rev. Patrick Greene (2025)

The Rev. Dante Tavolaro (2025)

The Rev. Cn. Dena Cleaver-Bartholomew

(2025)

Representatives to Executive Council from Province 1

The Rev. Geoffrey Smith 2024) The Ven. Aaron Perkins (2024)

Ms. Betsy Ridge (2024)

Alternates to General Convention 2022/2025

Mr. Kinte Howie (2025)

The Ven. Janice Grinnell (2025)

The Rev. Dr. Veronica Tierney (2025)

Rhode Island Representatives to Provincial Synod

Ms. Olive Swinski

The Rev. Beth Sherman

The Rev. Michele Adamo

Deaneries

Central Deanery

Sts. Matthew & Mark (Barrington)

Church of the Epiphany (East Providence)

St. Mary's (East Providence)

All Saints' Memorial (Providence)

Grace Church (Providence)

St. Peter and St. Andrew (Providence)

St. Martin's (Providence)

Clergy Dean: The Rev. Linda Griggs

Church of the Redeemer (Providence)

St. James (North Providence)

S. Stephen's (Providence)

St. Thomas (Greenville)

Trinity (North Scituate)

West Bay Deanery

Church of the Ascension Cranston)

St. David's on the Hill (Cranston)

Transfiguration (Cranston)

Trinity (Cranston)

St. Francis (Coventry)

Lay Dean: Ms. Kim Cabral

Clergy Dean: The Rev. Susan Wrathall

All Saints (Warwick)

St. Barnabas (Warwick)

St.Mark's (Warwick)

Blackstone Deanery

Emmanuel (Cumberland)

Christ Church (Lincoln)

St. Luke's (Pawtucket)

St. James (Woonsocket)

Lay Dean: Lorry Boss

Clergy Dean: Mary Ann Mello

St. George's (Central Falls)

Church of the Good Shepherd (Pawtucket)

St. Paul's (Pawtucket)

Aquidneck Deanery

St. John's (Barrington)

St. Michael's (Bristol)

St. Andrew's by-the-Sea (Little Compton)

Holy Cross (Middletown)

St. Columba's (Middletown)

Emmanuel (Newport)

St. John's (Newport)

Lay Dean: Mr. Scott Hovanec

Clergy Dean: The Rev. Michael Horvath

Trinity (Newport)

St. Mary's (Portsmouth)

St. Paul's (Portsmouth)

Holy Trinity (Tiverton)

St. Matthew's (Jamestown)

Narragansett Deanery

St. Thomas (Alton)

St. Ann's by-the-Sea (Block Island)

Holy Spirit (Charlestown)

St. Luke's (East Greenwich)

St. Augustine's (Kingston)

St. Elizabeth's (Hope Valley)

Clergy Dean: The Rev. Elizabeth Sherman

St. Peter's by-the-Sea (Narragansett) Church of the Ascension (Wakefield) Christ Church (Westerly)

St. Paul's (N. Kingstown)

St. John the Divine (Saunderstown)

Canonically Resident Clergy

Adamo, Michele	6/27/2020
Alexander, John D	11/6/2000
Almon, Austin A Jr	7/13/1985
Ames, David A	2/1/1996
Anderson, Evangeline	6/18/1994
Bailey, Noel A	2/13/2013
Beaudreau, Edward Gil Jr	6/16/2018
Beesley, Kevin	10/28/2021
Besier, Bettine E	8/1/1997
Bolles-Beaven, Anne	2/5/2020
Boucher, Charles Edward	3/4/2005
Bradner, Lawrence H	3/7/1977
Brower, Meaghan Kelly	11/29/2012
Bucco, Dennis	6/9/2007
Buckles, Virginia	8/1/2023
Burke, Anne B	9/12/2009
Burlington, R Craig	3/4/1992
Burton, Christine H	3/28/1992
Campbell, Patrick	10/8/2011
Canavan, Mary	12/10/2018
Carpenter, Susan Elizabeth	6/14/2008
Cassels, Christine	6/10/2017
Cleaver-Bartholomew, Dena	8/11/2019
Close, Leroy	1/19/2005
Coburn, Michael C	8/18/1998
Dean, Edward	6/11/2016
DeCarvalho, Maria E A	6/23/1990
Devens, Philip	2/26/1987
Dobbins, David	9/7/2012
Drake, Jo-Ann J	2/1/1993
Schoenberg, Clare Fischer-Davies	7/12/2005
Frink, James P	6/20/1959
Gordon, Harrington M	6/24/1955
Greene, Patrick J	5/22/2010

Canonically Resident Clergy Continued

Gregory, Pamela	3/24/2998
Grenz, Linda L	10/11/2012
Griggs, Linda	10/7/2015
Grinnell, Janice L	3/16/1991
Habecker, Elizabeth	11/9/2017
Haines-Murdocco, Sandra P	9/21/1994
Hallenbeck, Edwin	7/13/1985
Hanavan, Julianne	6/23/2018
Heistand, Virginia	6/22/2012
Higbie, Margaret C F	6/23/1990
Higginbotham, John	1/8/2011
Horvath, Michael	2/11/2019
Humphrey, Nathan J A	10/16/2013
Hutnak, Andrea	5/1/2023
Huyck, Jonathan T	11/8/2010
Hylton, George Hartwell	9/12/2020
Izzi, Robert	6/9/2018
Jacob, James	11/16/2015
Johnson, Ida R	7/13/1985
Johnson, Michaela M	12/1/1992
Johnstone, Mary	1/24/2013
Julian, Mercedes	4/12/2010
Kelliher, James	6/11/2016
Kirby, Jacquelyn	6/21/2014
Knisely, W Nicholas	11/17/2012
Lavallee, Donald A	6/19/1965
Lee, Scott	8/25/2017
Lemery, Gary C	8/19/1983
Lesieur, Betsy	7/13/1985
Lindeman, Eileen	4/22/2014
Lindeman, Michell	1/28/2019
Locke, William R	12/27/1993
Lopez Bolanos, Eddy E	6/30/2022
Lynch, John J	10/7/2016
MacLeod, Norman M III	4/8/2021
Manchester, Sean	11/16/1992

Canonically Resident Clergy Continued

Marcetti, Alvin Julian	5/14/2015
Marcure, Johanna	2/1/2018
Matthews, M Theresa	3/31/2006
Mays-Stock, Barbara L	3/20/1994
Mello, Mary Ann	6/15/2013
Michaelson, Peter R	3/26/1993
Miller, Nancy F	6/24/1995
Moore-Levesque, Christa	5/29/2019
Morgan, Richard	1/5/1994
Nestor, Elizabeth M	6/29/1979
Olmsted, Nancy K Y	12/19/1994
Peckham, Ashley H	6/27/1970
Pedrick, Jennifer L	6/13/1998
Penfield, Joyce	6/27/2002
Perry, Cecelia C	1/27/1996
Ponder, Savannah	10/1/2023
Prior, John Gregory	4/10/2022
Rannenberg, Pamela	12/16/1999
Rich, Timothy T	10/3/2012
Rogers, John	2/21/1984
Saxe, Sarah	7/20/2022
Schweinsburg, Richard Jr	5/20/1998
Scott, Keith E	6/28/1965
Sessions, Marcia A	8/1/1994
Shattuck, Gardiner H	7/15/1986
Sherman, Elizabeth	11/27/2018
Shippee, Richard C	6/14/1975
Shobe, Melody W	9/13/2010
Shoemaker, H Stephanie C	3/16/1991
Simonian, Marlene	6/23/1990
Simpson, Richard R	8/26/1997
Spulnik, Frederick J	6/26/1984
Stahl, Daryl W	8/15/1990
Stenning, Gordon J	6/24/1955
Stiles, Susan R	1/27/1996
Strahan, Linda C	2/21/1984

Canonically Resident Clergy Continued

Straley, Benjamin	9/11/2020
Sutherland, Mark	7/14/2014
Swan, Craig	11/4/2015
Swinski, Grace	6/11/2016
Tarrant, Paul	2/23/1995
Tavolaro, Dante	6/10/2017
Testin, Joan M	4/3/2013
Thorne Joyce	5/22/2010
Tierney, Peter G III	6/30/2010
Tierney, Veronica M	1/12/2012
Trafford, Edward J	4/5/1986
Twelves, Paul D	12/17/1996
Ulanowski, Paula H	4/17/1983
Vanderau, Robert J Jr	3/17/1994
Watt, Tanya	4/29/2022
Watt, Timothy	8/5/2020
Wells, Della Wager	8/25/2018
West, Jennifer	12/18/2019
Westhorp, Peter H G	6/24/1968
Wheelock, L Gail	2/4/1989
Willis, Nancy A	6/15/1996
Wolf, Geralyn	2/17/1996
Wrathall, Susan Lynn	5/25/2006
Wright, Elizabeth L	2/4/1989
Zogg, Jennifer	5/14/2015

Roll of Delegates

First NameLast NameCongregationScottAvedisianTrinity, Cranston

Elizabeth Anderson Church of the Transfiguration, Cranston
Brian Bannon St. Peter by the Sea, Narragansett

DebraBergeronSt. Mark's, WarwickAnnBettingerSt. Thomas, AltonMarciaBosworthSt. Michael's, Bristol

Deb St. Matthew's, Jamestown Britton Tina Caldwell St. Thomas, Greenville William Chase St. Francis, Coventry Margaret (Peg) Collins Ascension, Wakefield Deborah Collins St. Luke's, East Greenwich Jennifer Conrad St. Luke's, Pawtucket John Corbishley St. Mary's, Portsmouth Stephen Croteau St. Thomas, Greenville Mark D'Agostino St. Michael's, Bristol

JoanDalyChurch of the Redeemer, ProvidenceKristenDeeChurch of the Epiphany, Rumford

Rita St. Paul's, Pawtucket **Despres** April Donahower All Saints, Providence Drake **Betsy** St. Stephen's, Providence Pamela Dresselhouse St. Luke's, East Greenwich Dave Ferkinhoff St. Mary's, Portsmouth Dorothy **Fleming** St. Luke's, East Greenwich Bob Glew Trinity, North Scituate

Todd Grisdale St. Peter and St. Andrew, Providence

Elizabeth Hallenbeck St. John's, Barrington

Carol Hill St. Ann's by the Sea, Block Island Jason Hogue Church of the Epiphany, Rumford

Susannah Holloway St. John's, Barrington

Barbara Hoskin St. Matthew and St. Mark, Barrington Todd Hoskin St. Matthew and St. Mark, Barrington

Scott Hovanec Holy Cross, Middleton
Raymond Kuhn Christ Church, Westerly
Leslie Kurtz St. Matthew's, Jamestown

Phoebe Livingston Trinity, Newport

Lauren Loader St. James, North Providence

Lora MacFall St. Andrew's by the Sea, Little Compton

ValerieMartinEmmanuel, NewportStevensMcAleerSt. Martin's, ProvidenceSteveMcLoughlinSt. Luke's, East GreenwichCarissaMillsGrace Church, Providence

Barbara Mooney Emmanuel, Cumberland
George Nathanson St. Francis, Coventry
Jessica O'Meara-Glew Trinity, North Scituate
Arthur (Zeke) Olsen St. Augustine's, Kingston
Arlene Orcutt All Saints, Pontiac

Arlene Orcutt All Saints, Pontiac Donald Pasetti Christ Church, Westerly Don Peach St. James, Woonsocket Peach Jane St. James, Woonsocket Emmanuel, Cumberland Beverly Pepe Marie Piadade St. Thomas, Greenville Jeffrey Reise St. Paul's, Portsmouth Stanley Schofield St. Barnabas, Warwick Heidi Seddon St. Barnabas, Warwick Joseph Silvestri Good Shepherd, Pawtucket Joyce Silvestri Good Shepherd, Pawtucket Smith St. John's, Barrington

Wendy Smith St. John's, Barrington
Sue Smith St. Paul's, Wickford
John Smith Trinity, Newport
Jeanne Soares St. Mark's, Warwick

Rosemary Soscia St. David's on the Hill, Cranston Adrienne Southgate Grace Church, Providence

David Gregory Spears Trinity, Cranston

St. Columba's, Middletown Nancy Stafford Diane Stamp Grace Church, Providence St. Luke's, Pawtucket Barbara Stevenson Margaret Thomas Trinity, Cranston Vera Toto Ascension, Cranston Debra Venancio Emmanuel, Newport Bobbi Wexler St. John's, Barrington Faith Zabriskie St. John's, Newport

Jennifer Clancy St. Columba's, Middletown

Clergy Roll of Convention

The Rev. Michele Adamo The Rev. Austin Almon The Rev. Anderson Becky The Rev. Noel Bailey The Rev. Edward Beaud The Rev. Kevin Beesley The Rev. **Bettine** Besier

The Rev. Anne Bolles-Beaven

The Rev. Meaghan Brower The Rev. **Dennis** Bucco The Rev. Patrick Campbell The Rev. Mary Ann Canavan The Rev. Susan Carpenter The Rev. Christine Cassels

The Rev. Dena Cleaver-Bartholomew

The Rev. Mike Coburn The Rev. Edward Dean The Rev. Jo-Ann Drake The Rev. Patrick Greene The Rev. Pam Gregory The Rev. Linda Griggs The Rev. Jan Grinnell The Rev. Elizabeth Habecker

The Rev. Sandra Haines-Murdoco

The Rev. Edwin Hallenbeck
The Rev. Julianne Hanavan

The Rev. John Higginbotham

The Rev. Michael Horvath The Rev. Nathan Humphrey The Rev. Andrea Hutnak The Rev. Jonathan Huyck The Rev. Hylton Hartwell The Rev. Jacob **James** The Rev. Mary Johnstone The Rev. Jim Kelliher The Rev. Jackie Kirby The Rev. **Nicholas** Knisely

The Rev. Scott Lee
The Rev. William Locke
The Rev. Eddy Lopez

Clergy Roll of Convention Continued

The Rev.	John	Lynch
The Rev.	Norman	MacLeod
The Rev.	Sean	Manchester
The Rev.	Alan	Marcetti
The Rev.	Johanna	Marcure
The Rev.	Mary Ann	Mello
The Rev.	Peter	Michaelson
The Rev.	Christa	Moore-Levesque
The Rev.	Richard	Morgan
The Rev.	Elizabeth	Nestor
The Rev.	Jennifer	Pedrick
The Rev.	Pamela	Rannenberg
The Rev.	Spencer	Reece
The Rev.	Timothy	Rich
The Rev.	Sarah	Saxe
The Rev.	Rich	Schweinsburg
The Rev.	Gardiner	Shattuck
The Rev.	Elizabeth	Sherman
The Rev.	Stephanie	Shoemaker
The Rev.	Gordon	Stenning
The Rev.	Linda	Strahan
The Rev.	Benjamin	Straley
The Rev.	Mark	Sutherland
The Rev.	Craig	Swan
The Rev.	Grace	Swinksi
The Rev.	Dante	Tavolaro
The Rev.	Joan	Testin
The Rev.	Joyce	Thorne
The Rev.	Peter	Tierney
The Rev.	Veronica	Tierney
The Rev.	Tim	Watt
The Rev.	Tanya	Watt
The Rev.	Della	Wager- Wells
The Rev.	Jennifer	West
The Rev.	Susan	Wrathall
The Rev.	Jennifer	Zogg

EPISCOPAL DIOCESE OF RHODE ISLAND JOURNAL OF PROCEEDINGS 232nd ANNUAL CONVENTION OCTOBER 27-28, 2023

The two-hundred-thirty second meeting of the Convention of the Episcopal Diocese of Rhode Island began with Holy Eucharist at 6:00 p.m. on Friday, October 27, 2023 at St. Luke's, East Greenwich, Rhode Island. At that Eucharist, the Very Rev. Andrew McGowan, Dean of Berkeley Divinity School at Yale, was the guest preacher. The Anchor of Hope award was presented to Ms. Joan DeCelles, finance director of the Diocese. The Bishop Higgins award was given to Ms. Nancy Kaull.

Convention reconvened and was called to order by the Rt. Rev. W. Nicholas Knisely, chair, via Zoom on Saturday, October 28 at 9:00 a.m. He opened with a prayer. He introduced the team from Canticle Communications who have been hired to help with technical procedures. They include Mr. Jim Naughton, Ms. Rebecca Wilson, the Rev. Kathleen Moore and Ms. Sophie Kitch-Peck. Kathleen and Sophie were asked to give a short tutorial and they described how to use ElectionBuddy (a cloud-based voting platform) and Zoom voting (votes are conducted by raising virtual hands on Zoom screen).

The Bishop recognized the Rev. Bettine Besier, Secretary of Convention, who reported that at least 1/3 of all clergy of the diocese eligible to vote, and not less than 1/3 of all parishes and missions were represented by at least one delegate, thus constituting a quorum. There were 65 clergy delegates and 61 lay delegates present for a total of 126 persons.

The Bishop recognized Ms. Kathleen Hall, Parliamentarian, who explained the membership requirements and rules of order for Convention. She presented the following:

- The Convention is governed by the Constitution, Canons and Standing Rules of Order of the Diocese of Rhode Island. In addition to clerical and lay members, all deputies to General Convention, all officers of the Diocese and all commissioners of commissions of the Diocese are entitled to a seat and voice, but not a vote.
- All speakers should raise their hand using the "raise hand" function on Zoom when they wish to speak. When called upon, they are asked to identify themselves by stating their name and church affiliation or the office they hold.
- Only a member of Convention has the right to offer a resolution, make a motion and vote. Registered delegates
 and clergy who are canonically resident no later than July 30, 2023, are members. Questions about
 eligibility, should be directed to the Secretary, the Rev. Bettine Besier, using the Zoom chat box.
- Convention is open to all persons unless otherwise ordered by Convention.
- Any resolution for Convention that constitutes a "late resolution" should be emailed to the Rev. Dante Tavolaro, chair of the Committee of Resolutions at convention@episcopalri.org. The Convention must approve consideration of late resolutions before they can be brought to the floor.

The Bishop thanked the Parliamentarian and then asked Convention to grant a seat and voice, but not vote, to the following:

- Commission and committee members
- The clergy serving in congregations who are not canonically resident in the Diocese including
 - The Rev. Virginia Army, serving at St. Andrew's by-the-Sea, Little Compton
 - o The Rev. Virginia Buckles, serving at St. George's School, Portsmouth
 - The Rev. Eletha Buote-Greig, serving at St. Ann's by-the-Sea, Block Island
 - The Rev. Anthony Dinoto, serving at Christ Church, Westerly
 - The Rev. Linda Forsberg, Lutheran pastor serving as missioner of Church Beyond the Walls
 - o The Rev. Alan Hesse, serving at Sts. Matthew and Mark, Barrington
 - o The Rev. Marilyn Mason, serving at St. Paul's, Portsmouth

- o The Rev. Savannah Ponder, serving at Chapel of St. John, Saunderstown
- The Rev. Santiago Rodriguez, Lutheran pastor serving as Hispanic missioner at Ascension, Cranston
- The Rev. Maryalice Sullivan, serving at St. Peter's and St. Andrew's, Providence
- Postulants for Holy Orders: Ron Bailey, Jeffrey Drake Douglas, Thomas Hobin, Thomas May and Jae Rice.

The Secretary moved that seat and voice be granted to these persons. The motion was seconded and was carried unanimously by Zoom vote.

The Bishop asked for any late resolutions and hearing of none, he called on the Secretary to present the agenda. The Secretary asked members of Convention to review the agenda that had been sent to them (also shared on Zoom screen). The Secretary moved the adoption of the agenda as presented. The motion to adopt the agenda was seconded and carried unanimously by Zoom vote.

The Bishop called on the Rev. Bettine Besier, chair of the Committee on Elections to present the nominations for election. She reported that during this cycle of elections and appointments for committees and commissions:

- 6 positions were filled
- 37 of 49 of the congregations in the Diocese have members serving on diocesan committees/commissions. The Committee thanked all who serve in the governance of our Diocese.

The Committee on Elections submitted the following nominations for consideration. Additional nominations from the floor were invited. The procedure to do so is to obtain the consent of the nominee and find eight seconders to send an email to convention@episcopalri.org.

For **STANDING COMMITTEE**

The clergy nominees (elect one) for a four-year term are:

The Rev. Sean Manchester

The Rev. Jennifer Zogg

The lay nominees (elect one) for a four-year term are:

Mr. Greg DePardo

Mr. R. Scott Hovanec

The nominee for the **DIOCESAN TREASURER** for a one-year term is:

Ms. Victoria S. Escalera

The nominee for the **SECRETARY OF CONVENTION** for a one-year term is:

The Rev. Bettine Besier

There being no additional nominations from the floor for any of these elections, the Bishop declared the nominations closed. The elections for Standing Committee were held using ElectionBuddy. The results were:

Clergy

The Rev. Sean Manchester-49 votes

The Rev. Jennifer Zogg-63 votes. She was elected.

Abstentions-6

Lay

Mr. Greg DePardo-38 votes

Mr. R. Scott Hovanec-66 votes. He was elected.

Abstentions-9

There being only one nominee for the office of Treasurer and Secretary of Convention, the Bishop invited a motion to direct the Secretary of Convention to cast a ballot for each office. The motion was made, seconded, and passed unanimously. The Secretary cast a unanimous ballot for each office.

The Bishop then presented a list of nominees to be appointed, with confirmation, by Convention.

Mr. Richard Sayer as the Bishop's Chancellor for a term of one year

The Rev. Mary Ann Mello as the Diocesan Registrar for a term of one year

Ms. Kathleen Hall as Parliamentarian

These nominations were confirmed unanimously by Zoom vote. The Bishop thanked the members of the Committee on Elections- the Rev. Bettine Besier, chair, and Mr. Stan Scofield.

The Bishop announced that the following appointments had been made by the Bishop and confirmed by Diocesan Council:

To the **COMMITTEE ON CANONS**-appointed for a three-year term:

The Rev. Hartwell Hylton

Ms. Carolyn Swiggart

To the **COMMITTEE ON ELECTIONS**-appointed for a three-year term:

Ms. Phyllis Spaziano

The Bishop announced the following election by Diocesan Council:

To the **COMMISSION ON FINANCE**-elected for a three-year term:

Ms. Elaine Burress

The Bishop introduced Ms. Victoria Escalara to give the Treasurer's Report. In this pre-recorded segment, the Treasurer explained the financial status of the Diocese. She said that she is available for questions at any time for those who want more detailed information. Following Ms. Escalera's presentation, the Bishop asked the Secretary for a motion to approve the Treasurer's Report. The Secretary offered the following motion: **That the Treasurer's** Report on the financial operations of the Diocese for the preceding fiscal year (2022) and its financial condition at the close of said year, be accepted as presented. The motion was carried unanimously by Zoom vote.

The Bishop introduced Mr. Ed Biddle, the chief financial officer (CFO), to present the diocesan budget for 2024. In this pre-recorded segment, he explained that the finances of the Diocese are sound. At the direction of the Commission on Finance, the 2024 budget was presented in a narrative form. In 2024, the Diocese will have a balanced budget with approximately \$4.8 million in revenue and \$4.8 million in expenses (which includes a small contingency amount). The CFO answered questions about alternative energies for the Diocese and also about the Center for Reconciliation. The Bishop called on the Secretary to make a motion to accept the budget and set the apportionment amount. The Secretary offered the following motion:

That the budget of the Diocese of Rhode Island, with an apportionment percentage of 15% for calendar year 2024, is hereby approved and adopted as presented; and that for purposes of apportionment for fiscal year 2024, income of each parish and organized mission shall be an amount equal to "Total Normal Operating Income," as set forth in the report known as the Parochial Report for The Episcopal Church, less deductions approved by Diocesan Council of the Diocese of Rhode Island for the second fiscal year immediately preceding the applicable budget year.

The motion passed by Zoom vote.

The Bishop thanked the members of the Commission on Finance, Diocesan Council, Ms. Victoria Escalera, Treasurer, Mr. Edward Biddle, CFO, Ms. Joan DeCelles, Finance Director, Mr. James Segovis, chair of the Commission on Finance, and others who helped to craft the budget. He also thanked all of the congregations who faithfully support the life and ministry of the Diocese with their resources.

A video from the Creation Care Taskforce was shown, then there was a short break until 11:05 am. Following the break, a video from Bridge Camp at ECC was shown.

The Bishop gave his address that had been pre-recorded.

The necrology was read by the Secretary. The text is attached.

The Bishop called on the Rev. Dante Tavolaro, chair of the Committee on Resolutions, to present the resolutions. The first resolution submitted by the Committee on Elections is as follows:

Be it resolved, that the 232nd Convention of the Episcopal Diocese of Rhode Island amend Standing Rule of Order 15 to read:

- 15. Nominations. The Committee on Elections shall receive nominations to any elective office to be filled by Convention in one of the following ways:
- (a) by written or electronic nomination provided to the chair to the Committee at least forty-five (45) days prior to the date on which Convention is scheduled to meet, signed, or electronically endorsed by the nominee and accompanied by a brief biographical description. A lay person seeking nomination must be a communicant in good standing of a congregation in the Diocese and submit a signed or electronic endorsement from the priest-in-charge of the congregation, or senior warden in the absence of a priest-in-charge; or
- (b) the Committee shall make a nomination for each elective office for which no other nomination shall have been made; or
- (c) from the floor of Convention, provided each such nomination from the floor is seconded by not less than eight (8) members of Convention.

At least ninety (90) days before each annual session of Convention, the Secretary of Convention shall transmit to every member of Convention a list of the offices to be filled by election at the coming session, together with directions concerning the manner in which nominations to said offices may be made. The Committee shall prepare ballots which list the names of persons duly nominated in advance of the meeting. Ballots shall include information as to the method of voting; and, in voting, only such ballots shall be used. The Committee shall deliver to the Secretary of Convention, the names of nominees, together with a brief biographical description of each candidate, in sufficient time to distribute to every member of Convention at least ten (10) days before the date of Convention.

The Committee on Resolutions recommended the adoption of this resolution. The Bishop called on the Rev. Bettine Besier, chair of the Committee on Elections who spoke about the resolution and explained that the current nomination process requires each nominee to obtain three signatures from Convention delegates. This proposed change eliminates the need for three signatures/endorsements for every nomination. The Bishop then called on the Rev. Della Wager Wells, a member of the Committee on Canons who stated that this resolution is not supported by the Committee on Canons. A vote was held using ElectionBuddy.

In favor of resolution-49 votes. Oppose resolution-50 votes. The resolution was not adopted.

The Bishop called on the Rev. Dr. Dena Cleaver-Bartholomew to present the following resolution from the Committee on Canons.

Be it resolved, that the 232nd Convention of the Episcopal Diocese of Rhode Island amend Article V, Section 5.7 of the Constitution to read:

When not otherwise a member of Convention all deputies to General Convention, all officers of the Diocese, and all commissioners of commissions of the Diocese, and a slate of others at the Bishop's discretion and with the consent of Convention, shall, ex officio, be entitled to a seat and voice in the Convention, but not to a vote.

The Committee on Resolutions recommended the adoption of this resolution. Since this resolution is a constitutional amendment, it requires a vote by orders at two successive diocesan conventions to be adopted. Discussion followed. A motion was made and seconded to strike the words, "ex officio" from the resolution. A Zoom vote was held and the motion to amend passed (94 in favor). A vote was called on the amended resolution. This was a vote by orders using ElectionBuddy.

Clergy votes: In favor of resolution-54 votes. Oppose resolution-2 votes.

Lay votes: In favor of resolution-49 votes. Oppose resolution-3 votes.

The amended resolution was adopted. This was the first reading and it will be presented again at the 233rd Diocesan Convention.

At this time, the Bishop called on a clergy delegate who reported that she had trouble voting on the first resolution using ElectionBuddy. Since the vote was very close, it was asked if the vote could be redone. The Bishop consulted with the Parliamentarian. According to the Standing Rules of Order for Convention, a vote can be reconsidered if 2/3's of those present vote in favor of that. The original number of voting members totaled 126 and 2/3's of that is 84. A motion was made and seconded to reconsider the vote of the resolution from the Committee on Elections. The motion received 74 votes and was not adopted. This vote was conducted by Zoom voting.

The Bishop introduced new clergy and announced some changes in Diocesan and congregational leadership.

Clergy Transitions Since Diocesan Convention 2022

- The Rev. Meaghan Brower, Executive Director, concluded her ministry at Episcopal Conference Center, May 2023, and began serving as Associate Rector, St. Mary's, Portsmouth, June 2023.
- The Rev. Andrea Hutnak began serving as Deacon, St. Barnabas, Warwick, June 2023.
- The Rev. Sunil Chandy, Rector, Christ Church, Westerly concluded his ministry, July 2023 and accepted a call as Canon of the Central Collaborative and Coach for Digital Community at the Dioceses of Eastern and Western Michigan, August 2023.
- The Rev. Anthony Dinoto, Interim, Christ Church, Westerly beginning August 2023.
- The Rev. Savannah Ponder, Priest-in-Charge, The Chapel of St. John the Divine, Saunderstown, beginning August 2023.
- The Rev. Eddy Lopez, Priest-in-Charge, St. James, North Providence, beginning August 2023.
- The Rev. John Alexander, Interim, St. Mark's, Warwick, to begin November 2023.

Retirements

• The Rev. Susan Wrathall, Rector, St. Mark's, Warwick, July 2023

Ordinations

- The Rev. Andrea Hutnak, ordained Deacon, June 3, 2023
- The Rev. Virginia Buckles, ordained Deacon, August 5, 2023

Changes at ECC:

- Ms. Sara Clarke was appointed Chief Operating Officer after serving as Director of Administration since 2017.
- Ms. Marisa Rainey has worked at ECC since 2011, most recently as City Camp Director and has shifted to Summer Camp and Program Director.
- Ms. Kaitlyn Costa affiliated with ECC since 2006, worked on staff from 2014 to 2018 and now is Program and Admin. Coordinator.

Changes at Diocesan House

- Mr. Anthony Rodriguez is Building Superintendent at Hallworth House, having succeeded to the position
 previously held by Steve Federico. Anthony reports to Ed Biddle, and works closely with Lance Roberts
 in planning and analysis of capital projects.
- Ms. Barbara Stevenson, the longtime treasurer of St. Luke's, Pawtucket has taken on the part-time bookkeeping position vacated by Julie Douangmala.

The Bishop called on the Rev. Dante Tavolaro, chair of the Committee on Resolutions, to present the courtesy resolutions as follow:

Resolved, that the 232nd Diocesan Convention expresses its gratitude to our bishop, the Rt. Rev. W. Nicholas Knisely, and his family Karen and Kenney, as he faithfully leads our diocese, and be it further

Resolved, that this Convention expresses its appreciation to the Very Rev'd Andrew B. McGowan, Dean of Berkley Divinity School at Yale, for leading the workshop and for preaching at the Convention Eucharist, and be it further

Resolved, that this Convention sends its greetings of affection and prayers to our retired bishop and her spouse, the Rt. Rev. Geralyn Wolf and her husband Tom Bair, and be it further

Resolved, that this Convention gives thanks for the life and ministry of the Rt. Rev. David Joslin, and sends condolences to his wife Missy Bennett and their family, and be it further

Resolved, that this Convention extends its greetings to our Presiding Bishop, the Most Reverend Michael Curry, offering our prayers for his continued recovery and our gratitude for his ministry in this his final year as Presiding Bishop, and be it further

Resolved, that this Convention extends its greetings to the Archbishop of Canterbury, the Most Reverend Justin Welby, and be it further

Resolved, that this Convention extends our prayers to Archbishop Hosam Naoum and the Episcopal Church in Jerusalem and the Middle East during this time of war in the Holy Land, and be it further

Resolved, that this Convention extends its congratulations to Joan DeCelles on being the recipient of the Anchor of Hope award, and to Nancy Kaull on being the recipient of the Bishop Higgins award, and be it further Resolved, that this Convention congratulates the following priests and deacons on their significant ordination anniversaries:

On his 68th anniversary, the Rev'd Paul Twelves

On their 67th anniversary, the Rev'ds Harrington Gordon and Gordon Stenning

On their 64th anniversary, the Rev'ds Keith Scott and James Frink

On his 62nd anniversary, the Rev'd Daryl Stahl

On his 50th anniversary, the Rev'd Richard Morgan

On her 45th anniversary, the Rev'd Jo-Ann Drake

On their 40th anniversary, the Rev'ds Paul Tarrant, Paula Ulanowski, and Elizabeth Sherman

On their 35th anniversary, the Rev'ds Alvin Marcetti, Michela Johnson, and W. David Dobbins

On their 30th anniversary, the the Rev'ds Gary Lemery and John Alexander, and be it further

Resolved, that this Convention expresses its appreciation to all the dedicated Episcopalians throughout our state who work so diligently for our Diocese on its various commissions, committees, and institutions, and be it further

Resolved, that this Convention expresses its thanks to all those who prepare, help, and support this Convention, and especially St. Luke's, East Greenwich for hosting our convention workshop and Eucharist, and be it further Resolved, that this Convention expresses its appreciation to all the members of the Diocesan staff for their ministry.

The Bishop called for a vote and the resolution was adopted by a Zoom vote. The members of the Committee on Resolutions were thanked for their work in preparation for this Convention.

The Bishop announced that the 233rd Convention of the Episcopal Diocese of Rhode Island will be held on October 25-26, 2024 at a place to be determined later.

The Bishop thanked the people of St. Luke's, East Greenwich for hosting the workshop and Convention Eucharist yesterday. He expressed gratitude to the Bishop's staff who organized the material and made arrangements for the Convention. He thanked Dean McGowan, the staff of ECC who helped at St. Luke's, the Committee on Agenda and the team at Canticle Communications.

There being no further business, the Convention adjourned at 12:20 p.m. and the Bishop closed with a prayer.

As we gather for Diocesan Convention in 2023, we are in a time of change and transition. That transition is playing out locally in our congregations and regionally in our state. I want to share some thoughts about what that transition looks like and what it means for us as Episcopalians here in Rhode Island. Then I want to share some ideas of how we as Episcopalians should think about our ministry in that new context. And then finally, I want to share two specific responses that I think we should do. One that is a continuation of existing ministry and one that will be a way to empower broader ministry in the light of our new context.

Post-COVID, I believe that our attendance patterns have changed. People who went to worship weekly are now going every few weeks. People who went every few weeks are now going to worship monthly. People who were infrequent, well, now they're less frequent and I don't even want to get started about talking about the challenges it is if you have small children to get them back into the habit of going to church. This is changing the number of people who are in our congregations on a given Sunday, and that change in attendance pattern is making it look like our congregations are smaller and maybe even less vital because it causes the average Sunday attendance to decline. In some places that's happening. In some places not so much, but across the board there's a measurable change.

Does this mean that our congregations are collapsing? Well, maybe not so much. Look at the financial health. There are challenges certainly here and there across the diocese, but nothing like you'd expect if attendance was the only measure of the vitality of a church. Look at the ministry that we are providing to the community both locally and statewide. Look at Episcopal charities, look at the camp and conference center programs. Both are carrying on vital ministry and in some ways with greater participation and greater impact. If we were really witnessing the end of the Episcopal church, I don't think we'd be seeing any of that.

Look, be wary of the narrative that the Episcopal Church is somehow dying. There are a number of groups out there highly invested in our denomination failing, disagreeing with decisions we made about inclusion and who can be part of our local community. But all that said, this is a moment for us to take stock of where we are and who we are. Who is actually in our communities now? Our congregations, all congregations worldwide, boom and bust in lockstep with local birth rate. It's been true for centuries and it's true around the world. When the birth rate is increasing, congregational life increases. When the birth rate decreases, congregational life decreases. Not clear to me or really to anybody how this is connected, but it is certainly correlated.

Rhode Island is on track, speaking of birth rate. Rhode Island is on track to have the highest percentage of people over the age of 85 of any state in the nation. Our population is aging and it's not a surprise, therefore, that our congregations are also on the whole doing the same. We have less young people in our congregations and our Sunday schools are smaller. Not everywhere, but on average, Yes. What's causing that aging? Well, the lack of affordable housing, the lack of good public education. They're all part of the drivers of that, and it's different in different cities and towns across the state, but they're complicated, they're interconnected, and these are large challenges. Not something we can solve as a diocese or even as a collection of citizens. These are just the facts on the ground that we have to deal with. There are population shifts happening, there are manufacturing shifts happening and there are global changes happening post-pandemic and before that are all deeply connected and involved here.

What we can do is to be realistic about the setting in which we are doing ministry and we need to recognize that longing for the past will not bring it back. As the presiding bishop said to a group of us worshiping at Camp McDowell in Alabama this past spring, "Jesus will come again. The '50s will not."

So what does it mean to do ministry in a time such as this and in a context such as this? How do we create sustainable ministry that is suited to this moment? Well, big picture. Let me ask you this. If the Episcopal Church did die and if we were to cease our ministry and operations, what would be lost?

There'd still be Sunday services and other denominations, other congregations, though they're feeling the same pressures we are. The Gospel would still be true and the Bible would still inspire some whom God has called particularly into closer relationship with the work of divine purpose. The Holy Spirit would still be at work sanctifying creation and all that would continue because that is all of God.

What would be lost if we weren't part of that work? To me, the answer to that question has to do with the particular gift of our own Anglican heritage. The way the religious life of the communities and the nations that were evangelized by the Church of England and the Episcopal Church has been lived out in local context.

Look, is there a difference in your mind between a parish and a congregation? We tend to use the words interchangeably, particularly here in the Episcopal Church with maybe some people drawing a distinction between a parish or a mission, but there really is a difference to my mind and it's an important distinction because it defines the ministry setting in which we do our work. We were congregational for the first few 100 years of our existence here in the English colonies. We didn't have bishops, so we lived out our lives as congregations. We had the Bishop of London, but we didn't have local bishops, and it wasn't really until after the Revolutionary war when Samuel Seabury was consecrated that we had local bishops. In fact, Samuel Seabury is counted as our first diocesan bishop. We hired him part-time from Connecticut, I'm told.

But all that means that we didn't start off developing a diocesan structure because we didn't really have a diocese. We had regions and we lived in a place where there were many other different denominations, which is different than England. Because of all that, the way we Episcopalians talk about parish and the way Church of England clergy talk about parish is different today. Ask a Church of England priest how many members he or she has in the parish, and you usually get an answer in the tens of thousands. That's a lot of parishioners. But ask them what the average Sunday attendance is in the church and you'll get a different answer. Something like, "Oh, I don't know, 30 or 40."

Ask one of us, you'll usually hear that we have a few 100 parishioners of which maybe 50 or so are in church on any given Sunday. The difference is important because in the Church of England, the parish means everyone who lives within the bounds of the parish. In our province of the Anglican Communion in the Episcopal church, when we talk about the parish, we usually mean everyone who is a regular giver to the work of the congregation and who attends church at least four or five times a year. That's a big difference and it's an important philosophical distinction.

As you can see, it has to do with our history and the history of the establishment church in England. They understood their congregation as the people who worship in the building and the parish as the people who live in the neighborhood around the building. The people who worship are gathered and sent to care for their neighbors who are part of the parish whether they worship with them or not. That doesn't matter. What matters is that they live there, that they are their neighbors, and if there's a problem for the neighbors, then there's a problem for the congregation to take up.

This is not the common understanding of congregation here in the United States. Broadly speaking here in the States, we tend to think of the church as being the people inside the building. The elect called by God and destined for heaven. But that's the Reformed Church understanding. I'm drawing a broad distinction here, so forgive me if you're an ecclesiologist. There are a number of reformed traditions in the United States. The UCC, the Presbyterians, and really these days, the Baptist and even the Charismatic churches. Most evangelical churches would recognize that understanding of congregation and parish membership.

But we are different, or at least our DNA is different. We inherited a different model from the Church of England when the SPCK began to plant congregations here in Rhode Island, and I think it's a better model as you of course expect. Look, our model is that we serve the community in which we are

planted. We serve the people who worship in the building, not because they're customers. And we fall into that customer language trap. It's a trap sometimes. But we serve the people who worship in the building so that they are equipped and consecrated by virtue of their baptism to serve the parish in which we all live.

What does this mean? It means that our ministry needs to be taken outside of the church building and into the parish we serve. I've told you this in past years. I'm just getting this again and now I'm giving you kind of a theological framework for it. It's our tradition and I think it's important and unique and valuable. It's what we bring to the larger community, to the larger church and it's worth our taking time to explain to other people who I don't think understand it.

Archbishop Temple once said particularly of the Anglican tradition that the church is the only entity that solely exists for the benefit of the people outside of it. That particularly resonates if you hear it within the context of what I've been talking about. So how do we live this out? What are the specifics of this look like? Well, part of that is just up to you. It's up to you in your individual congregations in little Compton or in Tiverton or in Narragansett or in Wickford or in East Greenwich or in Providence or in Rumford or in Woonsocket or in Hope Valley. It's going to be different in all those places because the community is different in all those places. You know best what is needed.

But, that said, there are some things that we frankly can accomplish better working together than we can do individually. Look, if you have read the narrative budget that Ed Biddle and his team have put together, then you can see that the ECC subsidy is the largest or one of the largest parts of our common work that is funded by parish assessments. We are all contributing to that work and that speaks to our commitment to this shared work and reflects its impact on the people who attend. And I point out roughly 60% of the people who attend ECC programs are not Episcopalians. They're the people in our neighborhood. They're not the people in our buildings. That's what I'm talking about.

Megan Brower transitioned away from that ministry this spring and is now on the staff of St. Mary's in Portsmouth. She had an amazing impact at ECC and I am sure she'll have a similar impact working beside Jennifer Pedrick and the rest of the staff at St. Mary's. We are all, across the diocese, grateful for what she accomplished in helping return ECC to its present life and vigor.

I'm also grateful for Sarah Clark who took over the running of the program this summer, and for Marissa Rainey who came and runs the program itself. This past summer's success tells me that ECC is a sustainable life-changing program and ministry. It's sustainable. We can make transitions and we can do that because we have made significant investments over the past decades. I believe that ECC, because of all of that, will continue to have an impact across the state and around the wider church for many years to come. The wider church. Look, Bishop, Jeffrey Mello's election in Connecticut and the way he speaks of his ECC experience as being the lens through which he understands the gathered people of God speaks to the power of that ministry and the impact it's having beyond our own state.

We can do things together that many of us cannot do by ourselves. Sure, some places can have youth group programs and some places have vital Sunday school programs, but many places can't, and when we want to do formation for our young people or for our children, sending them to ECC for a week, well, that actually has a huge impact on their faith life.

Speaking of that kind of work that we can do together, I'm grateful to report that Savannah Ponder, a newly arrived priest in our diocese, is taking over the chaplaincy at Rhode Island College, and I'd like to thank Tanya Watt for her faithful work there over these past few years. I'm grateful that together we've been able to engage young adults on a number of our college and university campuses here in Rhode Island, not just in having identified chaplains on campus, but by having entire congregations recognize that it's an important part of their local ministry, their parish setting. I'm hoping that in coming years we'll be able to do more and to coordinate the various programs more effectively. Talked about that last

year, and we are not stepping away from this commitment. It's part of our specific response to the changing local context. It's our diocesan ministry within the parish of the state of Rhode Island.

I want to specifically then call for ways that we can find to support local congregations to do that kind of work within their local context. I have a sabbatical. It will begin in December and probably end in February. The particular focus of my sabbatical is to clear my schedule out as best I can so that I can do some deep thinking and some deeper work. I particularly want to be thinking about ways that we can shift administrative load off of local congregations. We're businesses. We have legal things that we have to do. We're churches. We have canonical responsibilities that we must fulfill. Those are given, but how we do them might be different. How we do our financial reporting, how we do our canonical responsibilities. Well, maybe can change slightly. Maybe there's a different model. Maybe we could find a way to provide bookkeeping services for congregations. Maybe there's a way we could do payroll services more broadly. Take that load off of people in the local congregations so that they can focus on the work of serving the parish setting in which they find themselves.

Clergy have been amazing and I'm so grateful for you. I am grateful because you have stepped up and filled in the gaps when they've had to be filled in, and I hear you talking about your frustration that you were equipped to proclaim the gospel and what you are doing is a lot of the bookkeeping that has to get done, but for which we just don't have a volunteer right now. Thank you for doing that. But also I want to try and to find ways to put you back in the mission field that we ordained you to serve, that we trained you to serve and that you want to serve.

I don't know what this will look like and I don't have something that I expect to be announcing in the next year or so, but I think we need to be thinking very seriously about this. The diocese to my mind is that place where we can do that kind of shared work so that in your local context you can respond to the local parish needs that you have.

In all of these things, I want to find ways to empower you in your local context, in your local congregation to serve the community in which you find yourselves. I want you to cultivate that community so that that community can cooperate to solve the larger problems we are facing. And if you convert a few people, that would not be such a terrible thing. But mostly I want us to live out the gift that is our Anglican tradition where we are called to serve the whole community, to serve on school boards, to serve in libraries, to volunteer in fire departments, to help out with the PTA, to be available at animal shelters, to pick up trash, to walk and hunger to do all the things that we can do to make the community better.

That's what the world would miss if the Episcopal Church stopped being the Episcopal Church, and I think it's valuable. I think we have a duty to perform that ministry to the community in which we are. It's part of our baptismal vows. Listen, every Sunday when we say them, or at least I say them pretty much every Sunday. To what you are promising, it's all part of our Anglican vision. Thank you for what you have done. Thank you for the way that we are continuing the ministry that is ours in this place. May God bless you and equip you to serve the communities in which you live.

Amen.

NECROLOGY 2022-2023

The Rt. Rev. David B. Joslin The Rev. James Patrick Mauney

Brian Carpenter Bill Prifty

George Hirsch Pam Kelly
Elizabeth Thresher Candace Guberman

Elizabeth Phillips Paul DelCioppio

William Higginson, Jr. Gail Peet

Arthur H. Post, Jr. Geniveve Jordan

Jane F. Rhein Ana Prior

Marge Frank Dorothy Lane

The Rev. Connie Robinson Kathleen Updegrove

Ralph Lundgren Martin S Hellewell

Timothy Hervieux (her-view) David H Gagnon

William Horley Steven H. Garnett

The Rev. Everett Greene Marilyn Brockaway

Elinor Berry Barbara Read

Virginia Stuart Elijah O. Mather

Gordon Martin Robert D. Dunley

Arthur Butler Thomas Joseph Pierce

Cynthia 'Jo' Burke Richard Harry Hurst

Robin Porter Grace Moran

Carolyn Howell Doris Landry

Francis Gary Monahan Peggy Kleven

Anne B. O'Brian Larry Kleven

The Rev. Ann Coburn Lillian Pixton

Judy P. Swan Nancy E. Hudson

Sally Atwater Havens William Wood

Edwin Fielder The Rev. Livingston Merchant

Ralph Pratt Dorothy Carstensen

Julia Janes John Nickerson

Sally Knowles Brian O' Malley

Dottie Beal Roger King, Jr.

Evelyn Hassell James Oliveira

Lois Hunter

Episcopal Institutions

EDWARDS HOMES (Benefit St., Providence)	274-4505
EPISCOPAL CONFERENCE CENTER.	
872 Reservoir Rd., Pascoag RI 02859	
The Rev. Meaghan Brower, Director	
ST. ANDREW'S SCHOOL	246-1230
63 Federal Rd., Barrington RI 02806 Headmaster: David Tinagero dtinger	ro@standrews-ri.org
ST. ELIZABETH COMMUNITY	
One Saint Elizabeth Way, East Greenwich, RI 02818	
ST. ELIZABETH HOME, East Greenwich RI ST. ELIZABETH MANOR, Bristol	
ST. ELIZABETH COURT, Providence RI ST. ELIZABETH PLACE, Providence,	RI
ST. GEORGE'S SCHOOL	847-7565
372 Purgatory Rd., Newport;	
Mail to: P.O. Box 1910, Newport RI 02840	(Fax) 848-0420
Head of School: Alixe Callen, Chaplain: The Rev. Jacquelyn Kirby	
ST. MARY'S HOME FOR CHILDREN /	
THE SHEPHERD PROGRAM	353-3900 ext 420
Fruit Hill Ave., North Providence RI 02911	(Fax) 354-7986
Executive Director: Carlene Casciano-McCann cmccann@smhfc.org	
SEAMEN'S CHURCH INSTITUTE	847-4260
18 Market Sq., Newport RI 02840	(Fax) 847-4284

Bishop's Official Acts November 2022 – October 2023

Visitations: 18

Confirmation: 52 Reception: 25 Reaffirmation: 10

Aspirants: 2

Postulants: 3

Candidates: 2

Received Holy Orders: 0

Letters Dimissory In: 3

Letters Dimissory Out: 1

Clergy Deaths: 2

Consents: 12

Elections: 0

Diocesan Council Minutes November 16, 2022 6:00 pm via Zoom

Present: The Rt. Rev. W. Nicholas Knisely, Vicki Escalera, Margaret Clifton, Cheryl Abney, The Rev. Jack Lynch, The Rev. Beth Sherman, Bob Fye, Jim Segovis, The Rev. Tanya Watt, Olive Swinski, The Rev. Peter Tierney, Phyllis Spaziano, Alison Huff

Absent: The Rev. Christa Moore-Levesque, The Rev. Ed Beaudreau, The Rev. Al Marcetti, The Rev. Dcn. Ricky Brightman

Staff: Ed Biddle, The Rev. Canon Dr. Dena Cleaver-Bartholomew, Kristin Knudson-Groh

Opening Devotion Bishop Knisely

Introductions

Approval of Agenda

Consent Agenda

Minutes from October 2022 meeting - Approved.

Staff Reports

- Canon to the Ordinary written report submitted.
- Chief Financial Officer written report submitted.
 - Endowment review Petition to release funds from Widows and Orphans fund is proceeding.
 - o Hallworth House Respite Program delayed may not begin until January.

Finance Committee Report

- Treasurer written report submitted.
 - Apportionment letters have been sent out.
 - Working on instructions for completing Parochial Reports.

Follow up – Racial Reconciliation Discussion - Olive Swinski and Phyllis Spaziano Council (and other) minutes should be made accessible online as an accountability measure; policy decisions in Council be viewed as opportunities for self-reflection and fairness. The Bishop suggested that Council go through anti-racism training. There may be opportunities for ecumenical partnerships.

Action items

• Vote on dissolution of Center for Reconciliation 501c(3):

RESOLVED that the Diocesan Council approve the Resolution passed by the Board of Directors of the CFR in a Special Meeting on 6/8/21 (see attached). Passed unanimously.

• Grant Request from Episcopal Peace Fellowship of RI, \$12,000 for Al Alhi Hospital, Jerusalem. Refer to Executive Committee.

Bishop's Time

Structural needs, to be elected at next meeting: Vice-Chair; Executive Committee members: two clergy, one lay; Liaison to CDC. Volunteers, please contact the Bishop or Kristin. Beth Sherman liaison to ECC, Peter Tierney liaison to Charities, Phyllis Spaziano liaison to CFR.

Spencer Reece has been announced as Vicar at St Paul's Wickford.

Thank you for the kind wishes on 10th Anniversary.

Motion to adjourn: Moved by Bob, seconded by Cheryl, at 7:10 pm

Next Meeting: December 21, 6pm on Zoom.

Diocesan Council Minutes December 14, 2022 6:00 pm via Zoom

Present: Margaret Clifton, The Rev. Jack Lynch, The Rt. Rev. Nicholas Knisely, The Rev. Ed Beaudreau, The Rev. Peter Tierney, Cheryl Abney, Vicki Escalera, Olive Swinski, The Rev. Christa Moore-Levesque, Robert Fye, The Rev. Dcn. Dorothy Brightman, The Rev. Elizabeth Sherman, Alison Huff, The Rev. Tanya Watt

Staff: Kristin Knudson-Groh, Ed Biddle, The Rev. Canon Dena Cleaver-Bartholomew

Absent: Phyllis Spaziano

Guests: Chris Schillaci, Canon Betsy Fornal, Emily Skeehan, Dwayne Keys

Opening Devotion - The Rt. Rev. Nicholas Knisely

Approval of Agenda - Bob, Vicki

Consent Agenda - Approved

- Approval of Minutes from November 2022 meeting.
- Approval of Housing allowances for Diocesan clergy staff

Creation Care Presentation - Chris Shillaci and Emily Skeehan

Recap of 2022 activities – grants awarded, conference, worship activities. Plans for 2023 – Relief and Resilience Pilot Project. Assess hazards and needs, assets and potential to provide assistance, with goal to coordinate opportunities.

Episcopal Charities - Canon Betsy Fornal

Year-end report. Approval of Charities grants/Charities NOW grants. Report submitted in writing. In its 70th year.

Moved that Diocesan Council approve the recommendation of the Episcopal Charities Advisory Board for 2022 grants listed to be awarded in priority order based on the availability of funds. This will include the distribution of funds from the Annual fund, the Charities NOW fund, and interest from the Episcopal Charities Fund in the Diocesan Investment Trust. **Approved.**

Moved that Diocesan Council approve the recommendation of the Episcopal Charities Advisory Board for 2022 Grant distribution utilizing interest from the Susan Hudson Memorial Fund to the following:

- Rhode Island Free Clinic \$10,000
- Clinica Esperanza/Hope Clinic \$10,000
- Interfaith Counseling Center \$10,000

Approved.

Motion to approve \$1000 Charities NOW grant to St Thomas', Greenville for a coat drive. **Approved.**

Staff Reports

- Canon to the Ordinary written report submitted.
- Chief Financial Officer written report submitted.

Finance Committee Report

• Treasurer - written report submitted.

Action items

- Approval of ECC Donor Agreements. Motion to accept, Peter, seconded by Ricky. **Approved.**
- Election of Executive Committee: Deacon Ricky, Margaret Clifton, Bob Fye, Jim Segovis. Cheryl Abney, Vice President. Jack moved to close nominations, seconded Alison. **Approved.** Jack moved to cast single ballot for slate, seconded by Olive. **Approved.** One clergy slot remains to be filled.

Bishop's Time

The Bishop expressed thanks to staff and to clergy who have helped supply over the last year.

Motion to adjourn: moved by Ricky.

Next Meeting: January 25, 2023

Diocesan Council Minutes January 25, 2023 6:00 pm via Zoom

Opening Devotion - Cheryl Abney

Present: The Rt. Rev. Nicholas Knisely, Cheryl Abney, Olive Swinski, Vicki Escalera, The Rev. Ed Beaudreau, The Rev. Peter Tierney, The Rev. Jack Lynch, The Rev. Christa Moore-Levesque, Jim Segovis, The Rev. Beth Sherman, The Rev. Tanya Watt, Phyllis Spaziano, The Rev. Dorothy Brightman, Robert Fye, Alison Huff

Staff: The Rev. Canon Dena Cleaver-Bartholomew, Ed Biddle, Kristin Knudson-Groh

Absent: Margaret Clifton

Approval of Agenda - Approved Consent Agenda - Approved

- Approval of Minutes from December 2022 meeting.
- Approval of Grant Guideline Task Force members: Rev. Peter Tierney (chair), Rev. Johanna Marcure, Rev. Julie Hanavan, Rev. Tim Watt, Vicki Escalera, Rev. Patrick Greene, Andrew Faulkner.

Staff Reports

- Canon to the Ordinary written report submitted.
- Chief Financial Officer written report submitted.

Finance Committee Report

• Treasurer - written report submitted.

Center for Reconciliation Report – Phyllis Spaziano. Advisory Board met on Jan 18. Due in part to difficulty finding meeting times, Karen Knisely suggested that the Board utilize WhatsApp to communicate with each other in real time and keep conversations going between infrequent meetings.

Executive Session as moved by Jim, seconded Bob. Approved. Discussion of Diocesan Staffing Updates

Presented by Rev. Canon Dena Cleaver-Bartholomew, Ed Biddle. Bishop Knisely left the meeting.

Peter Tierney moved that staff members leave the meeting to allow for discussion. Motion seconded by Jack, approved with one abstention and one vote against.

Meeting Resumed. The recommendation of Council is that the position of Database Manager be opened to search. Also recommended that policies be put in place around potential conflicts of interest and other issues regarding hiring of family members.

Action items

 Approval of DRF Grant to St Elizabeth's for Rev. Beaudreau. From CoF minutes:

Motion made and seconded to approve a grant of \$8670 for 2023, as part of a four-year step-down grant; the specific grant amount will be the difference between 1/3 and 1/2 compensation (ensuring that adjustments are made each year to comply with diocesan compensation requirements), split evenly between DRF and CDC funds. 2024 will be 75% of the difference; 2025 will be 50% of the difference; 2026 will be 25% of the difference. Motion passed. Approved.

There was a concern raised about awarding a multi-year grant, preferring to grant one year at a time.

• Scheduling of Opening Devotions leaders. Willing participants will email Kristin with scheduling specifics.

Bishop's Time – Anti-racism training – mandated by General Convention. The CFR has been working in various ways to find appropriate training. A program has been chosen; Council can act as a focus group to evaluate before rolling it out for other committees and eventually for the wider Diocese.

Safe Zone training may be coming up as an issue.

The subgroup to work on the Clergy shortage issue should meet soon.

Motion to adjourn: Bob, seconded by Christa. Meeting adjourned at 7:43pm

Next Meeting: Thursday, February 23, 2023

Diocesan Council Minutes February 23, 2023 6:00 pm via Zoom

Present: The Rt. Rev. W. Nicholas Knisely, Margaret Clifton, Vicki Escalera, Jim Segovis, Cheryl Abney, Rev. Ed Beaudreau, Rev. Christa Moore-Levesque, Rev. Beth Sherman, Allison Huff, Phyllis Spaziano, Rev. Peter Tierney, Rev. Ricky Brightman, Bob Fye, Rev. Tanya Watt, Olive Swinski Staff: Ed Biddle, Kristin Knudson-Groh, Rev. MaryAnn Mello Absent: Rev. Jack Lynch, Rev. Canon Dean Cleaver-Bartholomew

Opening Devotion - Vicki Escalera

Approval of Agenda - Approved Consent Agenda

- Approval of Minutes from January 2023 meeting.
- Clarifying grants for Beaudreau funding:
 Confirmation of the approval of a Congregational Development
 Commission Grant to St. Elizabeth's Episcopal Church, Hope
 Valley, as discussed at the January 2023 Diocesan Council meeting:
 Confirming the approval of a grant of \$8670 from Congregational
 Development Commission funds for 2023, in addition to the same
 amount from the Diocesan Resource Fund, to evenly share support
 a four-year step-down grant; the specific grant amount will be the
 difference between 1/3 and 1/2 compensation (ensuring that
 adjustments are made each year to comply with diocesan
 compensation requirements). The 2024 grant will provide up to
 75% of the difference; 2025 will provide up to 50% of the
 difference; 2026 will provide up to 25% of the difference.

Staff Reports

Chief Financial Officer – written report submitted.
 Updates: Thrivent CD taken out. St George's School has contracted elsewhere for solar energy.

Finance Committee Report

- Treasurer written report submitted.
- St Peter and Andrew \$52k for Food pantry. \$20k available from DRF, referring to CDC for difference. Need for quick action. Rev. Tierney moved to approve recommendation to award \$20k from DRF, to commit to finding the remaining funding, preferably in grants, and to charge the COF with creating a plan. Seconded Vicki Escalera. Approved

Action items

- Episcopal Charities Approval policy change. Board has asked for permission to award grants up to \$25k without Council approval. Rev. Tierney moved to approve the request, Jim Segovis seconded. Approved.
- SafeChurch refresher course requirements. Presented by Rev. MaryAnn Mello. Certificate renewal is required every 3 years; current diocesan policy involves re-taking 10 Universal courses, a new policy would reduce course load to 5 key courses. Motion from Jim Segovis: After taking in-person training or 10 online courses, renewal will require only 5 key courses. Seconded by Vicki Escalera. Approved.

Lay Eucharistic Minister requirements. Current diocesan policy requires full 10 course training. Further discussion of this policy is required before any changes are made.

- RiteSong funding options. All parishes had been covered under the Diocesan license, this group rate has been discontinued by RiteSong. (23 parishes have been taking advantage of this plan) Rev. Tierney moved, Jim Segovis seconded – Diocese will reimburse license costs out of the Sacred Music fund. Approved. There is a need for education around music licensing – reprinting and streaming.
- Dates for Anti-racism training May 13 and June 17. SafeZone training may take place in the Fall. Details to come.

Bishop's Time – Update on Diocese of Ezo. Database Mngr hiring has been deferred due to other changes forthcoming.

Motion to adjourn: Jim Segovis. Seconded by Rev. Sherman. Approved.

Next Meeting: Wednesday, March 22, 2023

Attachments: Episcopal Charities/Charities NOW

January Minutes request

CFO Report Diocese of Ezo Report

St Peter and St Andrew Grant

Request

Treasurer's Report
Financial Report

Safe Church information and Chart

RiteSong information

Charities NOW grant list

Diocesan Council Minutes March 22, 2023 6:00 pm via Zoom

Present: The Rt. Rev. Nicholas Knisely, Rev. Dcn. Dorothy Brightman, The Rev. Ed Beaudreau, The Rev. Jack Lynch, Bob Fye, The Rev. Christa Moore-Levesque, The Rev. Beth Sherman, Vicki Escalera, Margaret Clifton, Phyllis Spaziano, Jim Segovis, Cheryl Abney, The Rev. Tanya Watt

Staff attending: The Rev. Canon Dena Cleaver-Bartholomew, Ed Biddle, Kristin Knudson-Groh

Absent: Olive Swinski, The Rev. Peter Tierney, Alison Huff

Opening Devotion - Bob Fye

Approval of Agenda - Consent agenda dismissed to address questions from Vicki

- Approval of Minutes from February 2023 meeting. **Approved with minor grammatical correction.**
- General Convention Resolutions
 - o Black History Month resolution concerning teaching of black history. CFR will discuss.
 - o Jubliee Ministry funding is available.

Staff Reports

- Canon to the Ordinary written report submitted.
 - Safe church training next in-person session expected to be in Fall. There may be some pressure to do the training earlier.
- Chief Financial Officer written report submitted.
 - Available to discuss bank concerns. Feels confident that the local banks are taking appropriate steps in the current financial climate.

Finance Committee Report

- Treasurer written report submitted. Minor correction to report total assets dropped 2% from Dec - Feb. Vicki thanked everyone involved in the CDC Learn and Lead; very successful event.
- Christa moved and Bob seconded to authorize the CFO, in consultation with the treasurer, to invest excess cash in bank overnight sweep, CDs, or treasuries. **Motion passed.**

Action items 35

- Revisit guidelines for CDC clarification regarding St Peter and Andrew funding request. CDC agrees that the project is valuable but has concerns about precedent: this is a building project rather than a program; they have recently given significant amounts to the parish for other things. How do other dioceses approach this issue? Canon Dena and Ed will reach out to their contacts. Vicki recommended a deadline for grants so that all projects may be considered together.
- RI Foundation and other leadership training opportunities.
- Water Project Proposal from West Buganda. Report attached. Part of our global mission work.

Bishop's Time – ECC leadership changes. Canon Meaghan Brower is stepping down as Executive Director, effective in April. For this summer Sara Clarke will be COO, Marisa Rainey will be Camp and Program Director. It is unlikely that ECC will be run by a full-time clergy person in the near future; the ECC Board is concerned about how to address the need for Chaplains and clergy presence.

Motion to adjourn: Moved by Bob, seconded by Jim. Approved

Next Meeting: Wednesday, April 26, 2023

Attachments:
February Minutes
Resolution MBMW 001
Resolution MW 004
Canon's Report
CFO Report
Treasurer's Report
Financial Report
RI Foundation Spring Non-profit opportunities
Water Project Proposal from West Buganda
Council on Finance items

Diocesan Council Minutes June 28, 2023 6:00 pm via Zoom

Attending: The Rt. Rev. W. Nicholas Knisely, Margaret Clifton, the Rev. Jack Lynch, Cheryl Abney, Olive Swinski, the Rev. Peter Tierney, Alison Huff, Phyllis Spaziano, Vicki Escalera, Robert Fye, the Rev. Beth Sherman, the Rev. Tanya Watt

Staff: The Rev. Canon Dena Cleaver-Bartholomew, Ed Biddle, Kristin Knudson

Absent: The Rev. Christa Moore-Levesque, the Rev. Ed Beaudreau, Jim Segovis, the Rev. Dcn. Ricky Brightman,

Opening Devotion - Phyllis Spaziano

Approval of Agenda -

Consent Agenda

Review and Approval of May Minutes. Phyllis moved to remove this item from the Consent Agenda. Removal approved.

Phyllis moved to approve Diocesan Council May minutes. Jack seconded. Approved.

Staff Reports

- Canon to the Ordinary written report submitted. There was some discussion regarding transitions and candidates for ordination.
- Chief Financial Officer written report submitted.

Finance Committee Report

• Treasurer - written report submitted. Olive moved to accept the Financial reports, Bob seconded. **Approved.**

Action items

- <u>Episcopal Charities Grant</u> from Susan Hudson Fund to St James,
 Woonsocket \$10,000. Motion to approve made by Phyllis, seconded by Margaret. **Approved**, with Peter Tierney abstaining.
- Approval of appointment of Paul Bolles-Beavan to serve on CDC; he is assuming the remainder of a 3-year term that expires in Nov. 2025.
 Motion to approve appointment made by Jack, seconded by Tanya.
 Approved, with the Bishop abstaining.
- <u>Anti-Racism Training Debrief</u> and next steps. There were suggestions for improvement of the materials and presentation. The group conversations aspect of the training were particularly valued, facilitation is desirable.

The Canonical requirement is for "leadership" to be trained. The Bishop will require clergy and Diocesan staff to be trained and suggests that Standing Committee, Commission on Finance, and Commission on Ministry should be trained as well. Council agrees.

Other trainings may be more helpful in a congregational setting. Merciful Conversations was suggested.

https://councilofchurchesri.org/2021/08/30/merciful-conversations-on-race/. The Episcopal Church has suggestions and guidance https://councilofchurchesri.org/2021/08/30/merciful-conversations-on-race/. The Episcopal Church has suggestions and guidance https://www.episcopalchurch.org/ministries/racial-reconciliation/anti-racism-dismantling-racism-training/

• <u>Safe Zone Training</u> Safe Zone training was mandated by General Convention. A facilitator from URI will be engaged, perhaps for a session during the summer, or at the October meeting.

Bishop's Time

Council of Churches. The Bishop would like to gather a group to discuss renewing dialog with the Council as a way to start to be in relationship with congregations of color.

Motion to Adjourn, made by Olive, seconded by Vicki. Meeting adjourned at 7:30 pm

Next Meeting: July 26, 2023

Attachments:

Minutes, May Diocesan Council Meeting
Canon's Report, June
CoF Minutes, April
CoF Minutes, May
Treasurer's Report, June
Financial Report, June
CFO Report, June
Invoice to St James, Woonsocket
Safe Space Training Information
Safe Space Resolution and materials

Upcoming Events

Pre-Convention Meetings/Budget information sessions: September 19 and 21

Diocesan Council Minutes September 27, 2023 6:00 pm via Zoom

Present: The Rt. Rev. W. Nicholas Knisely, The Rev. Ed Beaudreau, Margaret Clifton, Jim Segovis, The Rev. Christa Moore-Levesque, Bob Fye, Vicki Escalera, Alison Huff, Cheryl Abney, The Rev. Beth Sherman, The Rev. Peter Tierney, The Rev. Tanya Watt, The Rev. Ricky Brightman

Staff: The Rev. Canon Dena Cleaver-Bartholomew, Ed Biddle, Kristin Knudson, The Rev. Mary Ann Mello

Guest: Susan Ursillo

Absent: Olive Swinski, Phyllis Spaziano

Opening Devotion - The Rev. Tanya Watt

Approval of Agenda -

Consent Agenda - Accepted

Review Diocesan Council June minutes

DRF Grants:

- St. David's Cranston: sewer and stained-glass projects.
 Recommend allocation of \$11,340 from DRF to St. David's for sewer project.
- St. Mark's Warwick: roof repair project. Recommend allocation of \$20,000 DRF grant to St. Mark's Warwick.
- Christ Church Lonsdale: chair lift project. Recommend allocation of \$18,500 DRF grant to Christ Church in Lonsdale.

Presentations:

- Convention Planning Update The Rev. Mary Ann Mello.
- Compensation and Benefits. Susan Ursillo, chair of Comp and Benefits Committee. Motion to accept forwarded by Standing Committee, Accepted.

Staff Reports

- Canon to the Ordinary written report submitted.
- Chief Financial Officer written report submitted.

Finance Committee Report

Treasurer - written report submitted.

Action items

- Budget 2024 review Presented by Ed. This year the Budget will be presented to Convention in narrative form. It is hoped that this format will help everyone to better understand the spending priorities. The narrative and supporting details are attached. Bob moved to accept the budget as presented and forward to Convention, Peter seconded. Approved.
- St John's, Newport apportionment.

 Recommendation from COF: That St John's, Newport's apportionment for 2023 be reduced to \$60k, with the expectation that they will bring their payments up to date by the end of 2023. Diocesan Canon 14.5: "The Apportionment for any parish or organized mission may be adjusted for any fiscal year upon the recommendation of the Commission on Finance and the approval of not less than two-thirds of the voting membership of Diocesan Council." Approved.

Council on Finance recognizes that apportionment calculation should be examined.

Bishop's Time: Sabbatical is planned for December 2023 – February 2024. The Bishop is currently planning to check in with the office regularly.

Motion to adjourn: Jim moved to adjourn, Ricky seconded. Approved 7:00 pm

Next Meeting: Wednesday, October 25, 2023 Safe Zone training. In person at Diocesan House at 6 pm.

Attachments:

Minutes, June Diocesan Council Meeting Canon's Report, September CFO Report, September Treasurer's Report, September CoF Minutes, September Financial Report, September 2024 Budget Narrative Comp and Benefits Information

Next Meeting: Wednesday, October 25, 2023

Attachments:

Minutes, June Diocesan Council Meeting Canon's Report, September CFO Report, September Treasurer's Report, September CoF Minutes, September Financial Report, September 2024 Budget Narrative

Upcoming Events:

Resolutions Information Session, Oct. 3, 7 pm Diocesan Convention, Oct 27 and 28 Clergy Anti-racism Training, Nov 2 or 4

October 25, 2023 6:00 pm on Zoom

Present: The Rt. Rev. W. Nicholas Knisely, Rev. Ed Beaudreau, Alison Huff, Cheryl Abney, Rev. Beth Sherman, Rev. Jack Lynch, Margaret Clifton, Vicki Escalera, Robert Fye, Olive Swinski, Rev. Ricky Brightman, Rev. Tanya Watt

Absent: Jim Segovis, Rev. Peter Tierney, Phyllis Spaziano

Staff: Kristin Knudson, Ed Biddle, The Rev. Canon Dena Cleaver-Bartholomew

Opening Devotion - The Bishop offered a prayer for the Rt. Rev. David Joslin

Approval of Agenda -

Consent Agenda - Approved

- o Review Diocesan Council September minutes.
- o DRF Grants:
 - Holy Spirit, Charlestown. \$4,100 first phase of funding for tree removal and chimney repair.
 - Holy Trinity, Tiverton. \$20,000 for furnace replacement and oil tank removal.
- o CDC Grant:
 - St Luke's, Pawtucket. \$9,500 for a new dishwasher and new chairs.
- O Resolution for Vanguard Authorization: Be it resolved that Victoria Escalera, Diocesan Treasurer, Edward Biddle, Chief Financial Officer, and Joan DeCelles, Finance Director, are duly authorized to sign on behalf of the Diocese of Rhode Island and Diocesan Investment Trust (DIT) to establish and maintain accounts to support operations of the DIT.

Bishop's Time

Appointments:

Committee on Canons-appointed for a 3-year term

The Rev. Hartwell Hylton

Ms. Carolyn Swiggart

Committee on Elections

Phyllis Spaziano

Election:

Commission on Finance-elected for a 3-year term

Ms. Elaine Burress

Bob Fye moved to affirm the appointments and election, seconded by **Approved**, with the bishop abstaining.

Approval of the Audit report as presented, moved by Vicki, seconded by Tanya. **Approved.**

Adjourned: 6:08 pm

Financial Report

Attachments:

Minutes, September Diocesan Council Meeting
St Luke's Grant Request
Holy Spirit Grant Request
Holy Trinity Grant Request
Canon's Report
CFO Report
Treasurer's Report
CoF Minutes

Report to 2023 Diocesan Convention: Diocese of Rhode Island Standing Committee Minutes

November 14, 2022

Standing Committee reviewed contract with Bonham's Church Services and documents pertaining to sale of a stained-glass window at St. Luke's in East Greenwich and requested two additional items needed for Standing Committee approval. Standing Committee encouraged St. Luke's to continue with their process.

The Rev. Susan Wrathall was elected to a one-year term as President of the Standing Committee. The Rev. Canon Liz Habecker was elected to a one-year term as secretary.

December 20, 2022

Standing Committee affirmed the bishop's appointment of Orville Forbes to complete David Olsen's term (one year remaining) on the Standing Committee

Approved St. Luke's Episcopal Church, East Greenwich, RI's Tiffany window project

Approved Trinity Church, Newport's revised by-laws pending two revisions

Bishop Election Consents: Columbia: The Rev. Pastor Elias Garcia Gárdenas; Diocese of Ohio: The Rev. Anne Jolly; Diocese of New York: The Rev. Matthew Foster Heyd.

Approval of the transfer of The Very Rev. Christopher Pappas to The Anglican Church of Canada.

January 17, 2023

Bishop Election Consent: Olympia: - Bishop Melissa Skelton as Bishop Provisional

February 28, 2023

Bishop Election Consents: New Jersey: The Rev. Sally French; Central Florida: The Rev. Justin S. Holcomb

March 21, 2023

Bishop Election Consent: David Reed as Bishop Coadjutor in West Texas

April 18, 2023

Standing Committee approved Andrea Hutnak to be ordained a Vocational Deacon

Bishop Election Consents: The Rev. Ann Ritonia elected to be the Bishop Suffragan for the Armed Forces and Federal Ministries; The Rev. Carrie Schofield-Broadbent elected Bishop Coadjutor in the Diocese of Maryland

May 16, 2023

After much discussion, prayer and discernment over several months, Bishop Consent: Diocese of Florida, The Rev. Charlie Holt. The vote: 6 "yes" and 2 "no"

The SC agreed on the document presented outlining the process for approving the election of a bishop.

The congregation by-law revision process material will be sent out to every congregation along with a cover letter from President Wrathall.

June 20, 2023

A Candidacy Interview with Virginia Buckles was held, following which a motion for her acceptance for candidacy was approved.

July 18, 2023

Approved "Role of the Standing Committee and the process of approving the election of a bishop" in order to regularize the work of the Standing Committee.

Approved the ordination of Virginia Buckles to the Transitional Diaconate.

No meeting in August 2023

REPORT FROM THE COMMISSION ON MINISTRY

2022 - 2023

The Commission on Ministry serves in an advisory capacity to the Bishop regarding those preparing for ministry both lay and ordained. In accordance with Title III, Canon 2.2 of the Canons of the Episcopal Church, the Commissions on Ministry (COM) is governed by the following principle: The Commission shall advise and assist the Bishop in the implementation of Title III of these Canons, in the determination of present and future opportunities and needs for the ministry of all baptized persons, and in the design and oversight of the ongoing process for recruitment, discernment, formation for ministry, and assessment of readiness therefor.

The 2022-23 Commission on Ministry is composed of the Rev. Linda Griggs, the Rev. Jonathan Huyck, the Rev. Maryalice Sullivan, the Rev. Craig Swan, the Rev. Joan Testin, Ms. Murry Edwards, Canon Betsy Fornal, Dr. Patricia Morokoff, Mr. Donald Peach, and Mr. Ken Stomberg, who serve staggered three-year terms. The Rev. Canon Dena Cleaver-Bartholomew serves as staff for the COM.

In between Convention 2022 and Convention 2023, the Commission recommended to the Bishop the following actions:

- forward to the Standing Committee the COM's recommendation that Andrea Hutnak be ordained to the diaconate;
- forward to the Standing Committee the COM's recommendations that Virginia Buckles be made a candidate and subsequently that she be ordained to the transitional diaconate;
- grant postulancy to Thomas Hobin as he continues to discern his call to the diaconate
- forward to the Standing Committee the COM's recommendation that that Drake Douglas be made a candidate;
- grant postulancy to Ronald Bailey as he continues to discern his call to the diaconate;
- grant postulancy to Thomas May as he continues to discern his call to the diaconate.

Currently, the following people are postulants for Holy Orders:
For the Priesthood:
Drake Douglas - recommended to the Bishop and Standing Committee for candidacy 9/30/23
Jae Rice
For the Diaconate:
Ronald Bailey

Thomas Hobin

Thomas May

Part of the work of the Commission is to assist the Bishop by encouraging those who seek to discern God's call to them and by helping to identify appropriate programs for formation. The Diocese utilizes on-line programs of study through Bexley-Seabury Seminary to assist people in discerning their call and another which will prepare people to be licensed Lay Preachers.

The Bishop licensed as Pastoral Leaders Eduardo Espinal and Jose Rosario of La Iglesia de la Ascension in Cranston. A Pastoral Leader is a lay person authorized to exercise pastoral or administrative responsibility in a congregation under special circumstances, as defined by the Bishop.

Respectfully submitted,

Elizabeth Fornal

Canon Elizabeth Fornal Chair, Commission on Ministry

Creation Care Ministry Report for 2023 Convention of the Episcopal Diocese of Rhode Island

In 2023, the Creation Care Ministry team continues its work to fulfill the charge from the 2018 EDRI Convention. The Convention charged the Diocese with establishing a task force to address issues of climate change, pollution, environmental justice, water resources and stewardship of church-owned properties. The Creation Care Ministry team received funding from the diocese of \$15,000 in 2023 to undertake these tasks. The work will continue in 2024.

On September 23, 2023, the Creation Care team mounted the second diocesan Conference for Creation Care, hosted by All Saints' Memorial Church, Providence. Forty members of the diocese, including the Rt. Rev. Nicholas Knisely, attended. The theme was "Love in Action: Environmental Justice." The Rev. Karyn Bigelow of the Washington, D.C.-based organization Creation Justice Ministries gave a keynote talk describing the basic social, theological and pastoral dimensions of Environmental Justice

Following her address Conference attendees heard from a panel of three local and regional voices. Jenny Mercado represented Nueva Voces, a program of the Olneyville-based Woonasquatucket River Watershed Council. Silvermoon Larose, Assistant Director of the Tomaquag Museum, described her perspective on environmental justice and indigenous rights. The Rev. Dr. Matthew Moore spoke of his work as a leader of the Creation Care Community of the Episcopal Diocese of Long Island. Emily Skeehan, Project Manager of the Aquidneck Episcopal Parish Resilience Pilot Project (APREP), introduced that effort to attendees.

In June, 2023, the Diocese received a grant of \$18.000 to support a Creation Care project on Aquidneck Island. Entitled the Aquidneck Island Parish Resilience Pilot Project (APREP), the effort involves working with six parishes on the Island to encourage understanding of the vulnerabilities of parish facilities in the face of extreme weather events, the ways in which parishes might support surrounding communities when such events occur, and promoting awareness of issues of Environmental Justice. CC Ministry team member Emily Skeehan, a marine scientist manages the project, which will be completed as of July 1, 2024. The results will be shared locally and nationally.

The CC Ministry continues to offer occasional outdoor liturgies called Wild Worship. The term describes outdoor experiences of environmental education combined with scripture, prayer, song and spiritual reflection.

The ministry team includes two co-chairs, the Rev. Norman MacLeod and Christopher Schillaci. Other members are Emily Skeehan, the Rev. Tanya Watt, Nora Hall, the Rev. Virginia Army and Kaley Casenheiser.

Respectfully submitted by

The Rev. Norman MacLeod, Co-Chair

CDC Report 2023

Each year the Congregational Development Committee is charged with serving the churches in the Diocese of Rhode Island and supporting them in the process of creating and implementing new ministries. The two main ways we do that is through different workshops and through funding.

As of the end of August this year the CDC has given nearly \$48,000 to our congregations. Through these programs we were able to fund a variety of new ministries around the Diocese with some highlights being:

- St. Thomas, Alton & St. Ann's by the Sea, Block Island were able to purchase digital hymnals to provide music at services in the absence of a live musician.
- St. Matthew's Jamestown was able to transform their unused choir loft into a "pray-ground" space for young children and their families.
- All Saints' Memorial hosted Dr. Arthur Jones for a three part program, The Wisdom of the African American Spirituals tradition in October.

This March we were able to bring back our Diocesan Learn and Lead day welcoming Emily Keniston the Director of Faith Formation from the Diocese of Maine as our keynote speaker. In lieu of a fall program the CDC supported the Diocesan Communications workshop in October and are planning an early winter event in 2024 with Alissa Newton the author of *Vital Christian Community: 12 Characteristics of Healthy Congregations*.

Thank you to the members of and staff liaisons to the CDC who make it possible to administer these grants and put on these programs. If you have any questions about the CDC and how we can help support your congregation's ministries, please do not hesitate to reach out to one of our members.

The Rev. Patrick Green, Chair

EPISCOPAL CHARITIES REPORT TO CONVENTION

In 1912, Episcopal Charities began its mission to help those in need. As part of the outreach arm of the diocese, our goal then continues now – to share the love of Christ with all our neighbors by providing funds to meet the unmet needs of those in our community. Since its beginning, Episcopal Charities has raised millions of dollars to support ministries of our diocese and churches as well as nonprofit agencies that partner with our churches to meet critical needs in Rhode Island.

In 2022 donations to Episcopal Charities helped Rhode Islanders in need in so many ways through our focus on providing basic human needs **- food, shelter, healthcare -** for at-risk seniors and at-risk children and their families during these unsettled times and challenging economy. ith the help of our donors over 3,000 in grants were made to bring hope, comfort and healing in very tangible ways to our neighbors in need. **With your help we will have an even greater impact in 2023.**

Donations to the **Episcopal Charities Annual Fund** provide sustaining support for nonprofit organiations that work with our congregations to meet needs in local communities. Donations to **Charities NOW** provide funding for small grants that go out the door quickly to support feeding ministries in our churches and nonprofit agencies that partner with our churches to serve our neighbors. Through **Charities NOW**, we also provide early funding to agencies that request an annual grant but need the money **NOW** to meet critical needs in our communities.

Among the 39 ministries and agencies funded in 2022 by Episcopal Charities are

- 20 nonprofit feeding programs and 9 church-based food ministries providing meals, basic food and household goods for more than 13,000 at-risk seniors and at-risk children and their families each month,
- RI Free Clinic and Clinica Esperanza/Hope Clinic which provide primary health care to those who have no insurance and little access to care because of poverty or immigration status,
- St. Mary's Home for Children which provides both residential and out-patient support for children who are victims of abuse and their families,
- Interfaith Counseling Center which provides therapeutic services to at-risk seniors needing immediate and long-term assistance,
- Friend's Way which specializes in assisting young people through grief at the loss of a parent or significant family member,
- Southern Rhode Island Volunteers which provides meals and food delivery to homebound seniors as well as wellness checks and transportation to appointments for at-risk seniors living alone,
- the Rhode Island Community Food Bank which provides food for 75,000 people each month through its network of member agencies including many of our churches.

And the list continues. On the next page is a list of all the recipients of 2022 Episcopal Charities Grants and the churches that sponsor them. Please look and see how much good your Charities donation has done to alleviate critical needs in Rhode Island.

Episcopal Charities Advisory Board: The Rev. Susan Carpenter, The Rev. Christine Cassels, Ms. Nancy Kaull, chair, The Rt. Rev. W. Nicholas Knisely, Ms. Karen Knisely, Mr. Steve McAleer, Ms. Susan Ursillo. Canon Betsy Fornal and Ms. Joan Collins, staff.

2022 EPISCOPAL CHARITIES GRANTS

Church-Sponsored Grants – Nonprofit agencies that work with our churches to provide basic human needs - food, shelter, housing - for our neighbors in need. Those with an (*) have received grants from both Charities Annual and Charities NOW funds.

Beautiful Day, Providence

Central Falls Family Self-Sufficiency Foundation*
Connecting for Children and Families, Woonsocket*

Dorcas International Institute, Providence*

East Bay Food Pantry*

Elizabeth Buffum Chace Center, Warwick

Friends Way, Warwick

Good Neighbors, East Providence*

Hope Clinic/Clinica Esperanza, Providence* Interfaith Counseling Center, Providence Jonnycake Center for Hope, Peace Dale*

Jonnycake Center of Westerly*

Little Compton Community Center, Senior Program

Lucy's Hearth Family Shelter, Middletown

Martin Luther King Community Center, Newport*

New Beginnings, Woonsocket*
New Urban Arts, Providence
North Kingstown Food Pantry*
Rhode Island Free Clinic, Providence
Rhode Island Community Food Bank

Southern Rhode Island Volunteers, Charlestown St. Mary's Home for Children, North Providence

The Sharing Locker, East Greenwich*
Westerly Area Rest Meals WARM Center*

Transfiguration, Cranston

St. Luke's, East Greenwich

St. James, Woonsocket

Grace Church, Providence

St. Michael's, Bristol

St. Mark's, Warwick

St. Mark's, Warwick

Epiphany, East Providence

St. Martin's, Providence

St. Luke's, East Greenwich

St. Augustine's, Kingston

Christ Church, Westerly

St. Andrew's, Little Compton

St. Columba's, Middletown

St. Mary's, Portsmouth

St. James, Woonsocket

All Saints' Memorial, Providence

St. Paul's, Wickford

Grace Church, Providence

St. James, Woonsocket

St. Augustine's, Kingston

Christ Church, Lincoln

St. Luke's, East Greenwich

Christ Church, Westerly

Charities NOW Grants – for Community Agencies feeding programs

Big Brothers/Big Sisters, Providence
Camp Street Ministries, Providence
Foster Forward, East Providence

McAuley Ministries – McAuley Village, Providence

Rhode Island College Food Pantry

St. Luke's, Pawtucket Redeemer, Providence St. Thomas, Greenville

Transfiguration, Cranston

The Rev. Tanya Watt, Campus Minister

Charities NOW Grants – for Church-based Feeding Ministries

Church Beyond the Walls, Providence

Emmanuel Church, Newport

St. George's, Central Fall

St. Peter's Community Market, Narragansett

Trinity Church, Newport

Church of the Redeemer, Providence

St. Augustine's/URI

St. Peter & St. Andrew's, Providence

St. Thomas, Greenville

Diocesan Sponsored Programs

Bishop's Discretionary Fund

Episcopal Conference Center Youth Program

Hispanic Ministry at St. George's, Central Falls

City Camp - ECC outreach Campus Ministry at URI

Report from the Committee on Elections October 2023

This year, there are only 2 elected positions and 7 appointed positions open. In part, this is due to changes made because of the pandemic. In 2020, the Bishop asked people to extend their terms for one year. Those who had terms ending in 2020 and 2021 and agreed to serve again will have their terms expire in 2024. Next year there will be over 30 openings and it is not too early to learn more! If you are interested in a committee or if you would like information, send an email to convention@episcopalri.org Thank you to all those who have agreed to serve in the governance of our Diocese. There are 49 congregations in the Diocese and 37 of them have members serving on diocesan committees/commissions. You are from small churches and large churches, cities and rural communities. You have diverse backgrounds and faithful ministries. Our Diocese is stronger because of you!!

Members of the Committee on Elections: The Rev. Bettine Besier, Mr. Stan Schofield

APPENDIX I

Vital Statistics of Congregations and Missions Year in parentheses is last year of filing if not 2022

1 BAPTISMS I

City	Congregation	Active Members	Communicants in Good Standing	Others Active	Average Sunday Affendance	Sunday Fucharists	16 yrs and Older	Under 16 Years	Confirmed or Received
Alton	St Thomas Episcopal Church	57	40	0	14	50	0	0	0
Barrington	St Johns Episcopal Church	801	801	0	93	72	0	5	0
Barrington	Sts Matthew & Mark Episcopal Church	126	122	0	30	0	0	0	0
Block Island	St Anns-by-the-Sea Episcopal Church	29	29	0	14	51	4	0	0
Bristol	St Michaels Church	160	160	0	147	0	0	2	-
Charlestown	Church of the Holy Spirit	87	40	0	24	39	0	0	0
Coventry	St Francis Episcopal Church	254	135	0	33	0	0	0	12
Cranston	Church of the Ascension	64	36	0	71	0	0	2	0
Cranston	Church of the Transfiguration	95	0	0	0	0	0	0	0
Cranston	St Davids on the Hill Epis Ch	06	98	0	24	22	0	0	0
Cranston	Trinity Episcopal Church	470	359	0	59	91	0	9	0
Cumberland	Emmanuel Episcopal Church	415	415	0	77	102	0	9	0
East Greewich	St Lukes Episcopal Church	805	805	0	173	86	0	10	16
East Providence	St Marys Episcopal Church (2020)	22	22	7	19	12	0	0	0
Greenville	St Thomas Episcopal Church	427	358	0	57	105	2	9	9
Hope Valley	St Elizabeths Church	106	89	0	29	89	0	П	4
Jamestown	St Matthews Parish	426	230	0	69	103	0	6	14
Kingston	St Augustines Church	114	78	0	40	0	0	2	-
Lincoln	Christ Church in Lonsdale	186	40	0	36	99	0	9	0
Little Compton	St Andrews-by-the-Sea	42	79	0	44	2	0	_	0
Middletown	Church of the Holy Cross	45	38	0	22	47	0	1	0
Middletown	St Columbas Chapel	227	165	0	52	51	0	4	2
N Kingstown	St Pauls Wickford	1,479	0	0	74	122	0	6	0
N Scituate	Trinity Episcopal Church	564	220	0	103	122	0	5	0
Narragansett	St Peters-by-the-Sea Church	401	390	0	83	51	0	5	0
Newport	Emmanuel Church	148	148	0	06	0	0	0	3
Newport	St Johns Church	127	114	0	59	100		2	0
Newport	Trinity Church	286	204	0	113	86	1	8	3
North Providence	St James Episcopal Church	92	0	0	0	0	0	0	0
Pawtucket	Church of the Good Shepherd	127	127	0	25	42	0	0	0
Pawtucket	St George & San Jorge	800	95	0	62	45	1	6	4
Pawtucket	St Lukes Episcopal Church	189	136	0	33	49	0	0	S
Pawtucket	St Pauls Church	136	114	0	42	20	1	0	10
Portsmouth	St Marys Episcopal Church	304	256	0	84	0	0	2	S
									55

Vital Statistics of Congregations and Missions

Year in parentheses is last year of filing if not 2022

BAPTISMS -

I

Confirmed Under 16 yrs Sunday Average Sunday Others Communicants Active Congregation

City	Congregation	Members	in Good Standing	Active	Attendance	Fucharists	and Older	16 Years	or Received
Portsmouth	St Pauls Episcopal Church	30	30	0	22	0	0	0	0
Providence	All Saints Memorial Church	102	102	0	43	51		_	0
Providence	Cathedral of St John (2021)	0	0	0	0	0	0	0	0
Providence	Church Beyond the Walls (2020)	25	0	0	50	52		0	0
Providence	Church of the Redeemer	49	39	0	32	52	0	0	0
Providence	Grace Episcopal Church	447	356	0	136	0	0	0	0
Providence	St Martins Episcopal Church	369	285	0	88	39	1	8	11
Providence	St Peters & St Andrews Episcopal	06	06	0	29	0	0	0	0
Providence	St Stephens Church	92	92	0	92	105		_	9
Rumford	Church of the Epiphany	135	112	0	46	46	0	_	9
Saunderstown	Chapel of St John the Divine	181	85	0	30	52	-	0	0
Tiverton	Church of the Holy Trinity	352	352	0	52	107		4	0
Wakefield	Church of the Ascension	143	0	0	45	74		0	0
Warwick	All Saints Church in Pontiac	41	41	0	21	52	0	0	0
Warwick	St Barnabas Episcopal Church	180	161	0	69	54	33	9	0
Warwick	St Marks Church	347	143	0	51	137	S	0	0
Westerly	Christ Church	809	475	0	176	156	-	12	0
Woonsocket	St James Church	142	106	0	35	0	0	0	0
	Total	al 13,055	8,379	7	2,896	2,595	26	134	109

Financial Statistics of Congregations and Missions

Year in parentheses is last year of filing if not 2022

REVENUE

EXPENSE

49,125 73,116 635,019 786,206 54,730 00,760 544,486 68,395 125,649 45,632 200,550 229,613 524,208 340,806 445,859 Total Expense 146,354 113,380 149,877 246,344 1,002,001 168,593 62,082 386,683 218,574 35,503 438,363 467,777 3,380 74,850 500 63,875 13,553 3,246 19,106 1,500 212,720 4,564 88,457 51,840 21,728 23,977 84,940 52,340 87,378 73,947 31,137 247,053 & Development 18,651 800 173 Outreach 29,971 21,906 8,490 7,076 11,738 18,814 5,403 7,443 32,847 18,138 28,549 5,256 41,975 53,935 39,102 28,956 4,805 58,525 12,999 50,243 20,094 17,896 39,933 968,67 16,590 28,865 58,390 Diocese 51,331 Operating 45,045 463,943 32,450 97,380 380,265 70,640 46,354 240,896 45,632 60,979 286,226 35,303 413,268 376,252 261,367 618,170 545,735 67,449 109,884 797,217 148,652 207,363 373,567 276,237 54,037 Expense 110,641 28,551 61,671 210,201 ,008,436 299,137 56,337 182,878 59,075 301,018 215,282 38,902 901,432 706,568 143,404 591,032 80,296 70,694 106,904 188,677 738,094 188,220 307,764 387,464 48,230 Total Revenue 126,333 209,491 292,501 567,370 458,363 825,873 ,061,009 Revenue **Operating** 463,943 295,566 259,859 715,188 363,214 339,496 601,010 96,794 84,396 67,735 149,483 104,676 144,827 56,337 164,079 58,664 282,628 162,856 203,173 38,902 312,926 403,536 116,937 548,324 78,091 210,201 420,917 14,748 58,210 84,277 203,398 64,210 60,967 76,112 44,359 89,073 230,623 578,309 40,713 71,686 20,889 28,685 209,248 37,046 280,899 308,986 236,783 284,708 273,078 282,495 318,575 18,568 307,711 121,041 116,701 & Pledae Income Sts Matthew & Mark Episcopal Church St Anns-by-the-Sea Episcopal Church St Marys Episcopal Church (2020) Church of the Transfiguration St Davids on the Hill Epis Ch St Thomas Episcopal Church Emmanuel Episcopal Church St Thomas Episcopal Church St Francis Episcopal Church St Peters-by-the-Sea Church St Lukes Episcopal Church St James Episcopal Church St Johns Episcopal Church Christ Church in Lonsdale Church of the Holy Spirit **Frinity Episcopal Church** Church of the Holy Cross **Frinity Episcopal Church** Church of the Ascension St Andrews-by-the-Sea St Augustines Church St Elizabeths Church St Columbas Chapel St Michaels Church St Matthews Parish **Emmanuel Church** St Pauls Wickford St Johns Church Frinity Church Congregation North Providence East Providence ittle Compton East Greewich N Kingstown Narragansett Block Island Charlestown Middletown Middletown Cumberland Hope Valley Greenville famestown Barrington N Scituate Barrington Kingston Coventry Cranston Cranston Cranston Cranston Newport Newport Vewport Lincoln Bristol Alton City

Financial Statistics of Congregations and Missions Year in parentheses is last year of filing if not 2022

REVENUE -

EXPENSE

City	Congregation	Plate & Pledae Income	Operating Revenue	Total Revenue	Operating Expense	To the Diocese	Outreach & Development	Total Expense
Pawtucket	Church of the Good Shepherd	57,460	84,232	102,199	85,204	10,703	15,764	101,673
Pawtucket	St George & San Jorge	34,697	64,720	69,887	64,500	0	1,195	65,395
Pawtucket	St Lukes Episcopal Church	70,503	162,516	196,720	170,442	24,992	58,580	229,903
Pawtucket	St Pauls Church	72,307	189,609	192,609	203,499	30,091	3,000	206,499
Portsmouth	St Marys Episcopal Church	285,788	528,759	956,841	539,055	68,662	937,101	1,474,733
Portsmouth	St Pauls Episcopal Church	34,231	51,926	51,926	53,273	5,658	0	53,273
Providence	All Saints Memorial Church	91,456	169,492	802,016	175,053	20,100	55,620	235,027
Providence	Cathedral of St John (2021)	0	84,168	84,168	82,049	0	0	82,049
Providence	Church Beyond the Walls (2020)	8,298	37,952	37,952	35,721	0	0	35,721
Providence	Church of the Redeemer	116,696	155,536	312,520	175,097	21,799	868,898	266,580
Providence	Grace Episcopal Church	439,343	1,052,464	1,123,560	884,240	96,007	74,212	952,887
Providence	St Martins Episcopal Church	484,950	794,640	956,991	794,640	84,639	141,509	936,149
Providence	St Peters & St Andrews Episcopal	52,573	79,549	175,535	82,960	8,405	127,135	210,095
Providence	St Stephens Church	168,789	572,199	714,094	509,514	72,953	125,761	635,125
Rumford	Church of the Epiphany	144,606	236,383	349,475	244,434	33,836	86,179	330,874
Saunderstown	Chapel of St John the Divine	89,324	129,782	229,782	129,782	18,537	383	129,782
Tiverton	Church of the Holy Trinity	130,463	214,680	248,573	212,137	28,156	35,663	248,776
Wakefield	Church of the Ascension	103,978	144,883	144,883	170,688	14,975	2,312	170,688
Warwick	All Saints Church in Pontiac	52,416	77,930	77,930	79,529	10,853	0	79,529
Warwick	St Barnabas Episcopal Church	156,413	205,100	242,142	205,100	27,947	6,850	250,516
Warwick	St Marks Church	151,820	169,580	174,112	177,485	24,103	7,683	185,168
Westerly	Christ Church	458,747	600,634	897,210	631,712	77,081	165,020	756,344
Woonsocket	St James Church	58,407	159,317	230,789	152,417	17,775	27,472	223,889

16,308,838

3,474,170

1,538,796

12,723,906

18,582,288

13,098,853

8,060,600

Total

APPENDIX II



Narrative Budget 2024

A New Budget Format to Support Mission and Ministry

As our congregations contend with the effects of climate change, persistent inequality, new patterns of worship and Rhode Island's shifting demographic patterns, the Diocese of Rhode Island is committed to supporting mission and ministry that responds to the needs of God's people. This new budget narrative is designed to increase clarity about the way we spend our resources for ministry and support our leaders in making informed financial decisions. It accompanies a reformatted diocesan budget that was created at the direction of the Commission on Finance.

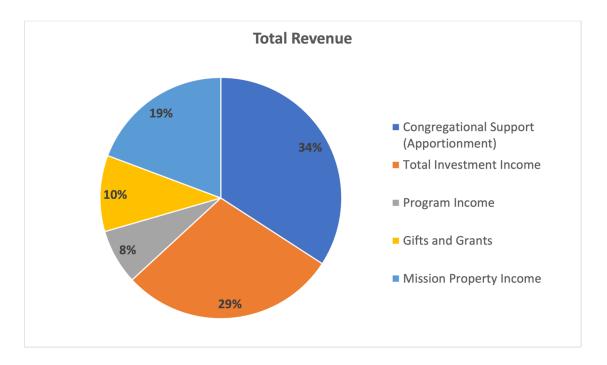
Here in the Diocese of Rhode Island, we are blessed with resources from both diocesan funds and congregational apportionments that make it possible for us to invest in:

- Life-saving, life-changing diocesan ministries, including a vibrant camp and conference center; college and young adult ministry; Hispanic ministry; responses to climate change; and ministry to unhoused people.
- A staff that supports congregations with leadership development and coaching for lay leaders, deacons and priests; transition ministry; and sustainable and modern business models.
- Grants and loans that help congregations explore new ministries and maintain buildings.
- The Cathedral block, which is home to community partners addressing some of our state's most pressing issues.
- The churchwide and global ministries of the wider Episcopal Church and Anglican Communion.

In the pages that follow, you will find an overview of both our revenue and expenses, presented for the first time with streamlined revenue and expense categories so that you can more readily see the ways in which we invest in these missional priorities and how they have changed over the last decade.

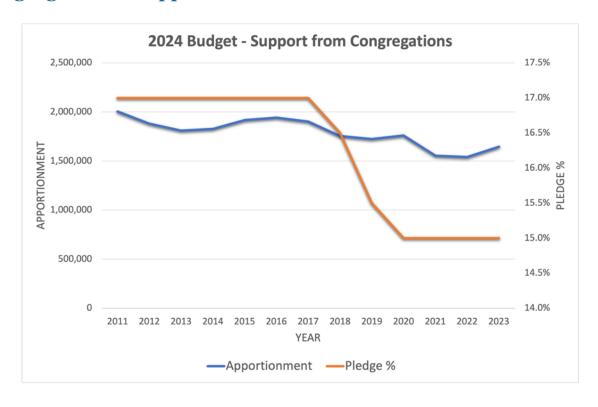
Chief Financial Officer Ed Biddle and his team will continue to prepare complete monthly and annual financials by individual account number. A detailed annual budget that includes each account line is available by request to Chief Financial Officer Ed Biddle.

Revenue



The income that supports the Diocese of Rhode Island is generated by five sources: congregational support (apportionment); investment income; program income; gifts and grants; and mission property income (generally rents). Over the last decade, congregational apportionments have gradually declined while investment income has increased.

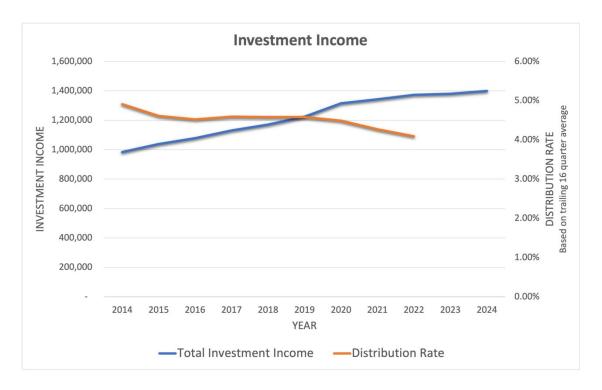
Congregational Support



Over the last ten years, diocesan convention has gradually reduced the rate at which congregations contribute to the diocese, from 17% of operating income in 2016 to 15% in 2020. As a result, the revenue contributed by congregations to support the diocese has gradually declined.

From 2014 to 2018, congregations contributed about 47% of the diocese's operating budget, peaking in 2016 at \$1.94 million. Since then, congregational apportionments account for about 39% of the budget, generally between \$1.5 and \$1.7 million per year. In 2024, we are budgeting for \$1.65 million in congregational apportionment revenue, which will represent about 34% of the operating budget's revenue. Apportionment is expected to stay about the same or decrease in future years in response to tighter congregational budgets.

Investment Income



The diocese's investments include both endowment funds donated to the diocese for its ongoing support and other funds and savings. Long-term investments are part of the Diocesan Investment Trust (DIT) and are overseen by the Commission on Investments (CoI). The DIT also includes investments of some churches and not-for-profit organizations in the State of Rhode Island.

Quarterly distributions from the DIT are set by the CoI and have averaged between 4% and 5% of a sixteen-quarter rolling average in recent years. Investors with funds in the DIT are not limited to quarterly distributions and can draw from their investments at their own discretion. For 2024, the quarterly distribution will be 63 cents per share, or about 4.1% of the sixteen- quarter rolling average.

The diocese's investment income has grown every year since 2014, when it represented about 25% of the operating budget's revenue. In 2024, we are budgeting for investment income to be \$1.4 million, or 28.4% of the operating budget.

Program Income

This line in the income budget mostly comes from tuition paid by families whose children attend camp at the diocese's Episcopal Conference Center (ECC) summer programs, and from programs hosted at ECC during the rest of the year. This revenue helps to offset the expenses of maintaining ECC. As in many other dioceses, the camp's expenses are only partially covered by tuition; the rest are covered with other diocesan funds allocated to supporting camp ministry.

Program revenue reached a high point of about \$375,000 in 2019 but has recently been less stable due to the pandemic and its effect on camp programs. In 2024, we anticipate that camp revenue will continue to rebound, and other revenue in the offseason will continue. We have budgeted \$356,596 in that budget line for 2024.

Gifts and Grants

Gifts and Grants include funds contributed to Episcopal Charities and gifts to other diocesan ministries, including ECC and Church Beyond the Walls. This line item reached a high of approximately \$617,000 in 2015; in 2024, we have budgeted \$484,240. Gifts made to Episcopal Charities are donated to charitable organizations, including charities sponsored by our churches and diocesan ministries. These generally pass through the diocesan budget in the year they are given unless a donor establishes an income-generating fund.

Mission Property Income

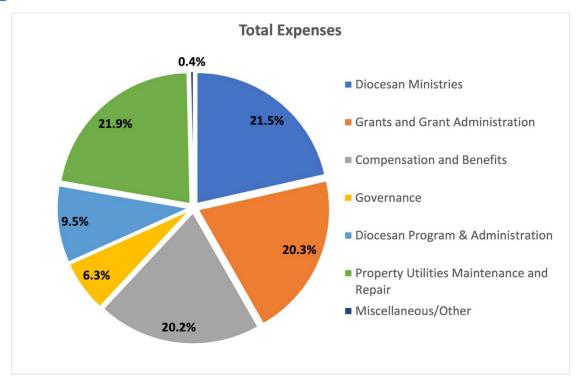
This line item of the budget is largely made up of rents that help defray the costs of supporting mission that takes place in property owned by the diocese. These rents include rent collected from residents of the Edwards Homes on Benefit Street in College Hill, Providence. They also include rent from programs in Hallworth House, which is now Rhode Island's only specifically designated <u>medical respite care</u> <u>program</u> and also houses the Providence operations of <u>Beautiful Day</u>, a not-for-profit that helps refugees with job training.

Budgeted revenue for 2024 reflects a full year of occupancy for Hallworth House, though leases are limited to a six-month renewal under the terms of the program's funding sources.

Beginning in late 2020, Hallworth House was a pandemic quarantine and isolation center for the State of Rhode Island. In keeping with that ministry, the Mission Property Income line in 2022 reflects a one-time payment for self-insurance for any COVID-related liability.

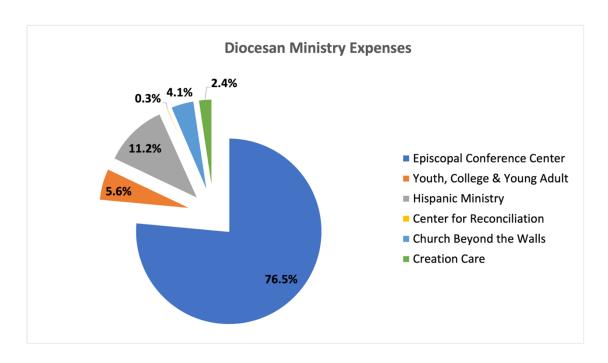
Over the long-term, the diocese seeks to ensure that rents for mission property provide sufficient income to help achieve a favorable balance between revenue and expense for Mission Property. To the extent that recent property shortfalls can be reversed, revenue from Mission Property Income could become a greater contributor to diocesan revenue.

Expenses



The expenses of the Diocese of Rhode Island include investments in diocesan ministries; grant funding for congregations and community partners; diocesan staff; our participation in the wider Episcopal Church; and mission properties that house ministry partners and other entities.

Diocesan Ministries



Over the past 10 years, about 25% of the diocese's operating expenses have directly supported diocesan-sponsored ministry. In 2024, we will spend approximately \$1.0 million supporting these ministries. As Diocesan Council has urged, the majority of our 2024 diocesan ministries budget focuses on programs for children, youth, college students, and young adults.

In 2024, the diocesan ministries budget includes:

ECC (Episcopal Conference Center)

ECC, the diocese's camp and conference center, is our largest investment in ministry. In 2024, expenses associated with ECC are budgeted to be \$777,365. We are budgeting for \$356,596 in program income, which results in a net funding need of \$420,769. We project that this amount will be covered in part by: \$100,000 from the ECC Annual Appeal; \$80,000 from a grant from Episcopal Charities; \$73,500 from DIT income; and \$36,000 from other grants and special gifts. This results in a net diocesan contribution to ECC's ministry of approximately \$141,000.

During the last ten years, ECC has shown steady growth except in 2020, when its program was disrupted by the pandemic. In the last decade, ECC has increased the number of campers it serves each summer; its capacity to offer shoulder-season programming, including conferences when camp is not in session; and its dedicated full-time, year-round staff.

Much of ECC's growth was driven by a 2016 strategic planning process, which developed a new vision: "Within ten years, ECC will evolve into a year-round vibrant diocesan camp and conference center, nurturing life-changing connections to God's children who long for clarity in their journey." Despite pandemic challenges, ECC has fulfilled this goal in seven years. In ECC's next chapter, identifying additional long-term revenue sources is a central priority.

Youth, College, and Young Adult Ministry

Our 2024 investment of \$56,700 in youth and young adult ministry will support campus ministries at the University of Rhode Island (URI), which is closely affiliated with St. Augustine's Church, and Rhode Island College (RIC). Funds to support Happening and our delegation to the triennial Episcopal Youth Event (EYE) are also included in this line item.

Hispanic Ministry

In 2024, we will continue to support the ministry of our diocesan Hispanic missioner, who leads San Jorge (St. George's), Central Falls as well as providing resources for Hispanic ministry to our Evangelical Lutheran Church in America (ELCA) partners and the Episcopal Church's Province 1.

Center for Reconciliation

Since 2015, the diocese has sought a workable operating model for the Center for Reconciliation, which offers programs about Rhode Island's role in the history of the slave trade and the institution of slavery. The Center is based in St. John's Cathedral, which ceased to be a location for regular worship in 2012, shortly before Bishop Knisely took office.

The Center for Reconciliation was created by diocesan convention in 2014. From 2016 to 2020, it operated as a separate not-for-profit entity and sought outside funding. However, there was little funding available for the initiative in a highly competitive racial reconciliation grantmaking environment, and a new board, established by the diocese, is now seeking other options for continuing this ministry.

Church Beyond the Walls

Church Beyond the Walls is a street church in Providence's Burnside Park that builds solidarity and cares for people who are unhoused. The diocese supports this ministry in partnership with the New England Synod of the ELCA. In 2024, we have budgeted \$41,430 for the work of the Church Beyond the Walls missioner and the program's expenses. Much of the program's budget has been met in previous years by donations and grants.

Creation Care

In 2018, the diocesan convention established a task force to address issues of climate change, environmental justice, pollution, water resources, and stewardship of church-owned properties. This task force has become the ministry we call Creation Care, and in 2024, we have budgeted \$24,000 for its initiatives and programs, which includes half of a two-year, \$18,000 grant from The Episcopal Church.

Grants and Grant Administration

The grant expenses in the diocese's budget include grants made by Episcopal Charities, which are funded by donations and by investment income. Grants made through the Congregational Development Commission (CDC) and by the Diocesan Resource Fund (DRF) are funded primarily from investment income. In recent years, diocesan grants have increased steadily, reflecting the needs of our parishes and our local and global communities.

Compensation and Benefits

The bishop and his staff support congregations in transition; provide programs and support to help congregations thrive; and oversee the ministries and operations of the diocese. The diocese's compensation and benefits expenses of \$1.044 million provide salary and benefits for the bishop and lay and clergy employees. Health insurance and pension contributions account for approximately 30% of that amount. The 2024 budget provides for a 5% cost of living increase, which is approximately the rate established by the Rhode Island Department of Labor and Training (DLT).

Governance

Each year, the diocese contributes 15% of its normal operating expenses to support The Episcopal Church's budget. Until 2022, all dioceses in The Episcopal Church were required to pay a 15% assessment on reported diocesan income for the year before last, less an exemption of \$140,000. Beginning in 2023, the exemption has increased to \$200,000.

This area of the budget also includes the assessment we pay to Province 1 of The Episcopal Church; diocesan and General Convention expenses; and in certain years, events such as the Lambeth Conference. In 2024, we anticipate that our total governance expenses will be \$303,704.

Diocesan Program & Administration

Diocesan Program and Administration includes the costs of diocesan office functions like technology, legal and audit, consultants (including communications), conferences, and travel. It also includes formation and training expenses for both diocesan staff and leaders in congregations and diocesan ministries.

Mission Properties

This section of the budget includes the costs to maintain, operate and pay utility costs for all property including Diocesan House, ECC, Edwards Homes, Grant House, Hallworth House, May House and Cottage, and Old Narragansett Church. The costs in this budget area, and in the Mission Property Income budget described above, reflect our expectation that Hallworth House will continue to be fully occupied for all of 2024.

Conclusion

The overall condition of the Diocese of Rhode Island is strong, and the 2024 budget, which is balanced, represents a return to post-pandemic stability and investment in mission and ministry. We hope that this new narrative budget format, developed by the Commission on Finance, will help congregational and diocesan leaders make informed financial decisions, plan for the future, and respond with energy and creativity to God's mission in the world we serve. If you have questions about the diocesan budget or would like more information, please talk with Ed Biddle, Chief Financial Officer, at 401-274-4500 x226 or ed@episcopalri.org.

The Diocese of Rhode Island 2024 Budget and Prior Ten Years

	2014 A	2015 A	2016 A	2017 A	2018 A	2019 A	2020 A	2021 A	2022 A	2023 B	2024 B
Revenues											
CONGREGATIONAL SUPPORT	1,830,932	1,919,754	1,941,163	1,901,016	1,753,854	1,723,724	1,759,632	1,552,365	1,539,567	1,645,548	1,650,000
INVESTMENT INCOME	983,445	1,039,085	1,078,841	1,130,444	1,171,318	1,224,278	1,314,936	1,342,842	1,372,273	1,380,189	1,399,053
PROGRAM INCOME	288,861	310,227	294,340	312,745	316,936	374,823	35,045	148,517	242,442	361,313	356,596
GIFTS & GRANTS	518,671	616,881	568,391	557,542	447,465	536,289	497,116	572,090	515,124	490,533	493,240
MISSION PROPERTY INCOME	172,032	166,029	172,246	112,463	132,222	117,300	252,355	307,815	1,279,526	180,890	931,411
MISC/OTHER	43,549	40,587	40,233	20,138	27,989	17,687	419,891	80,983	42,147	13,747	ı
Deactivated Accounts	68,458	53,070	77,913	•	1,507	٠	•	•		•	ı
Total Revenues	3,905,949	4,145,634	4,173,127	4,034,348	3,851,292	3,994,102	4,278,975	4,004,613	4,991,079	4,072,220	4,830,300
Expenses											
DIOCESAN MINISTRIES											
ECC – EPISCOPAL CONF CENTER	508,750	546,623	542,899	594,849	652,189	755,866	452,130	634,753	685,973	727,866	776,013
YOUTH, COLLEGE & YOUNG ADULT	191,908	215,045	184,797	61,272	102,145	88,514	40,000	40,000	46,679	56,700	56,700
HISPANIC MINISTRY	263,786	185,475	157,815	139,137	141,753	141,857	160,289	150,509	141,842	133,466	114,810
CFR – CTR FOR RECONCILIATION	1,641	80,363						48,385	2,990	28,680	3,000
CBW – Church Beyond the Walls	2,364	11,135	32,422	36,210	36,640	43,917	37,110	49,320	45,060	41,430	41,430
CREATION CARE		•	1							15,000	24,000
Total DIOCESAN MINISTRIES	968,449	1,038,640	917,934	831,469	932,727	1,030,154	689,528	952,966	922,544	1,003,142	1,015,953
GRANTS & GRANT ADMIN	872,486	932,169	1,043,358	941,722	805,556	722,374	743,023	833,533	836,546	952,931	961,584
COMPENSATION & BENEFITS	873,610	856,769	851,306	843,151	675,640	670,227	716,756	713,018	837,207	932,689	959,822
GOVERNANCE	491,294	457,818	457,117	455,520	423,428	412,754	389,520	361,367	406,398	313,455	300,704
DIOCESAN PROGRAM & ADMIN	243,811	244,542	303,872	294,753	301,445	343,454	580,258	285,443	315,963	389,717	448,845
MISSION PROPERTIES	260,239	245,172	284,215	276,958	292,718	311,454	419,912	810,737	1,067,643	786,948	1,132,144
MISC/OTHER	143,671	53,886	49,079	89,403	58,366	51,951	41,581	104,652	8,370	11,248	11,248
Total Expenses	3,853,560	3,828,996	3,906,880	3,732,975	3,489,880	3,542,367	3,580,578	4,031,716	4,394,672	4,390,130	4,830,300
Net Operating Total	52,389	316,638	266,246	301,374	361,412	451,735	698,397	(27,103)	596,407	(317,910)	
Non-Operating Revenue											
INTERNAL TRANSFERS (EXCLUDE)	175,167	111,827	104,070	95,841	100,430	105,083	97,529	100,261	132,542	140,543	139,172
GAINS (LOSSES)	959,792	2,878,732	(114,692)	3,428,219	(2,786,848)	3,994,360	2,685,100	3,942,545	(6,230,137)	243,182	(73,865)
ADDITIONS TO INVEST/RESERVES	104,867	96,108	108,263	152,798	69,013	1,349,643	271,077	519,090	297,221	ı	ı
Total Non-Operating Revenue	1,239,827	3,086,667	97,641	3,676,858	(2,617,405)	5,449,085	3,053,706	4,561,896	(5,800,374)	383,725	65,307
Non-Operating Expenses											
DEPRECIATION	88,547	90,614	95,320	99,199	94,479	87,040	93,189	94,123	84,682	65,815	65,307
Total Non-Operating Expenses	88,547	90,614	95,320	99,199	94,479	87,040	93,189	94,123	84,682	65,815	65,307
	999 696 1	200	000	0000	(010 010		2000	7000	1000 000 1		
Net Total	1,203,669	3,312,691	268,568	3,879,032	(2,350,473)	5,813,780	3,658,914	4,440,671	(5,288,649)		

The Diocese of Rhode Island Analysis of Revenues & Expenses - Detail January to December 2023

Date: 09/15/2023 Time: 2:07:37 PM

Technique (Sculle) (S	1,800,932 1,916,254 1,941,165 1,010,106 1,753,664 1,723,724 1,759,632 1,562,365 1,645,546 1,144	Accounts Revenues	2014 A	2015 A	2016 A	2017 A	2018 A	2019 A	2020 A	2021 A	2022 A	2023 B	2024 B
Maintaine Main	Maintain Expendent 1,680,622 1,919,764 1,941,163 1,901,164 1,723,724 1,723,724 1,726,623 1,520,567 1,562,568 1,565,548 1,100 1,700,08 1,000 1,700,08 1,000 1,700,08 1,000 1,100	L SUPPORT - Apportionment Income - Contra Apportionment	1,830,932	1,916,254 3,500	1,941,163 0	1,901,016	1,753,854	1,723,724	1,759,632	1,552,365	1,539,567	1,645,548	1,650,000
benck Schultz 1,088 1,088 1,08 1,108 1,122 1,123 1,124	benck Schultz 10.08 10.08 10.08 10.08 11.02 11.24	ATIONAL SUPPORT OME	1,830,932	1,919,754	1,941,163	1,901,016	1,753,854	1,723,724	1,759,632	1,552,365	1,539,567	1,645,548	1,650,000
17 17 17 17 17 17 17 17	The Propose	buncil Designated) - DIT FD0583 Frederick Schultz	1.088	1.088	1.088	1.106	1.121	1.124	1.124	1.124	1.124	1.124	1.124
Proportion control c	PROVINGENIER PROV	- DIT Income MDG	496	496	496	504	511	512	512	512	512	512	512
17 17 17 17 17 17 17 17	The Propose in variety boxeses 20,227 20,2	DIT FD0116 Christian Educatio	319	319	319	324	329	329	329	329	329	329	329
Diff DODISTO Stank Rewards S.687 S.687 S.697 S.790 S.872 S.687 S.697 S.790 S.792 S.872 S.697 S.790 S.792 S.792 S.792 S.793 S.793 S.794	Diff DOUTED Same throaten Sign	- DIT FD0091 Unrest. Diocesan	20,227	20,227	20,227	20,558	20,849	20,890	20,890	20,890	20,896	20,892	20,892
UnitroDistry American Say	DIT FORDIS DE AMERICA S. 17 S. 1	5 - DIT FD0120 Sara M. Bowater	5,697	5,697	5,697	5,790	5,872	5,884	5,884	5,884	5,885	5,885	5,885
Proposity Prop	Proposed processor Process	5 - DII FD0125 Larned Trust	8,517	8,517	8,517	8,657	8,779	8,797	8,797	8,797	8,799	8,797	8,797
Rich Envisions Application Recommendation	Right Protection State of the Common Character (1992) According to the Character (1992) According to t	5 - DIT FD051Z W. FRISCh 5 - DIT FD0584 Diocese Cash	943 886	943	943	928	972	9/4	9/4	9/4	9/4	9/4	974
Proposed Expension 3,234 0 0 0 0 0 0 0 0 0	1,000,000 1,00	5 - RI F Dividend Income	000,5	04,020	50,	4,2,20	6,18	34 691	72.718	60,230	63 484	63 484	63 484
Particle	Part	5 - Interest	3.234	0 0	0 0	0	0 0	0,,00	0.12,2	000,00	0,00	0,00	7.500
18 18 18 18 18 18 18 18	Property Rese Property Res Property Rese Property Rese Property Rese Property Rese	5 - DIT FD0613 Diocese Capital I	0	0	0	523	1.427	1.595	19.421	21.581	23.782	21.325	21,325
Property Rese 26.54 29.865 31.263 33.269 35.443 36.917 17.210 313.504 101	Publication Property Rease 28.554 31.263 33.269 35.243 35.240 30.57 30.504	3 - DIT FD0599 Diocesan Res Fun	110,581	106,370	111,018	114,485	118,315	145,583	158,173	158,054	175,864	170,991	170,991
Indicest Control Designate Fund Control Designation Control Designation Control Designate Fund Control Designat	Difference Carolin Control	0 - DIT FD0581 HH Property Rese	28,594	29,865	31,263	33,269	35,243	36,913	22,171	24,321	17,210	33,504	18,000
OTT POSEQUE NEW CARRIAGE LOSING 3,26,7 3,72,4 5,10,29 5,73,46 6,886 5,660 6,530 7,890 7,890 7,890 6,780 6,578 7,890 7,890 6,780 6,578 7,890 7,890 8,149 0	OIT FD2020 Revolving Lans F 25.62 T 37.24 bit obtained and the control of the contro	to - Interest	0	0	0	0	0	0	0	0	0	0	17,500
The Property of Property The Pro	OTT FD0203 LR Bristopse Fund Through Processor Revolving Loans 7,565 8,37 7,155 7,346 6,88 7,88 5,660 6,533 7,680 7,304 adContact Diff FD02001 Episcopate Fund additional paginated pag	5 - DIT FD2802 Revolving Loan F	32,627	37.274	51,029	57,303	61,673	34,109	0	0	0	0	0
Pubmic Council Designated 6566 6761 7,026 7,386 7,649 7,882 8,156 8,408 8,545 8,545 8,545 8,545 8,405 8,545 8,	Off Droboto st. Philip Cemeter 6 566 6 761 7 000 7 564 7 80 7 640 7 80 8 546 8 546 8 546 8 546 8 546 8 546 8 547 4 4,275	5 - Interest on Revolving Loans	7.585	8.307	7,155	7.346	6.888	7.888	2.660	6.533	7.680	7.304	7.304
Polymorphism Sagare state Sagare state<	Olymetroperignated 222,366 279,883 312,410 340,563 366,688 86,681 86,681	0 - DIT FD2620 St. Philip Cemeter	6,566	6,761	7,026	7,306	7,649	7,892	8,156	8,408	8,578	8,545	8,545
DIT FD0001 Episcopate Fund 83.916 83.916 83.916 85.292 86.686 86.688 86.688 86.6891 86.691 86.891 <th>DIT FD0001 Episcopate Fund 83.916 83.916 85.292 86.496 86.688 86.688 86.688 86.698 86.698 86.698 86.698 86.698 86.691 86.911 86.91 86.91 86.91 86.91 86.91 86.91 86.91 86.91 86.91 86.91 86.91 86.91 86.91 96.91 10.10 Incomod 11.832 11.832 11.832 12.220</th> <th>ricted/CouncilDesignated</th> <th>232,360</th> <th>279,883</th> <th>312,410</th> <th>340,503</th> <th>360,933</th> <th>398,668</th> <th>415,796</th> <th>417,418</th> <th>425,002</th> <th>433,588</th> <th>436,948</th>	DIT FD0001 Episcopate Fund 83.916 83.916 85.292 86.496 86.688 86.688 86.688 86.698 86.698 86.698 86.698 86.698 86.691 86.911 86.91 86.91 86.91 86.91 86.91 86.91 86.91 86.91 86.91 86.91 86.91 86.91 86.91 96.91 10.10 Incomod 11.832 11.832 11.832 12.220	ricted/CouncilDesignated	232,360	279,883	312,410	340,503	360,933	398,668	415,796	417,418	425,002	433,588	436,948
38.677 38.819 40,353 4,1878 42,642 43,648 40,353 40,252 42,642 43,648 42,642 42,642 43,648 42,642 42,642 43,648 44,648 43,648 44,648<	38.697 38.819 40.353 41.878 42.642 43.648 44.355 44.225 44.226 44.226 11.832 11.832 11.832 12.026 12.220 12.220 12.223 12.223 12.224 11.834 11.834 11.834 11.834 11.834 11.834 11.834 11.834 11.834 11.220 12.220 12.223 12.224	ted 12 - DIT ED0001 Enisconate Eund	83 916	83 016	83 016	85 202	86 496	86 668	86.668	86.668	86 601	86 601	86 691
11,832 11,832 12,226 12,220 12,220 12,220 12,223 12,223 12,224 12,223<	11,832 11,832 12,006 12,106 12,20 12,220 12,224 </td <td>0 - DIT Income</td> <td>38,697</td> <td>38.819</td> <td>40.353</td> <td>41.878</td> <td>42,642</td> <td>43.648</td> <td>44.335</td> <td>44,272</td> <td>44,265</td> <td>44,265</td> <td>44.265</td>	0 - DIT Income	38,697	38.819	40.353	41.878	42,642	43.648	44.335	44,272	44,265	44,265	44.265
1,834 1,834 1,864 1,890 1,894 1,894 1,894 1,895 1,995 <th< td=""><td>1,834 1,834 1,834 1,844 1,894 1,894 1,894 1,894 1,894 1,894 1,894 1,894 1,894 1,894 1,894 1,894 1,895 7032</td><td>0 - DIT FD0601 College Fund</td><td>11,832</td><td>11,832</td><td>11,832</td><td>12,026</td><td>12,196</td><td>12,220</td><td>12,220</td><td>12,220</td><td>12,223</td><td>12,224</td><td>12,224</td></th<>	1,834 1,834 1,834 1,844 1,894 1,894 1,894 1,894 1,894 1,894 1,894 1,894 1,894 1,894 1,894 1,894 1,895 7032	0 - DIT FD0601 College Fund	11,832	11,832	11,832	12,026	12,196	12,220	12,220	12,220	12,223	12,224	12,224
0 0 0 0 0 7,035 7,032 723 723 723 745 747 747 747 748 56,048 56,048 56,967 57,771 57,886 57,886 57,901 57,893 491 356 20,48 56,967 57,771 57,886 57,886 57,901 57,893 491 356 20,77 208 752 1,600 2,169 2,786 57,901 57,893 491 356 1,534 1,739 1,842 1,929 2,017 2,099 2,178 2,906 14,73 1,544 1,634 1,334 1,842 1,929 2,017 2,099 2,178 2,072 13,566 1,544 1,643 1,644 1,643 1,645 14,645 14,645 14,645 14,645 14,645 14,645 14,645 14,645 14,645 14,645 14,645 14,645 14,645 14,645 14,645 1	0 0 0 0 0 7,035 7,032 7,23 7,23 7,23 7,45 7,47 7,47 7,47 7,47 7,47 7,47 7,47 7,47 7,47 7,47 7,48 7,73 7,73 7,771 57,771 57,771 57,886 57,886 57,896 57,901 57,893 7,698 2,796 3,055 2,909 1,48 4,698 2,796 2,7901 57,893 1,48 4,698 2,796 2,7901 57,893 2,893 1,48 1,89 2,756 3,055 2,909 1,48 1,) - DIT FD0036 May House	1,834	1,834	1,834	1,864	1,890	1,894	1,894	1,894	1,894	1,895	1,895
723 723 723 735 745 747 747 747 747 747 747 747 747 747 747 748 57,886 57,886 57,886 57,891 57,893 491 356 207 208 752 1,600 2,766 57,901 57,893 491 356 1,544 1,634 1,739 1,842 1,929 2,017 2,099 2,178 2,906 893 1,364 1,658 2,839 4,553 10,849 15,321 20,682 22,425 2,222 18,366 12,663 1,344 1,654 16,284 16,321 20,682 22,425 22,224 18,073 18,087 16,284 16,284 16,284 16,321 16,485 14,645 14,645 14,645 14,645 14,645 14,645 14,645 14,645 14,645 14,645 14,645 14,645 14,645 14,645 14,645 14,645 14,645 14	723 723 724 747 747 747 747 747 747 747 748 57,886 57,886 57,886 57,891 57,893 491 56,048 56,048 56,048 56,048 56,048 56,048 56,048 56,048 56,048 56,048 56,048 56,048 56,048 56,048 56,048 56,048 57,771 57,886 57,886 57,301 57,893 2,906 2,906 148 148 189 189 2,178 2,906 148 148 189 2,178 2,072 2,906 2,178 2,072 2,906 148 148 148 18,221 2,072 <	0 - DIT Income/Scholarships	0	0	0	0	0	0	0	0	7,035	7,032	7,032
56,048 56,048 56,048 56,048 56,048 57,771 57,886 57,886 57,891 57,893 491 356 207 208 752 1,600 2,169 2,756 3,055 2,906 491 356 174 1,69 1,73 1,44 1,48 2,76 3,055 2,906 1,473 1,544 1,658 2,839 4,553 10,849 15,321 20,682 22,425 2,202 13,566 12,663 13,747 14,421 15,515 16,244 16,453 17,120 18,087 18,087 13,673 13,747 14,421 15,515 16,244 16,453 17,120 18,087 18,087 13,673 13,673 16,673 80,633 80,633 80,653 80,653 80,654 80,655 26,050 16,671 19,291 19,223 19,923 14,045 14,045 10,676 10,235 10,584 11,841 12,566 <t< td=""><td>56,048 56,048 56,048 56,048 56,048 56,048 56,048 56,048 56,048 56,048 56,048 56,048 56,048 56,048 56,048 56,048 56,048 56,048 56,048 56,049 752 1,600 2,169 2,756 3,055 2,900 148 2,900 2,108 2,900 2,142 2,149 2,142 2,142 1,514 1,524 1,624 1,645 1,645 1,644 1,644 1,644 1,644 1,644 1,644 1,644 1,644 1,644<</td><td>0 - DIT FD0097 May House Avian</td><td>723</td><td>723</td><td>723</td><td>735</td><td>745</td><td>747</td><td>747</td><td>747</td><td>747</td><td>748</td><td>748</td></t<>	56,048 56,048 56,048 56,048 56,048 56,048 56,048 56,048 56,048 56,048 56,048 56,048 56,048 56,048 56,048 56,048 56,048 56,048 56,048 56,049 752 1,600 2,169 2,756 3,055 2,900 148 2,900 2,108 2,900 2,142 2,149 2,142 2,142 1,514 1,524 1,624 1,645 1,645 1,644 1,644 1,644 1,644 1,644 1,644 1,644 1,644 1,644<	0 - DIT FD0097 May House Avian	723	723	723	735	745	747	747	747	747	748	748
491 356 207 208 752 1,600 2,169 2,756 3,055 2,906 1,473 1,544 1,634 1,739 1,482 1,600 2,169 2,776 2,906 1,473 1,544 1,634 1,739 1,842 1,929 2,017 2,099 2,178 2,072 8,33 1,544 1,654 1,624 16,264 16,333 80,633 80,654 80,655 13,566 12,663 13,77 14,421 15,515 16,264 16,333 80,633 80,654 80,655 78,073 78,073 78,073 80,473 80,633 80,633 80,654 80,655 8,497 11,098 15,369 15,582 15,200 13,986 14,645 14,645 26,050 16,671 19,293 19,923 19,923 19,923 19,923 19,923 14,046 10,576 10,236 7,677 10,540 10,540 10,540 10,540 <t< td=""><td>491 356 207 208 752 1,600 2,169 2,756 3,055 2,906 1,473 1,744 1,624 1,624 1,624 1,629 2,177 2,999 1,48 1,473 1,544 1,658 2,839 4,553 1,929 2,077 2,099 2,178 2,072 893 1,364 1,658 2,839 4,553 10,849 15,217 20,682 22,425 22,224 13,566 12,663 13,747 14,421 15,515 16,264 16,453 17,120 18,087 18,087 13,566 12,663 13,747 14,421 15,515 16,264 16,453 17,120 18,087 18,087 13,677 13,880 15,380 15,884 15,200 13,983 14,645 14,645 10,676 10,677 10,884 11,284 12,542 13,983 14,645 14,645 10,676 10,676 10,584 10,584 10,571 <t< td=""><td>) - DIT FD0063 H. B. Russell Fund</td><td>56,048</td><td>56,048</td><td>56,048</td><td>26,967</td><td>57,771</td><td>57,886</td><td>57,886</td><td>57,886</td><td>57,901</td><td>57,893</td><td>57,893</td></t<></td></t<>	491 356 207 208 752 1,600 2,169 2,756 3,055 2,906 1,473 1,744 1,624 1,624 1,624 1,629 2,177 2,999 1,48 1,473 1,544 1,658 2,839 4,553 1,929 2,077 2,099 2,178 2,072 893 1,364 1,658 2,839 4,553 10,849 15,217 20,682 22,425 22,224 13,566 12,663 13,747 14,421 15,515 16,264 16,453 17,120 18,087 18,087 13,566 12,663 13,747 14,421 15,515 16,264 16,453 17,120 18,087 18,087 13,677 13,880 15,380 15,884 15,200 13,983 14,645 14,645 10,676 10,677 10,884 11,284 12,542 13,983 14,645 14,645 10,676 10,676 10,584 10,584 10,571 <t< td=""><td>) - DIT FD0063 H. B. Russell Fund</td><td>56,048</td><td>56,048</td><td>56,048</td><td>26,967</td><td>57,771</td><td>57,886</td><td>57,886</td><td>57,886</td><td>57,901</td><td>57,893</td><td>57,893</td></t<>) - DIT FD0063 H. B. Russell Fund	56,048	56,048	56,048	26,967	57,771	57,886	57,886	57,886	57,901	57,893	57,893
2 17 65 112 130 141 149 182 269 148 1,473 1,544 1,634 1,739 1,842 1,929 2,017 2,099 2,178 2,072 893 1,544 1,658 2,839 4,553 10,849 15,321 2,099 2,178 2,072 13,666 12,667 12,673 13,747 14,421 15,515 16,644 16,453 17,120 18,087 18,087 78,073 78,073 78,073 79,353 80,473 80,633 80,633 80,653 80,654 80,655 8,497 11,098 13,880 15,582 15,200 13,986 14,645 14,645 14,645 26,050 16,671 19,291 19,884 19,923 19,923 19,928 19,928 10,676 10,584 11,841 12,566 13,242 13,948 10,571 10,571 10,571 10,571 10,571 10,571 10,571 1	2 17 65 112 130 141 149 182 269 148 1,473 1,544 1,658 2,173 1,842 1,929 2,017 2,099 2,178 2,072 893 1,364 1,658 2,839 4,553 10,849 15,21 20,099 2,178 2,072 13,566 1,364 1,464 16,244 16,245 17,100 18,087 18,087 78,073 78,073 78,073 80,633 80,633 80,633 80,654 80,655 8,497 11,098 13,880 15,582 15,200 13,986 14,645 14,645 14,645 26,050 16,671 19,291 19,607 19,884 19,923 19,923 19,928 19,928 26,050 16,671 19,291 19,607 19,884 19,923 19,923 14,645 14,645 10,676 10,235 7,677 10,403 10,550 10,571 10,571 10,574 <td>0 - DIT FD0609 H. B. Russell Surp</td> <td>491</td> <td>356</td> <td>207</td> <td>208</td> <td>752</td> <td>1,600</td> <td>2,169</td> <td>2,756</td> <td>3,055</td> <td>2,906</td> <td>2,906</td>	0 - DIT FD0609 H. B. Russell Surp	491	356	207	208	752	1,600	2,169	2,756	3,055	2,906	2,906
1,473 1,634 1,739 1,842 1,929 2,017 2,099 2,178 2,072 893 1,364 1,658 2,839 4,553 10,849 15,321 20,682 22,425 22,224 893 1,366 1,663 13,747 14,421 15,515 16,264 16,453 17,120 18,087 18,087 78,073 78,073 79,353 80,473 80,633 80,633 80,654 80,655 8,497 11,098 13,800 15,369 15,582 15,200 13,986 14,645 14,645 26,050 16,671 19,884 19,884 19,923 19,923 19,928 19,928 10,676 10,677 10,484 11,841 12,566 13,242 13,983 14,048 14,045 1,322 1,625 10,571 10,571 10,574 10,574 10,574 10,574 10,574 10,574 10,574 10,574 10,574 10,574 10,574 10,574	1,473 1,842 1,929 2,017 2,099 2,178 2,072 893 1,364 1,658 2,839 4,553 10,849 15,321 20,682 22,425 22,224 893 1,364 1,658 2,839 4,553 10,849 15,321 20,682 22,425 22,224 13,666 12,663 13,747 14,421 15,515 16,643 17,120 18,087 18,087 78,073 78,073 79,473 80,633 80,633 80,633 80,654 80,655 8,497 11,098 13,880 15,820 15,200 13,982 14,645 14,645 14,645 26,050 16,671 19,291 19,884 19,923 19,923 19,928 19,928 10,676 10,448 10,584 11,841 12,566 13,422 13,983 14,045 1,322 1,625 4,461 2,719 3,141 3,466 3,223 3,107 1,322 1,625	2 - DIT FD0610 The Canon Fund	2	17	92	112	130	141	149	182	269	148	148
893 1,364 1,658 2,839 4,553 10,849 15,321 20,682 22,425 22,224 13,566 12,663 13,747 14,421 15,515 16,264 16,453 17,120 18,087 18,087 78,073 78,073 79,353 80,473 80,633 80,653 80,654 80,655 8,497 11,098 13,880 15,369 15,582 15,200 13,986 14,645 14,645 14,645 26,050 16,671 19,291 19,607 19,884 19,923 19,923 19,928 19,928 10,676 10,235 7,677 10,584 11,841 12,566 13,424 13,983 14,048 14,045 1,625 4,461 2,291 2,719 3,118 3,366 3,223 3,107 3,107 86 219 46 3,941 3,941 3,942 3,973 3,987 3,944 0 0 0 0 0 0	893 1,364 1,658 2,839 4,553 10,849 15,321 20,682 22,425 22,224 13,566 12,663 13,747 14,421 15,515 16,264 16,453 17,120 18,087 18,087 78,073 78,073 79,353 80,633 80,633 80,653 80,655 80,655 8,497 11,098 15,369 15,582 15,200 13,986 14,645 14,645 26,050 16,671 19,23 19,923 19,923 19,928 19,928 10,676 10,571 10,571 10,571 10,574 10,465 10,574 10,574 10,574 1,322 1,625 4,461 2,291 2,719 3,118 3,366 3,223 3,107 3,107 1,322 1,625 4,461 2,291 2,719 3,118 3,366 3,523 3,107 3,944 0 0 0 0 0 0 0 1,891 1,891	0 - DIT FD0591 S. Martin Educ Fu	1,473	1,544	1,634	1,739	1,842	1,929	2,017	2,099	2,178	2,072	2,072
13,566 12,663 13,747 14,421 15,515 16,264 16,453 17,120 18,087 18,087 78,073 78,073 78,073 79,353 80,473 80,633 80,633 80,654 80,655 8,497 11,098 13,880 15,369 15,582 15,200 13,986 14,852 14,645 14,645 26,050 16,671 19,291 19,607 19,884 19,223 19,923 19,928 14,645 14,645 26,050 16,671 19,291 10,571 10,571 10,571 10,405 10,571 10,571 10,571 10,572 10,572 10,572 10,572 10,572 10,572 10,572 10,572 10,571 10,571 10,574 10,572 10,572 10,572 10,572 10,571 10,571 10,571 10,572 10,572 10,572 10,572 10,571 10,571 10,571 10,571 10,571 10,571 10,571 10,571 10,571 10,571 10,5	13,566 12,663 13,747 14,421 15,515 16,264 16,453 17,120 18,087 18,087 78,073 78,073 78,073 79,353 80,643 80,653 80,654 80,655 8,497 11,098 13,880 15,582 15,200 13,986 14,852 14,645 14,645 26,050 16,671 19,291 19,607 19,884 19,923 19,923 19,923 19,928 19,928 10,676 16,671 19,291 10,584 11,841 12,566 13,242 13,983 14,045 14,045 10,676 10,676 10,571 10,571 10,571 10,574 10,574 10,572 1,322 1,625 4,461 2,291 2,719 3,118 3,967 3,973 3,983 3,944 86 219 6 0 0 0 0 0 1,891 1,891 1,892 9 0 0 0 0 0 </td <td>0 - DIT FD0516 Capital Improveme</td> <td>893</td> <td>1,364</td> <td>1,658</td> <td>2,839</td> <td>4,553</td> <td>10,849</td> <td>15,321</td> <td>20,682</td> <td>22,425</td> <td>22,224</td> <td>22,224</td>	0 - DIT FD0516 Capital Improveme	893	1,364	1,658	2,839	4,553	10,849	15,321	20,682	22,425	22,224	22,224
78,073 78,073 78,073 78,073 78,073 78,073 78,073 78,073 78,073 78,073 80,653 80,653 80,654 80,655 8,497 11,098 13,880 15,582 15,200 13,986 14,645 14,645 14,645 26,050 16,671 19,291 19,607 19,884 19,923 19,923 19,928 19,928 10,676 10,571 10,571 10,571 10,571 10,671 10,674 10,672 1,322 1,625 4,461 2,291 2,719 3,148 3,366 3,223 3,107 3,107 86 219 46 3,914 3,941 3,950 3,957 3,973 3,983 3,944 0 0 0 0 0 1,387 0 1,891 1,891 1,892 0 0 0 0 0 0 27,464 27,649 27,629 27,629 24,19 56,947 <	78,073 78,073 79,353 80,473 80,633 80,633 80,653 80,655 80,655 8,497 11,098 13,880 15,369 15,582 15,200 13,986 14,852 14,645 14,045 14,045 14,045 14,045 14,045 14,045 14,045	6 - DIT Income BDF	13,566	12,663	13,747	14,421	15,515	16,264	16,453	17,120	18,087	18,087	18,087
8,497 11,098 13,880 15,582 15,200 13,986 14,852 14,645 14,645 14,645 26,050 16,671 19,291 19,607 19,884 19,923 19,923 19,928 19,928 26,050 16,671 19,882 10,584 11,841 12,566 13,242 13,983 14,048 14,045 10,676 10,235 7,677 10,403 10,571 10,571 10,574 10,572 10,572 1,322 1,625 4,461 2,291 2,719 3,118 3,366 3,223 3,107 3,107 86 219 46 3,914 3,941 3,950 3,957 3,973 3,983 3,944 0 0 0 0 0 0 1,891 1,891 1,892 0 0 0 0 0 0 27,874 27,464 27,629 27,629 24,419 26,993 53,977 53,977 54,196	8,497 11,098 13,880 15,582 15,200 13,986 14,645 14,645 14,645 26,050 16,671 19,291 19,607 19,884 19,923 19,923 19,928 19,928 26,050 16,671 19,884 19,923 19,923 19,928 19,928 0 11,448 9,882 10,584 11,841 12,566 13,242 13,983 14,048 14,045 10,676 10,235 7,677 10,403 10,550 10,571 10,571 10,574 10,572 1,322 1,625 4,461 2,291 2,719 3,148 3,366 3,223 3,107 3,107 86 219 46 3,914 3,941 3,950 3,957 3,973 3,983 3,944 9 0 0 0 0 1,891 1,891 1,892 0 0 0 0 27,874 31,429 27,629 24,419 24,650	7 - DIT FD2800 E.R. Shippee Fund	78,073	78,073	78,073	79,353	80,473	80,633	80,633	80,633	80,654	80,655	80,655
26,050 16,671 19,291 19,607 19,884 19,923 19,923 19,928<	26,050 16,671 19,291 19,607 19,884 19,923 19,923 19,928 19,928 0 11,448 9,882 10,584 11,841 12,566 13,242 13,983 14,048 14,045 10,676 10,235 7,677 10,403 10,550 10,571 10,571 10,574 10,572 1,322 1,625 4,461 2,291 2,719 3,118 3,366 3,223 3,107 3,107 86 219 46 3,914 3,941 3,950 3,957 3,973 3,983 3,944 0 0 0 0 31,362 23,521 31,370 31,373 0 0 0 0 1,891 1,891 1,892 0 0 0 0 27,874 31,429 31,429 1 24,196 53,276 53,276 53,954 54,196 55,407 57,108 57,108	7 - DIT FD2801 E.R. Shippee Surp	8,497	11,098	13,880	15,369	15,582	15,200	13,986	14,852	14,645	14,645	14,645
0 11,448 9,882 10,584 11,841 12,566 13,242 13,983 14,045 14,045 10,676 10,235 7,677 10,403 10,550 10,571 10,571 10,574 10,572 1,322 1,625 4,461 2,291 2,719 3,118 3,366 3,223 3,107 3,107 86 219 46 3,914 3,941 3,950 3,957 3,973 3,983 3,944 0 0 0 0 0 31,362 23,521 31,370 31,373 0 0 0 0 0 1,891 9,731 1,891 1,892 0 0 0 0 0 27,874 31,192 31,429 31,429 0 0 0 0 0 27,874 27,629 27,629 1 24,419 56,993 53,974 54,196 55,407 56,947 57,108 57,108	0 11,448 9,882 10,584 11,841 12,566 13,242 13,983 14,045 14,045 10,676 10,235 7,677 10,403 10,550 10,571 10,571 10,574 10,572 1,322 1,625 4,461 2,291 2,719 3,118 3,366 3,223 3,107 3,107 86 219 46 3,914 3,941 3,950 3,957 3,973 3,983 3,944 0 0 0 0 0 31,362 23,521 31,370 31,373 0 0 0 0 0 0 1,891 1,891 1,892 0 0 0 0 0 27,874 31,429 31,429 1 24,419 24,650 24,758 25,223 26,280 26,833 27,464 27,843 27,629 27,108 57,108 57,108 57,108 57,108 57,108 57,108 57,108 57,108 <	86 - DIT FD0090 McSparren Lee F	26,050	16,671	19,291	19,607	19,884	19,923	19,923	19,923	19,928	19,928	19,928
10,676 10,235 7,677 10,403 10,550 10,571 10,571 10,574 10,572 1,322 1,625 4,461 2,291 2,719 3,118 3,366 3,223 3,107 3,107 86 219 46 3,914 3,941 3,950 3,957 3,973 3,983 3,944 0 0 0 0 0 31,362 23,521 31,370 31,373 0 0 0 0 0 1,891 9,731 1,891 1,892 0 0 0 0 0 1,891 1,892 31,429 31,429 0 0 0 0 0 27,874 31,192 31,429 31,429 10 0 0 0 0 0 27,844 27,629 27,629 10 0 0 0 0 0 27,844 27,629 27,629 10 0 0	10,676 10,235 7,677 10,403 10,550 10,571 10,571 10,574 10,572 1,322 1,625 4,461 2,291 2,719 3,118 3,366 3,223 3,107 3,107 86 219 46 3,914 3,941 3,950 3,957 3,973 3,983 3,944 0 0 0 0 0 31,362 23,521 31,370 31,373 0 0 0 0 0 1,891 9,731 1,891 1,892 0 0 0 0 0 27,874 31,429 31,429 0 0 0 0 27,874 31,192 31,429 31,429 1 24,419 24,650 24,758 25,223 26,280 26,833 27,464 27,843 27,629 27,108 58,124 56,993 53,276 53,276 53,276 54,196 55,407 56,947 57,108 57,108	36 - DIT FD0612 McSparren Lee F	0	11,448	9,882	10,584	11,841	12,566	13,242	13,983	14,048	14,045	14,045
1,322 1,625 4,461 2,291 2,719 3,118 3,366 3,223 3,107 3,107 86 219 46 3,914 3,941 3,950 3,957 3,973 3,983 3,944 0 0 0 0 0 31,362 23,521 31,370 31,373 0 0 0 0 0 1,891 1,891 1,892 0 0 0 0 0 1,891 1,892 31,429 31,429 24,419 24,650 24,758 25,223 26,280 26,833 27,464 27,843 27,629 27,629 58,124 56,993 53,976 54,196 55,407 56,947 57,108 57,108	1,322 1,625 4,461 2,291 2,719 3,118 3,366 3,223 3,107 3,107 86 219 46 3,914 3,941 3,950 3,957 3,973 3,983 3,944 0 0 0 0 0 31,362 23,521 31,370 31,373 0 0 0 0 0 1,891 1,891 1,892 0 0 0 0 0 1,891 1,892 31,429 31,429 24,419 24,650 24,758 25,223 26,280 26,833 27,464 27,843 27,629 27,629 58,124 56,993 53,276 53,954 54,196 55,407 56,947 57,108 57,108	8 - DIT FD0582 Florence P. Grant	10,676	10,235	7,677	10,403	10,550	10,571	10,571	10,571	10,574	10,572	10,572
86 219 46 3,914 3,941 3,950 3,957 3,973 3,983 3,944 0 0 0 0 0 31,362 23,521 31,370 31,373 0 0 0 0 0 1,891 1,891 1,892 0 0 0 0 0 1,891 1,891 1,892 0 0 0 0 0 27,874 31,192 31,429 31,429 24,419 24,650 24,758 25,223 26,280 26,833 27,464 27,843 27,629 27,629 58,124 56,993 53,276 53,954 54,196 55,407 56,947 57,108 57,108	86 219 46 3,914 3,941 3,950 3,957 3,973 3,983 3,944 0 0 0 0 0 31,362 23,521 31,370 31,373 0 0 0 0 0 1,891 1,891 1,892 0 0 0 0 0 1,891 1,891 1,892 0 0 0 0 0 27,874 31,192 31,429 31,429 24,419 24,650 24,758 25,223 26,280 26,833 27,464 27,843 27,629 27,629 58,124 56,993 53,276 53,276 53,954 54,196 55,407 56,947 57,108 57,108	8 - DIT FD0608 Grant House Surp	1,322	1,625	4,461	2,291	2,719	3,118	3,366	3,223	3,107	3,107	3,107
0 0 0 0 31,362 23,521 31,370 31,373 0 0 0 0 0 1,891 1,891 1,892 0 0 0 0 0 1,891 1,892 1,892 0 0 0 0 27,874 31,192 31,429 31,429 24,419 24,650 24,758 25,223 26,280 26,833 27,464 27,843 27,629 27,629 58,124 56,993 53,917 53,954 54,196 55,407 56,947 57,108 57,108	0 0 0 0 31,362 23,521 31,370 31,373 0 0 0 0 0 1,891 1,891 1,892 0 0 0 0 0 1,891 1,891 1,892 0 0 0 0 27,874 31,192 31,429 31,429 24,419 24,650 24,758 25,223 26,280 26,833 27,464 27,843 27,629 27,629 58,124 56,993 53,276 53,954 54,196 55,407 56,947 57,108 57,108	3 - DIT FD0604 Sacred Music Fun	98	219	46	3,914	3,941	3,950	3,957	3,973	3,983	3,944	3,944
0 0 0 0 1,891 1,892 1,892 0 0 0 0 27,874 31,192 31,429 31,429 24,419 24,650 24,758 25,223 26,280 26,833 27,464 27,843 27,629 27,629 58,124 56,993 53,917 53,276 53,954 54,196 55,407 56,947 57,108 57,108	0 0 0 0 1,891 1,892 1,892 0 0 0 0 27,874 31,192 31,429 31,429 24,419 24,650 24,758 25,223 26,280 26,833 27,464 27,843 27,629 27,629 58,124 56,993 53,276 53,954 54,196 55,407 56,947 57,108 57,108	5 - DIT Fd 102 Edwards Fund (19	0	0	0	0	0	0	31,362	23,521	31,370	31,373	31,373
0 0 0 0 31,429 3	0 0 0 0 31,429 3	5 - DIT Fd 104 Edwards Fund (20	0	0	0	0	0	0	1,891	9,731	1,891	1,892	1,892
24,419 24,650 24,758 25,223 26,280 26,833 27,464 27,843 27,629 27,629 58,124 56,993 53,917 53,954 54,196 55,407 56,947 57,108 57,108	24,419 24,650 24,758 25,223 26,280 26,833 27,464 27,843 27,629 27,629 27,629 58,124 56,993 53,917 53,276 53,954 54,196 55,407 56,947 57,108 57,108	5 - DIT Fd 108 Edwards Fund (19	0	0	0	0	0	0	27,874	31,192	31,429	31,429	31,429
58,124 56,993 53,917 53,276 53,954 54,196 55,407 56,947 57,108 57,108	58,124 56,993 53,917 53,276 53,954 54,196 55,407 56,947 57,108 57,108	0 - DIT Income Cong Development	24.419	24.650	24.758	25.223	26.280	26.833	27.464	27.843	27.629	27.629	27.629
		5 - DIT Income Missions	58,124	56,993	53,917	53,276	53,954	54,196	55,407	56,947	57,108	57,108	57,108

The Diocese of Rhode Island Analysis of Revenues & Expenses - Detail January to December 2023

Date: 09/15/2023 Time: 2:07:37 PM

2024 B	12,356 16,980 85,772 53,088 1,351 0	187,880 (3,600) 37,900 946,601 1,383,549	500 928 0 1,200 220,000 6 300	2,300 75,000 75,000 2,000 1,468 2,500 1,200 1,200 0 0 0	356,536 9,000 9,000 0 250 6,500 0 100,000 13,500 16,000 7,700
2023 B	12,356 16,980 85,772 53,088 1,351 0	187,880 (3,600) 37,900 946,601 1,380,189	850 928 0 1,200 238,891	2,300 34,680 60,000 2,000 1,468 9,496 9,496 0 5,000 0 0	361,313 400 0 0 250 4,000 17,500 16,000 7,700
2022 A	12,356 16,978 85,773 53,086 1,368 2,389	187,879 (3,599) 37,901 947,271 1,372,273	2 0 0 180,642 7 508	1,398 16,527 28,782 0 0 1,395 1,116 0 0 0 0 0 0	242,442 281 281 0 0 0 4,457 420 64,415 11,450 16,020 5,363
2021 A	12,079 18,310 85,751 49,411 1,319 0	179,040 (3,598) 37,891 925,425 1,342,842	16 0 0 133,139	3,750 0 0 1,443 5,520 4,310 340 0 0	148,517 0 0 1,853 1,770 93,779 15,500 14,978
2020 A	11,652 18,415 85,751 45,801 1,282 0	170,200 170,200 (3,598) 37,891 899,140 1,314,936	16 400 100 1,200 3,305	13,025 5,960 0 0 1,575 1,620 1,764 0 5,880 200 0	35,045 0 0 0 775 705 139 5,000 38,621 2,405
2019 A	11,205 18,097 85,751 41,969 1,231 0	170,046 (3,598) 37,891 825,611 1,224,278	0 800 4,425 1,200 224,934 6 276	2,276 50,939 50,939 2,275 230 1,491 4,985 13,920 7,844 4,568 5,400 0 10,343	374,823 427 0 120 75 4,517 950 168,442 14,750 15,749 6,662
2018 A	10,704 18,370 85,580 38,674 1,176 2,193	169,709 (3,591) 37,816 810,385	2,400 4,510 194,575	13,140 41,461 41,461 3,585 7,083 7,719 15,308 6,124 2,974 8,800 0	310,930 374 374 0 0 0 0 0 73,613 12,000 15,572 3,759
2017 A	10,343 17,668 84,389 35,121 1,110 2,114	167,347 (3,541) 37,289 789,940 1,130,444	1,600 4,380 2,400 177,665		312,745 418 418 0 800 2,175 2,175 400 60,132 11,025 9,561
2016 A	10,176 16,984 83,028 31,317 1,043 2,028	164,648 (3,484) 36,688 766,431	2,900 4,790 6,300 1,691 1,091	62,235 62,235 0 0 2,385 1,077 9,396 13,265 7,487 0 0 0 0	294,340 442 442 0 5,262 3,750 3,843 0 55,469 7,000 7,971 6,984
2015 A	10,434 16,671 83,028 28,401 28,401 996 1,938	164,402 (3,484) 36,688 759,202 1,039,085	0 4,050 4,780 4,000 170,839 170,839	10,290 42,519 0 0 700 12,265 0 7,806 0 7,561 1,810	510,727 253 5,551 4,110 2,935 2,935 7,000 7,405 12,881
2014 A	10,235 16,242 83,028 25,358 954 0	163,485 (3,484) 36,688 751,086 983,445	0 4,889 5,000 171,555 7 964	1,964 56,655 0 3,750 12,797 12,601 5,600 5,500 5,500	262 262 0 11,001 3,820 3,071 3,071 7,000 7,000 3,538 7,508
Accounts	15.3060.350 - DIT FD0127 Juliette Mudrak 16.3060.360 - DIT Income ONC 17.3060.435 - DIT FD0300 WOC Fund 17.3061.435 - DIT FD0589 WOC Surplus Fun 24.3060.695 - DIT FD1200 Charles W. Gorton 24.3065.695 - DIT FD3001 Earle/Redeemer 24.3068.695 - DIT FD3004 F. Barbour Mem F	25.3060.042 - DIT Income 25.3069.042 - DIT Income 25.3069.042 - DIT FD510 Allocation for Gifts 25.4550.042 - Susan Hudson Endowment I Total Donor Restricted Total INVESTMENT INCOME PROGRAM INCOME	01.3081.130 - Tea Time Theology Income 01.3100.140 - COM Psych Eval/Screening I 01.3100.160 - Convention Income 01.3100.170 - Deacon Tuition 01.3100.210 - Camp Summer Program 01.3120.140 - COM Discernment Fees 01.3120.146 - Harvening Weekend Fees	01.3120.140 - Happening Weekend Fees 01.3120.210 - Camp Conferences 01.3121.210 - Camp Retreats 01.3123.210 - Camp Weddings 01.3123.210 - Program Income 01.3120.10 - Program Income 01.3181.212 - CC/Olneyville Income 01.3182.212 - CC/Woonsocket Income 01.3220.210 - Store Merchandise 01.3221.210 - Store Food 03.3120.107 - Conference Revenue 06.3120.136 - Conference Revenue 12.3056.313 - Beloved Thrift Shop & Food P 13.3181.315 - Learn & Lead (Do not Use)	GIFTS & GRANTS 01.3090.146 - Offerings 01.3101.220 - Creation Care Grant 01.3180.130 - Special Gifts ECW 01.3180.210 - Special Gifts ECW 01.3180.212 - Special Gifts CityCamp (Do no 01.3181.210 - Special Gifts Walkway 01.3182.210 - Scholarships 01.3183.210 - Discretionary Fund 01.3184.210 - Pandemic Income 01.3186.210 - Annual Appeal Income 01.3210.212 - Grants City Camp Olneyville 01.3300.210 - Grants ECC 02.3180.106 - Gifts

The Diocese of Rhode Island Analysis of Revenues & Expenses - Detail January to December 2023

Date: 09/15/2023 Time: 2:07:37 PM

2024 B	11,000 5,960 500 0 0 0 0 0 0 0 0 0 0 0 0 0 0 0 0 0	235,000 41,430	493,240 39,600 7,000 4,500 0 1,235 0 22,000 7,560 6,600 3,564
2023 B	26,130 2,400 2,400 0	235,000 0 235,000 0 43,000 41,430	490,533 39,600 7,000 4,500 0 0 7,000 22,000 22,000 7,308 2,748 3,396
2022 A	12,766 5,336 585 0 0 0 0 2,990 13,000 250 60,719	219,602 0 0 0 0 0 64,756 0 32,713	515,124 0 37,800 7,002 3,000 0 0 560 0 22,000 7,560 0 7,332 1,603
2021 A	5,509 1,436 0 0 0 0 40,229 3,500 1,035 0	248,187 0 0 0 0 0 0 55,714 71,195	5/2,090 37,200 7,002 0 0 1,125 0 22,000 7,560 0 7,560
2020 A	3,885 3,580 0 30 0 0 0 0 0	285,054 0 0 0 0 0 0 0 0 0 0 0 0 0 0 0 0 0 0	59,000 37,200 7,002 0 0 0 14,000 22,000 5,730 3,600 5,730 3,800 3,800
2019 A	4,780 3,501 0 0 0 0 755 5,000 0 0 10,000	255,126 0 0 0 0 0 0 0 0 0 0 0 0 0 0 0 0 0 0 0	536,289 59,000 9,300 10,000 2,890 1,530 0 0
2018 A	5,604 6,812 0 0 0 0 0 0 0 0 0 0 0 0 0 0 0 0 0 0 0	1,628 279,502 0 0 0 0 0 0 0 0 0 33,175	447,465 59,000 6,000 0 8,877 4,460 0 0
2017 A	2,735 2,200 2,735 0 2,200 0 0 0 0 0 0 0 0 0 0 0 0 0 0 0 0	(4,774) 331,234 0 0 0 0 0 0 0 0 0 0 0 0 0 0 0 0 0 0 0	59,542 59,000 0 0 0 2,514 0 0 0
2016 A	4,388 7,098 7,098 700 41,949 0 1,400 0 0 31,000	355 (3,429) 362,662 0 0 0 0 0 0 0 0 0 0 0 0 0 0 0 0 0 0	89,852 89,852 0 37,522 0 1,580 0 0
2015 A	4,614 10,816 3,000 3,750 62,640 0 0 0 0 0	11,065 380,780 0 0 0 0 0 0 0 0 0 0 0 0 0 0 0 0 0 0	89,852 89,852 0 37,523 0 0 0 0 0
2014 A	5,771 5,758 3,000 2,365 42,154 0 0 0 0 0 0 0 0 0 0 0 0 0 0 0 0 0 0 0	359,016 20 0 0 0 0 0 0 0 0 0 0 0 0 0 0 0 0 0 0	87,289 87,289 0 0 41,202 0 0 0 0 0 0
Accounts	04.3060.108 - Bank of America Trust Income 05.3072.109 - James A.S. Dunning Trust 12.3054.313 - Beloved Pascoag Income 13.3180.315 - Special Gifts - Hispanic Minist 14.3180.316 - Special Gifts JDH 14.3190.316 - Grants JDH 15.3080.350 - Return Grant 16.3081.360 - Special Gifts ONC 17.3180.435 - Special Gifts ONC 17.3180.462 - Grants 23.3060.462 - Individual 23.3051.462 - Major Gifts 23.3051.462 - Major Gifts 25.3900.042 - Susan Hudson Grant 25.3901.042 - Misc Contributions 25.3913.042 - 2013 Campaign Gifts	25.3914.042 - 2014 Campaign Gifts 25.3915.042 - 2015 Campaign Gifts 25.3916.042 - 2016 Campaign Gifts 25.3916.042 - 2016 Campaign Gifts 25.3917.042 - 2017 Campaign Gifts 25.3918.042 - 2018 Campaign Gifts 25.3919.042 - 2019 Campaign Gifts 25.3920.042 - 2020 Campaign Gifts 25.3921.042 - 2021 Campaign Gifts 25.3922.042 - 2022 Campaign Gifts 25.3923.042 - 2022 Campaign Gifts 25.3924.042 - 2022 Campaign Gifts 25.3920.042 - 2024 Campaign Gifts 25.3992.042 - 2024 Campaign Gifts 25.3991.042 - 2024 Charities NOW Gifts 25.3993.042 - 2024 Charities NOW Gifts 27.3300.317 - Church Beyond the Walls Inc 27.3300.319 - Grants	MISSION PROPERTY INCOME 01.3050.415 - Hallworth House Rent 01.3051.415 - Annex Rent 01.3081.415 - EHFR/HH Management 01.3082.415 - EHFR/HH Management Servic 01.310.409 - Salary Recovery - Maint 01.3230.415 - Property Insurance Claim 01.3232.210 - Property Insurance Claim 07.3050.138 - Grant House Rent 10.3002.275 - Rent 62 Benefit 10.3002.275 - Rent 78 Benefit Apt. 2 1st Floo 10.3004.275 - Rent 78 Benefit Apt. 1 1st Floo 10.3006.275 - Rent 78 Benefit Apt. 1 1st Floo 10.3006.275 - Rent 78 Benefit Apt. 1 1st Floo 10.3006.275 - Rent 78 Benefit Apt. 1 1st Floo 10.3006.275 - Rent 78 Benefit Apt. 1 1st Floo 10.3008.275 - Rent 80 Benefit Apt. 1 Basem 10.3008.275 - Rent 80 Benefit Apt. 1 Basem

The Diocese of Rhode Island Analysis of Revenues & Expenses - Detail January to December 2023

Date: 09/15/2023 Time: 2:07:37 PM

Accounts	2014 A	2015 A	2016 A	2017 A	2018 A	2019 A	2020 A	2021 A	2022 A	2023 B	2024 B
10 3000 275 - Pent 80 Benefit Ant 3 1st Elr	C	c	c	c	C	c	8 005	8 128	8 256	798 8	0848
10.3003.27.3 - 1.011.00 Donofft Apt A 2010 Elt		0 0		0 0	0 0	0 0	0,000	7 726	0,2,0	,,	,,
10.3010.27.3 - Nelli 00 Dellelli Apr. 4 2110 F.1.							4,0,4	062,1	0.00		0 00
10.3011.273 - Relit ou bellelit Apt. 3 Zild Fill 10.3013.375 - Don't 84 Bonofit Apt. 1 Bosom							1,032		926		9,120
10:30 12:27 3 - IVEIR 04 DELIGIR April 1 DaseIII 10 3013 275 - Pent 84 Benefit Ant 2 1st Elr E	o c	0 0	0 0	0 0	0 0	o c	8 532	0 420	8 370	0 007 8	0,200 878 878
10.3013.z73 - Neitt 64 Benefit Apt z 1st Fill F 10.3015.275 - Rent 84 Benefit Ant 4 2nd Flo		0 0	0 0			0 0	13 220	0,420	12 420	12 900	3,070 11 196
10.3013.273 - Itelit 34 Benefit Apt. 1 End 1 Basem	0 C	0 0		0 0	0 0	0 0	6,000	6,000	6,000	6,000	900
10.3017.275 - Rent 88 Benefit Apt. 2 1st Flr	0 0	0 0	0	0	0 0	0 0	10.357	10.181	1,105	000,	2,844
10.3018.275 - Rent 88 Benefit Apt. 3 1st Flr	0	0	0	0	0	0	10,676	11.929	11.373	12.024	7.896
10.3019.275 - Rent 88 Benefit Apt. 4 2nd Flr	0	0	0	0	0	0	5,150	6,757	4,473	0	0
10.3020.275 - Rent 88 Benefit Apt. 5 2nd Flr	0	0	0	0	0	0	784	0	0	0	0
12.3017.313 - Advent Coventry Income	150	789	1,196	2,729	3,079	4,788	829	2,062	0	0	0
12.3050.313 - Rent Mobile Station/Epiphany	19,895	19,895	19,895	19,895	19,905	3,316	0	0	0	0	0
12.3051.313 - Advent House Rent	0	11,000	12,000	12,000	12,000	12,000	11,000	11,000	1,000	0	0
12.3052.313 - Advent Church Rent	0	6,850	10,200	11,375	8,100	1,840	0	0	0	0	0
12.3055.313 - Beloved House Rent	0	0	0	4,950	10,800	10,800	10,800	10,800	0	0	12,000
12.3057.313 - Beloved Rent	0	0	0	0	0	36	130	0	0	0	0
12.3230.313 - Property Insurance Claim	23,375	0	0	0	0	0	4,042	9,816	0	0	0
16.3082.360 - Property Insurance Claim	0	0	0	0	0	1.800	0	17,287	0	0	0
18.3050.440 - Beautiful Day Rent	0	0	0	0	0	0	0	22,600	33.900	33.900	33.900
18.3051.440 - Westbay Community Action R	0	0	0	0	0	0	0	82,250	1,101,566	0	731,940
Total MISSION PROPERTY INCOME	172.032	166.029	172.246	112.463	132.222	117.300	252.355	307.815	1.279.526	180.890	931.411
MISC/OTHER	•	•	•		•	•	•	•			•
01.3080.130 - Misc Revenue	932	1,051	0	0	317	939	20	0	0	0	0
01.3080.210 - Misc Revenue	2,968	100	0	547	0	0	32	0	242	0	0
01.3080.415 - Misc Revenue	1,508	463	647	487	200	346	351,170	67,193	40,088	0	0
01.3080.465 - Misc Revenue	2,500	0	14,500	0	0	0	0	0	0	0	0
01.3231.210 - Short Term Disability Claim	0	9,456	0	0	0	0	0	0	0	0	0
04.3080.108 - Misc Revenue	10,026	9,818	8,893	19,104	24,453	15,227	17,848	13,596	1,332	13,597	0
08.3061.143 - Grants from DIT FD1801	3,900	0	4,540	0	0	0	0	0	0	0	0
09.3110.241 - Salary Recovery, Eleanor Slat	11,436	11,651	11,652	0	0	0	0	0	0	0	0
10.3080.275 - Misc Revenue	0	0	0	0	0	0	50,792	10	0	0	0
11.3080.310 - Misc Revenue	0	0	0	0	3,015	1,175	0	0	0	0	0
22.3181.463 - Altar Guild Income	10,188	0	0	0	0	0	0	0	0	0	0
23.3100.462 - Misc Income	0	0	0	0	0	0	0	183	484	150	0
24.3080.695 - Misc Revenue	0	0	0	0	4	0	0	0	0	0	0
25.3080.042 - Misc Revenue	92	0	0	0	0	0	0	0	0	0	0
25.3081.042 - Short Term Disability Claim	0	8,047	0	0	0	0	0	0	0	0	0
Total MISC/OTHER	43,549	40,587	40,233	20,138	27,989	17,687	419,891	80,983	42,147	13,747	0
Deactivated Accounts											
01.3110.130 - Salary Recovery (Good Shep	0	0	19,519	0	0	0	0	0	0	0	0
01.3110.320 - Salary Recovery San Jorge	22,000	0	7,668	0	0	0	0	0	0	0	0
01.3180.220 - YAM - Cathedral	45	0	20	0	1,507	0	0	0	0	0	0
14.3110.316 - Salary Recovery JDH	34,653	41,402	23,068	0	0	0	0	0	0	0	0
14.3191.316 - Intern Fellowships JDH	11,760	11,668	6,229	0	0	0	0	0	0	0	0
25.3110.042 - Development (Appt Recovery)	0	0	21,409	0	0	0	0	0	0	0	0
Total Deactivated Accounts	68,458	53,070	77,913	0	1,507	0	0	0	0	0	0
Total Revenues	3.905.949	4.145.634	4.173.127	4.034.348	3.851.292	3.994.102	4.278.975	4.004.613	4.991.079	4.072.220	4.814.796
11								7 1 2. 1.			

The Diocese of Rhode Island Analysis of Revenues & Expenses - Detail January to December 2023

Date: 09/15/2023 Time: 2:07:38 PM

2024 B	209,098	15,000	(6,700)	103,500	27,047 1.148	9,560	009	3,087	1.317	0	18,819	0 00	22,002	1,824	0	1,440	2,000	554,982	0	8,944	5,800	2,000	1,800	2,750	000.	7,300	1,440	525	0	15,000	-	56,559		0	27,000	1,600	100,000	1,200 15,000
2023 B	199,264	18,500	(4,200)	104,986	16,591 1,440	10,903	219	2,482	744	14,561	9,127	23,814 13.280	13,280	1,216	(40,801)	1,080	1,000	513,266	4.000	8,944	5,800	2,000	1,800	2,613	253	7,302	1,440	471	0	15,000	150			0	27,000	1,692	89,280	15,000
2022 A	199,273	11,600	(4,200)	103,716	17,018 887	6,165	464	2,264	746	14,561	9,603	12 734	1.394	1,214	0	1,080	374	509,690	3.427	7,236	7,006	3,328	1,609	1,13/	0,2,0	6,833	743	922	0	2,546	1/5	47,640	•	420	19,171	2,446	74,210	1,514
2021 A	350,321	6,392	(6,916)	31,273	20,382	5,250	210	2,595	1.031	13,867	13,855	21,953 10,666	1 394	1,822	0	1,440	1,019	486,127	874	8,886	5,564	835	1,674	2,959	323	6,224	815	029	0	12,994	2 0	50,134		1,689	15,880	1,155	44,525	1,833
2020 A	291,504	1,000	(4,200)	0 !	15,975 76	9,274	36	1,424	1.015	14,047	15,532	20,946	1 425	1,743	0	1,410	463	390,800	1.267	8,860	2,167	1,889	1,955	2,113	3,430	5,652	2,160	289	139	1,251	31	38,448		0	0	234	928,7	330 6,296
2019 A	340,462	16,700	(4,200)	0	20,416 1.278	10,495	517	2,954	804	12,742	11,650	20,203	1,471	1,134	0	1,080	573	451,819	3.361	4,040	7,524	3,656	1,096	3,099	0,50	6,745	3,983	295	941	83,279	2,884	136,836	A.	0	27,000	1,648	83,063	793 17,644
2018 A	316,509	14,500	(3,800)	0	18,978 1.109	7,765	616	2,733	784	11,842	11,203	19, 142	1 250	1,088	0	1,080	1,021	418,785	3.265	3,377	7,296	2,678	3,079	2,155	1.372	6,762	966	456	0	22,124	3,778	67,726	•	0	26,286	2,556	72,518	486 28,417
2017 A	292,807	12,000	(3,816)	0 0 0	17,853 918	8,440	206	2,861	722	9,673	10,070	11,962	1 179	1,029	0	1,050	474	385,885	3,425	3,526	11,301	2,530	1,895	4,543	145	6,453	2,439	216	158	12,329	124	56.097	•	0	23,896	2,189	980,87	000 14,241
2016 A	232,694	13,400	(9,044)	0	14,020 1.025	9,352	750	2,875	638	11,876	9,104	21,028 18,284	1 159	1,008	0	1,080	1,340	330,843	118	5,108	9,714	3,332	3,418	2,598	4,778	14,300	371	426	216	14,318	0 200	67.177		0	24,424	1,834	73,139	978 13,384
2015 A	228,021	11,260	(1,800)	6,000	13,678 861	10,511	632	2,775	602	12,110	8,491	19,848	1 139	988	0	096	782	334,329	2.808	5,048	8,748	2,648	2,891	3,657	400	2,498	287	443	0	24,721	0 0	61,160	•	0	35,854	2,120	83,201	515 10,377
2014 A	226,031	11,658	(13,800)	0	13,978 892	9,817	628	3,313 256	230 483	10,530	6,897	18,900	10,43	948	0	720	425	309,195	1.297	4,502	7,476	4,396	1,476	2,970	220	3,631	96	228	0	12,514	581	45.575		0	38,627	6,745	76,125	601 10,412
Accounts	Expenses DIOCESAN MINISTRIES ECC – EPISCOPAL CONF CENTER Comp & Benefits 01.5010.210 - Salaries	01.5010.212 - Salaries	01.5020.210 - Salary Recovery	01.5030.210 - Salaries Maintenance	01.5040.210 - Social Security 01.5040.212 - Social Security	01.5050.210 - Workers Compensation	01.5050.212 - Workers Compensation	01.5060.210 - RIUC	01.5080.210 - LTD	01.5090.210 - Pension Clergy	01.5091.210 - Pension Lay	01.5100.210 - Medical Ciergy 01.5101.210 - Medical Lav	01.5110.210 - Medical Eay 01.5110.210 - Dental Clerov	01.5111.210 - Dental Lay	01.5120.210 - WOC Reimbursement	01.5121.210 - Life Insurance Lay	01.5150.210 - Continuing Education	Total Comp & Benefits	Admin Expense 01.5160.210 - Travel & Professional Expens	01.5250.210 - Phone, Cable & Internet	01.5430.210 - Misc Supplies & Expense/Adm	01.5500.210 - Printing & Publicity	01.5510.210 - Postage	01.5520.210 - Office Supplies 01.5520.210 - Bank/Marchant Fees	01.5530.210 - Maint Office Equipment	01.5540.210 - Subs, Books & Dues	01.5611.210 - Computer Software & Maint	01.5612.210 - Website	01.5710.210 - Discretionary Fund	01.5762.210 - Annual Appeal Expense	01.5810.210 - Contingency 01.5810.210 - Bad Debt Expense	Total Admin Expense	Program	01.5711.210 - Pandemic Expense		රා 01.5730.210 - Kitchen Supplies	01.5/40.Z10 - F00d 04.5750.340 - Madical Suscilias	01.5/50.210 - Medical Supplies 01.5760.210 - Program

The Diocese of Rhode Island

Analysis of Revenues & Expenses - Detail	January to December 2023	

Date: 09/15/2023 Time: 2:07:38 PM

01.5760.212 - Program (Do not Use)	3,118	3,308	7,981	0	0	0	0	0	0	0	0
01.5761.210 - Walkway Expense	0 200	828	10 000	0 0	1,976	00	00	00	00	0 0	00
01.5780.212 - CC/Olneyville Expenses	364	0	00,5	11,021	11,645	12,444	5,283	15,027	12,935	12,750	12,572
01.5781.212 - CC/Woonsocket Expenses	770	0 2 600	12.052	13,651	11,308	9,720	0	0 0 274	0	0 000	000
01.3820.210 - Store Inel criangise 01.5821.210 - Store Food	- , - - , - , - , - , - , - , - , - , -	900', O	0,033	3,137	3,999 4,225	5.614	000	0,274	3,200 0	0,000	000,6
01.5831.210 - Meetings & Conferences	139	362	1,086	978	2,263	2,107	1,944	849	1,283	2,100	2,100
I	153,980	151,134	144,879	152,867	165,678	167,211	22,882	98,493	128,643	154,601	164,472
Total ECC – EPISCOPAL CONF CENTER YOUTH, COLLEGE & YOUNG ADULT YOUNG ADULT MINISTRY	508,750	546,623	542,899	594,849	652, 189	755,866	452,130	634,753	685,973	727,866	776,013
06.5764.136 - Young Adult Ministry	0	0	0	0	10,000	4,667	0	0	0	0	0
12.5764.313 - Young Adult Ministry	0 (0 (0 (0 (9,141	10,000	0 (0 (0 (0 (0
13.7067.315 - Young Adult Ministry Support Deactivated YAM	o	0	o	o	17,000	/99'9	o	O	o	o	0
01.5010.220 - Salaries	0	0	0	0	31,393	29.020	0	0	0	0	0
01.5020.220 - Task Force/Salary Recovery	0	0	0	10.698	0	0	0	0	0	0	0
01.5021.220 - CDC Mission /Salary Recovery	0	0	0	0	(13,886)	(6,667)	0	0	0	0	0
01.5022.220 - McSparren Lee/Salary Recov	0	0	0	0	(10,000)	(4,667)	0	0	0	0	0
01.5023.220 - Resource Fund/Salary Recov	0	0	0	0	(5,114)	(10,000)	0	0	0	0	0
01.5050.220 - Workers Compensation	0	0	0	0	0	211	0	0	0	0	0
01.5090.220 - Pension Clergy	0	0	0	0	5,775	5,030	0	0	0	0	0
01.5100.220 - Medical Clergy	0	0	0	0	7,822	6,426	0	0	0	0	0
01.5110.220 - Dental Clergy	0	0	0	0	452	380	0	0	0	0	0
01.5763.220 - Program - Young Adult Ministr	0	0	0	0	0	2,713	0	0	0	0	0
Total Deactivated YAM Deactivated JDH	0	0	0	10,698	16,442	22,446	0	0	0	0	0
12.5761.313 - Jonathan Daniels House	42,154	25,000	41,949	0	0	0	0	0	0	0	0
14.5010.316 - Director Salary	56,360	60,180	30,104	0	0	0	0	0	0	0	0
14.5011.316 - Interns Salary	0	9,347	8,430	0	0	0	0	0	0	0	0
14.5040.316 - Interns Social Security	153	715	645	0	0	0	0	0	0	0	0
14.5050.316 - Director & Interns Workers C	0	533	394	0	0	0	0	0	0	0	0
14.5060.316 - Interns RIUC	44	178	160	0	0	0	0	0	0	0	0
14.5090.316 - Pension Clergy	9,459	10,832	6,119	0	0	0	0	0	0	0	0
14.5100.316 - Medical Clergy	7,574	8,629	4,958	0	0	0	0	0	0	0	0
14.5101.316 - Medical Interns	1,811	5,103	3,867	0	0	0	0	0	0	0	0
14.5110.316 - Dental Clergy	437	494	273	0	0	0	0	0	0	0	0
14.5150.316 - Continuing Education	0	2	26	0	0	0	0	0	0	0	0
14.5160.316 - Travel & Professional Expens	644	1,369	992	0	0	0	0	0	0	0	0
14.5161.316 - Transportation Interns	782	830	0	0	0	0	0	0	0	0	0
14.5230.316 - Gas/Oil	550	1.123	1.237	0	0	0	0	0	0	0	0
14.5240.316 - Electric	178	747	751	0	0	0	0	0	0	0	0
14.5320.316 - Vehicle Expenses	0	0	2,735	0	0	0	0	0	0	0	0
14.5541.316 - Internet	231	739	781	0	0	0	0	0	0	0	0
14.5760.316 - Program	1,772	1,528	1,551	0	0	0	0	0	0	0	0
14.5761.316 - Rent	7,000	14,100	8,800	0	0	0	0	0	0	0	0
14.5762.316 - Furniture & Misc House	968	1,179	122	0	0	0	0	0	0	0	0
14.5763.316 - Retreats	123	0	0	0	0	0	0	0	0	C	0
14 E76E 246 E004 Intomo	7	1								,	

The Diocese of Rhode Island Analysis of Revenues & Expenses - Detail January to December 2023

Date: 09/15/2023 Time: 2:07:38 PM

52,274 4,000 6,200 (20,000) (25,000) 1,882 59,536 (25,000) 4,000 8,000 6,000 6,000 (6,000)27,007 1,000 (23,483)14,810 2024 B 0 25,000 25,000 6,200 52,274 4,000 8,000 6,000 6,000 60,274 133,466 (25,000)24,900 (2,950) 1,000 73,192 4,000 (20,000)2023 B 20,000 17,917 8,260 8,763 8,000 54,771 (8,333) (25,000) 2,499 (6,000)37,917 87,071 (20,000)2022 A 150,509 20,000 20,000 0 23,545 52,274 1,500 8,000 69,515 40,000 15,000) 1,882 1,000 6,000 25,000) 2021 A 0 20,000 20,000 40,000 68,638 160,289 6,000 14,392 22,749 (3,333) 1,834 91,651 2020 A 0 20,000 4,160 69,434 88,514 6,000 43,780 4,734 (20,000)14,158 3,934 (25,000)22,081 2019 A 68,555 141,753 20,000 102,145 0 52,583 8,990 3,305 (25,000)1,000 6,000 2018 A 10,698 10,138 3,413 8,000 71,413 20,000 (20,000) 4,000 10,574 75,012 25,000) 1,179 21,652 2017 A 44,000 15,000 6,000 113,895 113,895 59,000 114,327 11,000 11,902 184,797 8,890 157,815 28,565 43.489 99,149 2016 A 10,000 12,120 6,000 8,000 5,000 1,365 69,842 90,773 5,860 45,000 55,000 0000 145,228 2015 A 132,318 11,419 17,232 9,883 993 345 951 4,000 2,361 24,942 263,786 10,345 67,185 63,438 27,067 27,067 238,844 3,500 7,000 2,445 14,388 6,831 45,202 2014 A 01.5021.320 - Salary Recovery (Shippee Fu 01.5022.320 - Salary Recovery (CDC Missio 12.5763.313 - Hisp Missioner Grant - Ascen 01.5160.320 - Travel & Professional Expens 01.5160.324 - Travel & Professional Expens 13.7022.315 - Hisp Mission Support Transfig 01.5020.320 - Salary Recovery (San Jorge) 12.5762.313 - Hisp Missioner Grant - St. Jor 13.7011.315 - Hisp Mission Support San Jor 13.7012.315 - Hispanic Mission Support As 13.7013.315 - HM Support San Jorge (CDC) 13.5761.315 - Hispanic Ministry Committee 01.5762.146 - Room & Board - Happening 01.5763.146 - Scholarships - Happening Fotal YOUTH, COLLEGE & YOUNG ADULT 01.5050.320 - Workers Compensation 01.5050.324 - Workers Compensation 01.5760.220 - Program - Brown/RISD 01.5120.320 - WOC Reimbursement 01.5760.146 - Program - Happening 01.5150.320 - Continuing Education 01.5150.324 - Continuing Education 01.5023.320 - Episc Charities Grant 01.5760.318 - Hispanic Ministry 01.5760.320 - Ministry Support **Total YOUNG ADULT MINISTRY** 01.5760.324 - Ministry Support 01.5090.320 - Pension Clergy 01.5090.324 - Pension Clergy 01.5100.320 - Medical Clergy 01.5100.324 - Medical Clergy 01.5761.220 - Program - URI 01.5762.220 - Program - RIC 01.5761.345 - Youth Events 01.5110.320 - Dental Clergy 01.5110.324 - Dental Clergy **Fotal COLLEGE MINISTRY** Total Program Expense **Total Deactivated JDH** Total Comp & Benefits **Total HISPANIC MINISTRY** Accounts 01.5010.320 - Salaries 01.5010.324 - Salaries **Total YOUTH MINISTRY** COLLEGE MINISTRY Program Expense Comp & Benefits **HISPANIC MINISTRY YOUTH MINISTRY**

75

CFR - CTR FOR RECONCILIATION

The Diocese of Rhode Island Analysis of Revenues & Expenses - Detail January to December 2023

Accounts	2014 A	2015 A	2016 A	2017 A	2018 A	2019 A	2020 A	2021 A	2022 A	2023 B	2024 B
Comp & Renefits											
23.5010.462 - Salaries	0	0	0	0	0	0	0	32.377	0	26.130	0
23.5030.462 - Extra Salaries	0	0	0	0	0	0	0	1,772	0	0	0
23.5040.462 - Social Security	0	0	0	0	0	0	0	2,449	0	0	0
23.5050.462 - Workers Compensation	0	0	0	0	0	0	0	309	0	0	0
23.5060.462 - RIUC	0 0	0 0	0 0	0 0	0 0	0 0	0 0	505	0 0	0 0	0 0
Z3.5091.46z - Pension								1,007		76 130	
Admin Expense	>	D	Þ	>	D	>	>	03,076	>	20,130	D
23.5761.462 - CFR Expenses	1.641	80.363	0	0	0	0	0	0	0	0	0
23.6000.462 - Office Splys & Computer Exp	0	0	0	0	0	0	0	131	0	0	0
23.6001.462 - Professional Development	0	0	0	0	0	0	0	0	0	250	0
23.6002.462 - Marketing	0	0	0	0	0	0	0	2,360	525	1,250	0
23.6003.462 - Subscriptions & Dues	0 (0 (0 (0 (0 (0 (0 (22	32	250	0
23.5004.462 - Misc Adm Expenses						0 0	0 0	332	669	24/	3,000
23.700 1.462 - Fullulaisilig Evellis 23.7002.462 - Merch/Bank Charges							> C	0 776	0 0	<u> </u>	
23.7002.40z - Mercinbarik Orlanges 23.7003.462 - Consultants	0	0	0	0	0	0	0	6.000	100	0	0
Total Admin Expense	1,641	80,363	0	0	0	0	0	9,121	1,490	2,150	3,000
Program											
23.7000.462 - Tours	0 0	0 0	0 0	0 0	0 0	0 0	0 0	135	0 7 600	400	0 0
ZS./004.402 - IMISC PTOGIAIN EXPENSE								00 20	1,300		
I otal Program		0						183	000,1	400	0 800
I otal CFR – CTR FOR RECONCILIATION CBW – Church Beyond the Walls	1,641	80,363	o	o	D	o	o	48,385	2,990	78,680	3,000
26.5760.317 - Program Expenses	2,364	11,135	32,422	36,210	36,640	43,917	37,110	49,320	45,060	41,430	41,430
Total CBW – Church Beyond the Walls	2,364	11,135	32,422	36,210	36,640	43,917	37,110	49,320	45,060	41,430	41,430
CREATION CARE	((·	(((•	Ć	(
01.5764.220 - Creation Care	0	0 0	0	0	0	0	0 0	0	0 0	15,000	24,000
Total CREATION CARE	0	0	0	0	0	0	0	0	0	15,000	24,000
Total DIOCESAN MINISTRIES	968,449	1,038,640	917,934	831,469	932,727	1,030,154	689,528	922,966	922,544	1,003,142	1,015,953
EPISCOPAL CHARITIES											
Comp & Benefits											
25.5010.042 - Salaries	65,975	65,975	60,029	0	0	32,000	36,637	36,443	37,348	39,140	41,098
25.5020.042 - Salaries & Benefits	0	0	0	105,701	31,303	0 (0 0	0 (0 (0 (0 (
25.5030.042 - Salaries Assistant 25.5034.042 - Director/Consultants	7,331	099,111	17,194		0 55 771	97.840	000 98	000 98	000 98	000 98	36,000
25:303 1:342 - Director/Consumants	4 756	5 004	4 737	0 0	,,,,	27,019	20,000	2 721	2,000	200,000	3,444
25.5050.042 - Workers Compensation	304	300	406	0	0	83	2,7 35	102	133	139	0, 147
25.5060.042 - RIUC	453	468	663	0	0	330	240	320	320	209	338
25.5080.042 - Long Term Disability	416	416	442	0	0	202	224	224	235	235	260
25.5090.042 - Pension Clergy	0	0	0	0	0	4,587	0	0	0	0	0
25.5091.042 - Pension Lay	5,940	5,938	4,846	0	0	1,600	1,828	1,778	1,867	1,956	2,055
25.5100.042 - Medical Clergy	0	0	0	0	0	3,430	0	0	0	0	0
25.5101.042 - Medical Lay	18,900	21,002	22,777	0	0	0	0	0	0	0	0
	0 000	0 0	0 7,	0 (0 0	210	0 (0 0	0 (0 0	0 (
25.5111.042 - Dental Lay	1,089	1,139	1,112	5 (D (0 00	0 0	0	0 000	0 000	0 0
25.5121.042 - Life Insurance Lay	390	360	330	0	0	360	1995	360	390	360	360
Total Comp & Benefits	105,523	112,260	112,535	105,701	87,073	83,196	78,182	77,949	79,120	81,335	83,402

The Diocese of Rhode Island Analysis of Revenues & Expenses - Detail January to December 2023

Date: 09/15/2023 Time: 2:07:39 PM

235,000 43,000 25,000 6,000 11,018 2,210 25,000 37,900 10,000 173,491 2024 B 2,210 6,000 11,018 235,000 20,000 37,900 43,000 165,041 2023 B 45,700 20,000 6,000 20,000 32,500 348,200 8,407 2,071 452,640 66,000 20,000 20,000 6,620 20,000 204,000 2022 A 1,603 198,500 287,850 24,210 4,357 2,041 40,350 3,000 1,500 49,000 388,316 23,931 2021 A 7,499 2,040 7,550 20,000 33,212 20,000 10,000 8,460 15,000 10,000 14,500 284,950 292,500 2020 A 33,907 25,000 28,438 264,985 293,423 6,147 2019 A 57,000 18,045 295,500 352,500 2018 A 581,504 1,504 4,894 432,800 14,117 84,500 348,300 2017 A 1,628 5,659 5,282 1,254 16,745 13,831 3,790 66,000 443,000 10,000 377,000 603,248 21,631 2016 A 21,532 2,235 5,204 15,000 3,686 37,500 601,212 403,700 441,200 19,071 2015 A 34,900 1,901 5,996 10,000 559,717 36,308 8,842 379,747 107 2014 A 25.6050.042 - Endowment Grant (College Min 25.6051.042 - Endowment Grant (City Camp) 25.6052.042 - Endowment Grant (Hispanic Mi 25.6060.042 - Additional Endowment Grants 12.8019.313 - St. David's on-the-Hill Cransto 25.5160.042 - Travel & Professional Expens 12.8054.313 - Church of the Beloved Pasco 25.6990.042 - Allowance Uncollectable A/R 25.5620.042 - New/Replacement Equipment 2.8058.313 - Church of the Good Shepher 25.9500.042 - Susan Hudson Fund Grants 12.8025.313 - St. Luke's Church East Gree 25.5531.042 - Computer Software & Maint 2.8052.313 - St. James North Providence 12.8045.313 - Emmanuel Church Newport 12.8030.313 - St. Mary's East Providence 12.8044.313 - St. Peter's by-the-Sea Narr 12.8051.313 - St. Paul's North Kingstown 12.8036.313 - St. Matthew's Jamestown 12.8043.313 - St. Columba's Middletown 12.8011.313 - St. George's Central Falls 12.8037.313 - St. Augustine's Kingston 12.8012.313 - Holy Spirit, Charlestown 12.8023.313 - Trinity Church Cranston 12.8005.313 - St. Ann's by-the-Sea BI 12.8050.313 - Trinity Church Newport 25.5901.042 - Merchant & Bank Fees 25.6001.042 - Charities NOW Grants 12.8024.313 - Emmanuel Cumberland 12.8038.313 - Christ Church Lincoln 12.8000.313 - Grants (Unallocated) 2.8053.313 - Trinity North Scituate 12.8059.313 - St. Luke's Pawtucket 12.8061.313 - St. Paul's Pawtucket 12.8004.313 - Sts Matthew & Mark 12.8006.313 - St. Michael's Bristol 12.8047.313 - St. John's Newport 25.5430.042 - Charities Expense 2.8001.313 - St. Thomas Alton 12.8017.313 - Advent Coventry 25.6000.042 - Annual Grants 12.5760.313 - Misc Expense Total EPISCOPAL CHARITIES 25.5761.042 - Campaign 25.5650.042 - Meetings Accounts **Total Admin Expense ORF Grants (Capital) Total Grants** Grants

The Diocese of Rhode Island Analysis of Revenues & Expenses - Detail January to December 2023

Date: 09/15/2023 Time: 2:07:39 PM

	Accounts	2014 A	2015 A	2016 A	2017 A	2018 A	2019 A	2020 A	2021 A	2022 A	2023 B	2024 B
	12.8065.313 - St. Paul's Portsmouth	10,000	0	6,500	0	0	0	0	0	0	0	0
	12.8066.313 - All Saints Church Providence	0	0	0	0	0	0	0	2,049	0	0	0
	12.8067.313 - Cathedral of St. John Provide 12.8074.313 - Redeemer Providence	o c	o c	10,000	o c	0 650	o c	o c	o c	o c	o c	o c
	12.8076.313 - St. Peter's & St. Andrew's Pro	0	0	0	12,678	30,000	0	3,000	950	14,500	0	0
	12.8078.313 - St. Mark's Riverside	1,494	0	0	0	0	0	0	0	0	0	0
	12.8080.313 - Church of the Epiphany Rumf	0	0	0	0	0	0	0	20,566	0	0	0
	12.8081.313 - St. John the Divine Saunders	0	0	0	0	0	0	0	932	0	0	0
	12.8082.313 - Holy Trinity Tiverton	0	0	0	0	0	0	0	3,000	0	0	0
	12.8083.313 - Church of the Ascension Wak	0	0	0	0	0	0	5,000	1,148	0	0	0
	12.8086.313 - All Saints Warwick	0	0	0	0	10,000	0	0	1,084	0 (0	0
	12.8088.313 - St. Barnabas Warwick	0 0	0 0	26,926	0 0	0 0	0 0	0 147	389	0 0	0 0	0 0
	12.8089.313 - St. Mark's warwick	0 0		10,000	0 0		0 0	8,715	419	0 0		0 0
	12.8093.313 - Christ Church Westerly	-		0 0	0 530	0 2	0 253	0 0	7,962	0 0	0 0	O
	12.9000.313 - Mobile Station Land	0 0			3,570	0,468	5,752					0 0
	12.9001.313 - Beloved Hillin Shop & Food F	0	0	0	0	0	2,40 0	17.952	0	0	0	0
ď	Total DRF Grants (Capital)	77,301	76,230	135,877	999'08	94,877	96,342	182,161	188,228	195,697	172,241	183,491
S	CDC Grants (Program)											
	11.8000.310 - Grants (Unallocated)	18,918	1,500	1,000	0	2,200	5,306	3,768	7,804	0 (27,629	27,629
	11.8006.310 - St. Michael's Bristol	0 (0 (0	0 (0 (3,420	0 0	0 (0 (0 (0 (
	11.8019.310 - St. David's on-the-Hill Cransto	0 0	0 0	3,200	0 0	0 0	5,000	001	0 0	0 0	0 0	0 0
	11.80z4.310 - Emmanuel Cumberland	0 0							1,800			0 0
	11.0055.510 - St. Ifformas Greenville 11.8044.340 - St. Deter's by the Sea Nam							0 2	000,6	0 8		
	11.0044:310 - 0t. 1 ctcl 3 by-tile-0ca Ivail 11.8045-310 - Emmaniel Newn/St Thomas	0 0	0 0	0 0	0 0	6 244	0 0	000,5	0 0	0,50	0 0	0 0
	11.8050.310 - Trinity Newbort	0	13.338	6.737	0	0,2,0	0	0	1.800	0	0	0
	11.8053.310 - Trinity North Scituate	0	0	0	0	5,600	0	3,000	1,500	3,574	0	0
	11.8061.310 - St. Paul's Pawtucket	0	0	0	0	0	0	2,000	0	0	0	0
	11.8066.310 - All Saints Providence	0	0	0	0	0	0	200	200	2,000	0	0
	11.8080.310 - Church of the Epiphany Rumf	0	0	0	0	0	0	0	15,566	0	0	0
	11.8082.310 - Holy Trinity Tiverton	0	0	0	0	0	0	0	1,800	0	0	0
	11.8083.310 - Ascension Wakefld/ St J Sa	0	7,500	12,500	9,000	4,000	0	0	0	0	0	0
	11.9000.310 - Misc Expense	0 000	0 0 0	0 000	0 0	0 0	0 0	0 0	0 0	3,826	0 0	0 0
	13.7006.315 - Church Beyond The Walls 13.8000.315 - Grants (Thallocated)	3,332	000,61	000,01	o c	o c	o c	o c	o c	0 200	33 108	33 108
	13.8001.315 - St. Thomas Alton	4.000	0	0	0	0	0	0	0	0	0	0
	13.8005.315 - St. Ann's by the Sea BI	0	0	0	0	0	0	0	0	2,445	0	0
	13.8017.315 - Advent Coventry (Rhythms o	0	6,023	5,734	2,000	0	0	0	0	0	0	0
	13.8030.315 - St. Mary's East Providence	2,000	18,750	13,750	7,500	0	0	0	0	0	0	0
	13.8034.315 - St. Elizabeth's Hope Valley	0	0	0	0	0	0	0	0	2,990	0	0
	13.8037.315 - St. Augustine's Kingstown	7,500	7,500	0	0	0	0	0	200	0	0	0
	13.8040.315 - Holy Cross Middletown	3,512	0 !	0 000	0 (0 (0 (0 (1,829	0 (0 (0 (
	13.8047.315 - St. John's Newport	23,333	16,417	5,833	7000	0 000	0 770	0 67	0 0	0 0	0 0	0 0
	13.8052.315 - St. James North Providence	10,000	006,71	12,500	10,000	5,833	0,142	185				O
78	13.0001.313 - 3t. Faul S Fawtucket					000		000,	0 170	000		
8	13.807.0.3 13 - 3t. Petel s & 3t. Alidlews FIO 13.8094.315 - St. James Woonsocket	0 0	17 000	25,000	15 000	13 000	> C	0 0	24,170 1 925	066) C	0 0
	13.0094.3 13 - 3t. Jailles Woollsocket 13 8299 315 - Grants (Unallocated)	12,000	200,	23,000	2,2,2	2,00	, C) C	0,70,1) C) C) C
	13.9000.315 - Misc Expense	0	0	0	0	, 0	, o	0	9,284	0	, 0	· 0

60,737

2024 B

12,800 9,726 (11,512) 35 1,751 12,356

24,367 21,000

86,844 1,016 7,440 11,000 5,960 20,102

06.5761.136 - Clergy Day (Move to Shippee)

06.5760.136 - Grants

Analysis of Revenues & Expenses - Detail The Diocese of Rhode Island

Date: 09/15/2023

12,800 9,726 (11,512) 35 1,751 12,356 86,844 1,016 7,440 13,597 5,960 20,102 420 0 24,367 21,000 2023 B 17,815 33,426 14,061 11,988 7,018 17,314 1,751 12,080 20,342 2,144 64,102 2022 A 0 25,452 4,846 32,657 71,377 2,000 98,350 2021 A 26 1,751 495 1,500 14,430 65,450 450 11,961 8,000 9,782 13,556 20,692 2020 A 9,170 17,049 1,875 85,572 1,400 14,218 21,597 9,412 12,545 19,867 13,471 2019 A January to December 2023 0 6,247 71,316 1,525 26,503 28,122 17,222 6,067 16,991 11,997 2018 A 46,500 31,651 8,175 48,500 70,158 5,500 2,535 3,166 77,480 1,600 20,527 20,522 11,575 4,606 15,383 2017 A 41 1,618 10,106 29,547 19,783 1,300 24,731 10,150 17,679 96,254 51,256 7,267 2016 A 1,618 15,895 143 25,069 1,000 1,744 6,518 44,045 2,822 3,608 1,994 28,008 12,191 1,633 5,425 2015 A 87,595 41 1,587 5,597 35,538 13,046 8,359 49,848 0 14,120 3,457 896 611 3,045 2014 A 02.5763.106 - Gifts/Donations 02.5771.106 - Scholarships 03.5200.107 - Clergy Grants, Con't Ed, Sabbat **Total Other Outreach Grant Programs** 09.5050.241 - Workers Compensation 03.5540.107 - Subs/Books/Dues 09.5020.241 - Salary Recovery 02.5440.106 - Sub/Books/Dues Other Outreach Grant Programs 04.5760.108 - Misc Expenses 09.5090.241 - Pension Clergy BISHOP'S RESTRICTED/DIRECTED Total CDC Grants (Program) 03.5660.107 - Clergy Day 05.5760.109 - Expenses 01.5760.465 - Program 15.5760.350 - Program Accounts 01.5760.258 - Program 09.5010.241 - Salaries 27.5760.319 - Grants 02.5200.106 - Grants 02.5430.106 - Misc 03.5430.107 - Misc Time: 2:07:39 PM

	ودروا والراق المراق والمراق وا	101,0	•	•	,	•	•	•	•	•	•	•
	06.5762.136 - Clergy Cont Ed (Move to Ship	200	0	0	0	0	0	0	0	0	0	0
	06.5765.136 - Grant Education & Training	0	0	0	0	0	0	0	0	0	11,671	11,671
	06.5766.136 - Grant RISEN	0	0	0	0	0	0	0	0	0	1,350	1,350
	06.5767.136 - Grant Tea Time	0	0	0	0	0	0	0	0	0	820	820
_	Total BISHOP'S RESTRICTED/DIRECTED	112,335	90,155	156,723	162,893	173,994	185,284	130,641	168,679	134,441	194,617	192,020
é	Total GRANTS & GRANT ADMIN	872,486	932,169	1,043,358	941,722	805,556	722,374	743,023	833,533	836,546	952,931	961,584
S	COMPENSATION & BENEFITS											
	01.5010.102 - Salaries	98,300	102,683	102,683	104,637	106,630	108,967	110,683	110,683	115,967	115,970	121,294
	01.5010.104 - Salaries	48,213	49,018	49,018	49,998	50,998	52,171	54,099	67,554	64,077	65,000	68,120
	01.5010.122 - Salaries	100,150	103,170	101,565	107,042	109,048	110,206	107,453	107,260	111,705	111,705	117,067
	01.5010.130 - Salaries	55,144	52,000	56,669	56,705	59,609	30,360	55,958	55,765	40,185	0	0
	01.5010.406 - Salaries	74,603	75,871	75,871	77,388	78,936	80,752	83,152	82,958	86,189	86,189	90,326
	01.5010.407 - Salaries	24,563	23,647	23,424	23,580	12,482	9,270	9,102	7,553	7,505	9,064	000'6
	01.5010.408 - Salaries	40,000	40,680	41,680	52,861	35,000	37,000	38,677	38,484	44,769	50,000	52,400
	01.5010.409 - Salaries	88,154	89,351	88,504	90,118	92,141	98,110	98,755	155,648	238,238	235,339	233,892
	01.5010.410 - Salaries	0	0	0	0	0	0	0	0	82,994	120,000	120,000
	01.5020.130 - Salary & Benefits (Good She	0	0	0	(43,668)	(43,680)	(15,008)	0	0	0	0	0
	01.5020.409 - Salary Recovery	0	0	0	(37,444)	(41,531)	(65,114)	(55,988)	(166,037)	(264,200)	(277,894)	(253,178)
	01.5040.104 - Social Security	4,112	4,168	4,160	4,231	4,307	4,255	4,478	4,931	4,862	4,973	5,211
	01.5040.130 - Social Security	4,099	3,845	2,280	0	0	618	4,154	4,073	2,985	0	0
7	01.5040.406 - Social Security	5,581	5,671	5,664	5,776	5,893	6,018	6,204	6,109	6,419	6,419	6,910
79	01.5040.407 - Social Security	1,872	1,802	1,785	1,796	951	200	684	578	574	969	689
	01.5040.408 - Social Security	2,933	2,979	3,048	3,487	0	0	0	0	0	0	0
	01.5040.409 - Social Security	6,618	6,665	6,490	6,604	6,758	7,187	7,227	11,177	17,313	18,003	17,893
	01.5040.410 - Social Security	0	0	0	0	0	0	0	0	600'9	9,180	9,180

The Diocese of Rhode Island Analysis of Revenues & Expenses - Detail January to December 2023

Date: 09/15/2023 Time: 2:07:40 PM

11 12 12 12 12 12 12 12		Accounts	2014 A	2015 A	2016 A	2017 A	2018 A	2019 A	2020 A	2021 A	2022 A	2023 B	2024 B
control 222 222 137 136 224 236 246 247 247 247 248 249 244													
and Compensation 452 453 424 544 547 171 182 115 151 151 151 151 151 151 151 151 15		01.5050.102 - Workers Compensation	411	208	465	357	325	313	295	308	414	414	433
The compensation of the co		01.5050.104 - Workers Compensation	222	223	222	171	182	150	141	151	250	232	243
Text Compensation 224 444 243 207 175 944 146 243 207 175 146 249 244 240 226 259 259 259 259 259 259 259 259 259 250		01.5050.122 - Workers Compensation	455	453	467	371	324	317	284	298	399	339	418
Transcription 34 345 346 264 264 264 264 264 346 <t< td=""><td></td><td>01.5050.130 - Workers Compensation</td><td>234</td><td>404</td><td>243</td><td>207</td><td>175</td><td>94</td><td>146</td><td>156</td><td>143</td><td>0</td><td>0</td></t<>		01.5050.130 - Workers Compensation	234	404	243	207	175	94	146	156	143	0	0
Text Compensation 167 115 105 72 22 22 32 34 Are Compensation 442 4,945 4,946 4,966 4,967 105 109 109 109 are Compensation 442 4,946 4,966 4,966 4,966 3,920 3,616 3,040 109 109 109 109 are Compensation 4,023 4,186 3,960 </td <td></td> <td>01.5050.406 - Workers Compensation</td> <td>343</td> <td>345</td> <td>344</td> <td>264</td> <td>240</td> <td>232</td> <td>219</td> <td>231</td> <td>308</td> <td>308</td> <td>322</td>		01.5050.406 - Workers Compensation	343	345	344	264	240	232	219	231	308	308	322
res Compensation 184 185 186 186 3 102 105 100 100 134 20 100 100 100 100 100 100 100 100 100		01.5050.407 - Workers Compensation	107	111	105	79	71	(9)	28	20	24	34	32
rest Compensation 442 4484 486 320 361 3224 2794 420 436 389 380 382 379 240 460 380 385 385 385 385 385 385 385 385 385 380 380 380 385 385 380 380 380 385 385 385 380		01.5050.408 - Workers Compensation	184	185	189	162	125	106	100	108	150	178	187
rest Compensation 65 and 65 an		01.5050.409 - Workers Compensation	4,422	4,945	4.866	3.920	3,615	3.924	2.794	2,898	13,482	9.087	10,634
443 418 326 326 329 <td></td> <td>01.5050.410 - Workers Compensation</td> <td>0</td> <td>0</td> <td>0</td> <td>0</td> <td>0</td> <td>0</td> <td>0</td> <td>0</td> <td>288</td> <td>345</td> <td>428</td>		01.5050.410 - Workers Compensation	0	0	0	0	0	0	0	0	288	345	428
483 418 18 72 240 320		01.5060.104 - RIUC	453	403	418	336	322	330	240	450	320	320	320
455 465 476 475 475 476 475 476 475 476 475 476 475 476 477 477 <td></td> <td>01.5060.130 - RIUC</td> <td>873</td> <td>403</td> <td>418</td> <td>0</td> <td>0</td> <td>107</td> <td>240</td> <td>320</td> <td>320</td> <td>0</td> <td>0</td>		01.5060.130 - RIUC	873	403	418	0	0	107	240	320	320	0	0
455 405 416 336 167 130 91 98 198 199 906 906 806 672 644 772 466 986 1476 906 90 9 91 91 324 376 366 1476 906 90 91 91 326 369 376 366 1476 247 328 197 328 476 369 577 369 410 252 256 263 264 566 577 316 376 410 252 256 265 269 576 571 316 410 </td <td></td> <td>01.5060.406 - RIUC</td> <td>453</td> <td>403</td> <td>418</td> <td>336</td> <td>322</td> <td>330</td> <td>240</td> <td>320</td> <td>320</td> <td>321</td> <td>320</td>		01.5060.406 - RIUC	453	403	418	336	322	330	240	320	320	321	320
455 405 416 326 64 772 64 67 76 67 77 67 77 78 <t< td=""><td></td><td>01.5060.407 - RIUC</td><td>453</td><td>403</td><td>418</td><td>336</td><td>167</td><td>130</td><td>9.6</td><td>86</td><td>86</td><td>119</td><td>117</td></t<>		01.5060.407 - RIUC	453	403	418	336	167	130	9.6	86	86	119	117
Part		01 5060 408 - RILIC	453	403	418	336		2	5	8 0	8 0	2	
1,000 1,00		01:0000:400 - MIOO	906	808	928	672	844	722	406	890	1 506	1 176	1 604
State Stat	_	71.3000.409 = 1X10.0	000	999	99	2/0	† C	77.	9	999	320	200	100,-
1, 1, 1, 1, 1, 1, 1, 1, 1, 1, 1, 1, 1,		01.3000.410 - NIOO	200			0 74 0	200	0 00	700	200	320	320	320
19	•	71.3000.104 - L1D	304	900	303	000	787	928	970	397	343	5	824 6
State Stat	_	71.3060.130 - L1D	344	320	197	0 001	707	700	340	340	242	27	0 2
527 538 536 566 560 560 577 1339 1367 sion Clergy 24,75 25,886 586 566 560 577 1339 1367 sion Clergy 24,757 25,886 26,802 26,472 27,233 27,636 20,107 20,107 20,107 sion Clergy 16,277 18,282 19,288 19,689 19,689 19,499 20,107 20,107 20,107 20,107 sion Lay 4,987 5,080 5,080 6,980 6,990 6,770 8,106 9,000 sion Lay 6,718 1,088 5,340 6,300 6,770 4,947 4,516 5,000 20,107 <th< td=""><td>_</td><td>71:3000:400 - E1D 71:5080:408 - LTD</td><td>252</td><td>256</td><td>263</td><td>000</td><td>î C</td><td>9</td><td>5</td><td>5</td><td>7</td><td>- c</td><td>600</td></th<>	_	71:3000:400 - E1D 71:5080:408 - LTD	252	256	263	000	î C	9	5	5	7	- c	600
Column C	_	01:3000:100 TT 000:000 1 TD	502	535	535	202	77.0	280	578	070	1 350	1 357	1 3/10
sion Clergy 24,757 25,783 25,885 26,029 26,472 27,253 27,565 28,317 29,825 29,225 sion Clergy 1,022 1,152 1,152 1,152 1,154 20,029 26,725 27,253 27,665 28,317 29,825 29,025 sion Clergy 0 0 0 1,068 6,306 6,449 5,935 19,149 20,107 20,107 sion Clergy 0 <td>_</td> <td>71.3080.409 - LTD 31.5080.410 - LTD</td> <td>020</td> <td></td> <td></td> <td>7</td> <td>9</td> <td>600</td> <td>5</td> <td>2/8</td> <td>315</td> <td>756</td> <td>756</td>	_	71.3080.409 - LTD 31.5080.410 - LTD	020			7	9	600	5	2/8	315	756	756
5001122 - Peniston Clergy 16,272 16,282 19,626 19,629 19,49 20,107	,	7.:5050:410 E1E	24 757	25 783	25 865	26.036	26 472	27 253	27 655	28 317	20 825	20 825	27 655
5090 130 - Pension Clergy 0, 70 5,778 11,440 11,551 4,056 0,070 6,710 20,10 5090 130 - Pension Clergy 4,967 5,060 5,178 11,440 11,551 4,056 6,770 8,160 9,000 5091 130 - Pension Clergy 4,967 5,060 5,178 1,088 6,300 6,770 4,816 5,070 5091 130 - Pension Clergy 4,967 5,080 2,710 2,048 2,122 1,123 6,930 6,770 4,816 5,070 5091 130 - Pension Lay 6,710 2,048 2,122 1,123 0 4,516 5,030 4,516 5,030 6,490 6,770 9,00 7,757	,	71.3030.102 - 1 ettstoff Clergy 11 5090 122 - Pension Clergy	18.131	18 571	18 282	10,029	10,472	10,648	10 329	10,317	20,023	20,023	21,033
5090 0408 - Pension Clengy 4,987 5,080 1,088 6,340 6,940 6	_	7.30303.122 - 1. crision Cieray 31.5090.130 - Pension Cleray	2,05	5,5	5 178	11 440	11.551	4 059	0,00	<u>.</u>	50, 10	50,101	210,12
5091.104 - Pension Lay 4,987 5,080 5,148 5,237 5,343 5,464 5,897 4,887 5,890 5,890 5,890 5,148 5,237 5,343 5,464 5,897 4,586 5,890 5,000 748 5,000 4,516 5,890 5,000 5,149 5,179 7,787 7,787 7,787 7,787 7,787 7,787 7,787 7,787 7,787 7,787 7,787 7,787 7,787 7,787 7,787 7,787 7,787 7,789 </td <td>,</td> <td>71.5090 408 - Pension Cleray</td> <td>0</td> <td>0</td> <td>) ()</td> <td>1,1168</td> <td>6.300</td> <td>6.840</td> <td>6.950</td> <td>6.770</td> <td>8,160</td> <td>0006</td> <td>9 432</td>	,	71.5090 408 - Pension Cleray	0	0) ()	1,1168	6.300	6.840	6.950	6.770	8,160	0006	9 432
5091 130 - Pension Lay 4,963 4,680 2,778 0 748 5,030 4,940 4,516 7,757 7,752	_	1.5091.104 - Pension Lav	4.987	5.060	5.060	5.148	5,237	5,343	5,464	5.897	4,867	5,850	6,131
6001 40be Pension Lay 6174 6 900 6 7,104 7,268 7,104 7,268 7,104 7,126 7,104 7,126 7,104 7,126 7,104 7,126 7,104 7,126 7,104 7,126 7,104 7,104 7,104 7,107 7,154 7,154	0	7.5091.130 - Pension Lay	4.963	4,680	2.778	0	0	748	5,030	4.940	4.516	0	0
5091 407 - Pension Lay 2,210 2,048 2,108 2,122 1,123 0	U)1.5091.406 - Pension Lay	6,714	606'9	6,828	6,965	7,104	7,268	7,477	7,387	7,757	7,757	8,129
5091 409 - Pension Lay 3,467 3,973 3,751 4,273 0	_	01.5091.407 - Pension Lay	2,210	2,048	2,108	2,122	1,123	0	0	0	0	0	0
5091 409 - Pension Lay 7,934 7,729 7,965 8,126 8,292 8,439 8,740 14,007 19,439 19,388 5010 410 - Pension Lay 10,804 0	_	01.5091.408 - Pension Lay	3,467	3,973	3,751	4,273	0	0	0	0	0	0	0
5091410 - Pension Lay 0	$\overline{}$	11.5091.409 - Pension Lay	7,934	7,729	7,965	8,126	8,292	8,439	8,740	14,007	19,749	19,388	19,170
5100.102 - Medical Clergy 18,900 19,848 21,028 21,652 22,081 22,749 23,545 24,262 24,900 5100.122 - Medical Clergy 0 6,440 9,444 9,444 4,785 22,749 23,545 24,262 24,900 5100.122 - Medical Clergy 0 0 0 0 0 0 1,786 20,001 5100.124 - Medical Clergy 0 0 0 0 0 0 0 1,786 24,900 5100.140 - Medical Clergy 8,215 8,629 9,442 9,414 9,611 9,891 10,239 1,68 0 0 510.140 - Medical Lay 8,215 8,629 9,442 9,414 9,611 9,891 10,539 1,687 10,827 510.1409 - Medical Lay 8,215 8,629 9,414 9,414 9,61 9,891 10,539 1,687 10,849 510.1409 - Medical Lay 8,215 10,754 18,284 18,288 19,202 19,781 1,492	_	11.5091.410 - Pension Lay	0	0	0	0	0	0	0	0	7,165	10,800	10,800
5100.122 - Medical Clergy 0 6,440 9,142 9,414 14,785 22,749 23,545 24,262 24,900 5100.122 - Medical Clergy 0	0	1.5100.102 - Medical Clergy	18,900	19,848	21,028	21,652	21,652	22,081	22,749	23,545	24,262	24,900	27,007
5100.130 - Medical Clergy 0 4,184 9,414 4,699 0	$\overline{}$	01.5100.122 - Medical Clergy	0	6,440	9,142	9,414	9,414	14,785	22,749	23,545	24,262	24,900	27,007
5100.408 - Medical Clergy 0 0 0 0 1,786 0 5100.408 - Medical Clergy 8,215 8,629 9,142 9,414 9,601 9,891 10,239 1,618 0 5101.104 - Medical Lay 8,215 8,629 9,142 9,414 9,611 9,891 10,239 1,687 0 5101.108 - Medical Lay 8,215 8,629 9,142 9,414 9,611 9,891 10,239 10,547 10,827 5101.408 - Medical Lay 8,215 8,629 9,142 9,414 9,61 9,891 10,239 10,547 10,827 5101.408 - Medical Lay 8,215 10,754 18,284 18,828 19,202 19,781 44,023 55,198 54,492 5101.410 - Medical Lay 0 0 0 0 0 0 0 10,077 25,676 5101.42 - Medical Lay 1,389 1,179 1,179 1,179 1,306 1,306 1,306 1,304 1,394 1,394	0	01.5100.130 - Medical Clergy	0	0	4,184	9,414	9,414	4,699	0	0	0	0	0
5.101.104 - Medical Lay 8.215 8.629 9,414 9,414 9,601 9,891 10,239 1,618 10,827 5.101.104 - Medical Lay 8,629 5,344 0 0 1,618 9,891 10,230 8,928 0 5.101.103 - Medical Lay 8,215 8,629 9,142 9,414 0 <	O)1.5100.408 - Medical Clergy	0	0	0	0	0	0	0	0	1,786	0	11,475
S.510.1.30 - Medical Lay S.524	0	11.5101.104 - Medical Lay	8,215	8,629	9,142	9,414	9,414	9,601	9,891	10,239	1,618	10,827	11,475
S.215 8,629 9,142 9,414 9,601 9,891 10,239 10,547 10,827 5.101.406 - Medical Lay 8,215 8,629 9,142 9,414 0	٠ ر	11.5101.130 - Medical Lay	8,900	8,629	5,344	0	0	1,618	9,886	10,230	8,928	0	0 !
5.101.408 - Medical Lay 8,629 9,441 0 <t< td=""><td>0 (</td><td>11.5101.406 - Medical Lay</td><td>8,215</td><td>8,629</td><td>9,142</td><td>9,414</td><td>9,414</td><td>9,601</td><td>9,891</td><td>10,239</td><td>10,547</td><td>10,827</td><td>11,475</td></t<>	0 (11.5101.406 - Medical Lay	8,215	8,629	9,142	9,414	9,414	9,601	9,891	10,239	10,547	10,827	11,475
55/101.409 - Medical Lay 8,215 10,754 18,284 18,828 19,202 19,781 44,023 55,198 54,492 5101.410 - Medical Lay 0 0 0 0 0 0 10,077 25,676 5101.410 - Medical Lay 3,600 3,720 3,960 4,080 4,260 4,440 1,900 0	0)1.5101.408 - Medical Lay	8,215	8,629	9,142	9,414	0	0	0	0	0	0	0
5101.410 - Medical Lay 0 0 0 0 10,077 25,676 5101.425 - Medical Lay 3,500 3,720 3,960 4,080 4,260 4,440 1,900 0 <td>· ·</td> <td>11.5101.409 - Medical Lay</td> <td>8,215</td> <td>10,754</td> <td>18,284</td> <td>18,828</td> <td>18,828</td> <td>19,202</td> <td>19,781</td> <td>44,023</td> <td>55,198</td> <td>54,492</td> <td>58,453</td>	· ·	11.5101.409 - Medical Lay	8,215	10,754	18,284	18,828	18,828	19,202	19,781	44,023	55,198	54,492	58,453
5.101.425 - Medical Lay 3,600 3,720 3,960 4,080 4,260 4,440 1,900 0 <td< td=""><td>٠ ر</td><td>1.5101.410 - Medical Lay</td><td>0</td><td>0</td><td>0</td><td>0</td><td>0</td><td>0</td><td>0</td><td>0</td><td>10,077</td><td>25,676</td><td>27,007</td></td<>	٠ ر	1.5101.410 - Medical Lay	0	0	0	0	0	0	0	0	10,077	25,676	27,007
1,089 1,139 1,179 1,250 1,300 1,375 1,394	J (01.5101.425 - Medical Lay	3,600	3,720	3,960	4,080	4,260	4,440	1,900	0	0	0,00	0 ,
0 369 504 514 844 8/4 1,3/5 1,394 1,	_ `	01.5110.102 - Dental Clergy	1,089	1,139	1,159	1,1/9	1,250	1,306	1,3/5	1,394	1,394	1,394	1,394
0 0 231 514 544 332 0 0 0 0 0 0 0 0 0 0 0 0 0 0 0 0 0 0	_	01.5110.122 - Dental Clergy	0	369	504	514	544	874	1,375	1,394	1,394	1,394	1,394
0 0 0 0 0 0 0 0 0 0 0 0 0 0 0 0 0 0 0	_ `	01.5110.130 - Dental Clergy	0 (0 (231	514	544	332	0 (0 (0 0	0 (0
4/4 494 504 514 544 56/ 598 60/ 103 608 514 494 294 0 0 96 598 607 504 0		01.5110.408 - Dental Ciergy	o į	0 ;	0 :	0 ;	0 :	0 [0 0	0 100	103	0 0	909
514 494 294 0 0 96 598 607	_	01.5111.104 - Dental Lay	4/4	494	504	514	544	799	298	/09	103	809	809
		01.5111.130 - Dental Lay	514	484	787	O	0	96	288	/09	504	О	D

The Diocese of Rhode Island Analysis of Revenues & Expenses - Detail January to December 2023

Date: 09/15/2023 Time: 2:07:40 PM

					Jan	anuary to December 202	ber 2023					
	Accounts	2014 A	2015 A	2016 A	2017 A	2018 A	2019 A	2020 A	2021 A	2022 A	2023 B	2024 B
	01.5111.406 - Dental Lay	474	494	504	514	544	267	598	209	209	809	809
	01.5111.407 - Dental Lay	474	494	504	514	272	0	0	0	0	0	0
	01.5111.408 - Dental Lay	474	494	504	514	0	0	0	0	0	0	0
	01.5111.409 - Dental Lay	474	779	1,008	1,029	1,088	1,134	1,196	2,608	3,216	3,218	2,432
	01.5111.410 - Dental Lay	0 0	0 0	0 0	0 0	0 0	0 0	0 0	0 0	579	1,468	1,394
	01.5120.102 - WOC Reimbursement	0 0	0 0	0 0	0 0	0 0	0 0	0 0	0 0	0 0	(46,883)	(46,883)
	01.5120.122 - WOC Reimbursement		0 0	00	0 0	o c	0 0	0 0	> C	o c	(47,627)	(47,627)
	01.3120.400 - WOO Relinguisement	0	0	0 0 0 0 0	0	0 0 0 0 0	0 0 0 0	0 0 0 0	0 0	0 000	0 000	(20,007)
	01.51z1.104 - Life Insurance Lay	380	360	360	200	200	360 60	360	360	330	900	200
	01.3121.130 - Life IIIsulairee Lay 01 5121 406 - Life Insurance Lay	360	360	360	360	360	360	360	360	360	360	360
	01.5121.408 - Life Insurance Lay	360	360	360	360	9			0	9		0
	01.5121.409 - Life Insurance Lav	720	720	720	720	720	720	720	1.080	1.440	1.440	1.440
	01.5121.410 - Life Insurance Lay	0	0	0	0	0	0	0	0	150	360	360
	01.5150.102 - Continuing Education	325	0	845	0	0	0	0	0	0	0	0
	01.5150.408 - Continuing Education	0	0	53	0	0	0	0	0	0	0	0
	01.5760.437 - Salary Adjustment Pool	0	0	0	0	0	0	0	0	0	51,520	31,815
	03.5010.107 - Salaries	0	0	0	0	19,722	18,576	0	0	006	0	0
	03.5020.107 - Salary Recovery (St. James N	0	0	0	0	(13,148)	0	0	0	0	0	0
	03.5050.107 - Workers Compensation	0	0	0	0	0	0	0	0	3	0	0
	03.5090.107 - Pension Clergy	0	0	0	0	3,645	0	0	0	162	0	0
	03.5100.107 - Medical Clergy	0	0	0	0	5,686	2,607	0	0	0	0	0
	03.5110.107 - Dental Clergy	0	0	0	0	0	332	0	0	0	0	0
	17.5200.435 - Grant to Diocese Clgy Med/De	0	0	0	0	0	0	0	0	0	138,860	138,860
	26.5010.317 - Salaries	0	24,900	0	0	0	0	0	0	0	0	0
	26.5040.317 - Social Security	0	1,905	0	0	0	0	0	0	0	0	0
	26.5050.317 - Workers Compensation	0	126	0	0	0	0	0	0	0	0	0
1	26.5060.317 - RIUC	0	403	0	0	0	0	0	0	0	0	0
Dě	Deactivated Development	c	c	c	16 677	190 20	c	c	c	c	c	c
	01.0010.403 - Salaries	-	-	0 0	10,01	27,004	-	-	0 0	-	0 0	0 0
	01.5010.404 - Salaries	0 0	0 0	0 0	33,000	Ø,705	-	0 0		0 0	-	-
	01.30 10.403 - Salalles	201,10	> 0	> 0	107,17	0 600	0 0				0 0	> 0
	01.5020.403 - Salary Recovery (Eps Charitie	o 0	0 0	0 0	(19,106)	(31,303)	0 0	0 0	0 0	0 0	0 0	-
	01.5020.404 - Salary Recovery (Eps Charitie	o 0	0 0	0 0	(29,640)	(12,132)	0 0	0 0	0 0	0 0	0 0	-
	01.5020.405 - Salary Recovery (Eps Charitie	o 0	0 0	0 0		0 040	0 0	0 0	0 0	0 0	0 0	-
	01.3040.403 - Social Security				0/7/0	2,070						> C
	01.3040.404 - 30cial Security	2 677			2,201	0+0	o c					o c
	01.5050 403 - Workers Compensation	C S	0 0	0 0	88	. 18	0	0 0	0 0	0 0	0	0 0
	01 5050 404 - Workers Compensation	0 0	0 0	0 0	165	24	0 0	0 0	0 0		0 0	o C
	01.5050.405 - Workers Compensation	241	0	0	126	0	0	0	0	0	0	0
	01 5060 403 - RIIIC	: C	0 0	0 0	250	322	· C	0 0	0 0			0 0
	01.5060.404 - RIUC	0	0	0	336	112	0	0	0	0	0	0
	01.5060.405 - RIUC	453	0	0	336	0	0	0	0	0	0	0
	01.5080.403 - LTD	0	0	0	0	142	0	0	0	0	0	0
	01.5080.404 - LTD	0	0	0	208	20	0	0	0	0	0	0
Ω1	01.5080.405 - LTD	0	0	0	477	0	0	0	0	0	0	0
	01.5091.403 - Pension Lay	0	0	0	844	1,353	0	0	0	0	0	0
	01.5091.404 - Pension Lay	0	0	0		789	0	0	0	0	0	0
	01.5091.405 - Pension Lay	4,792	0	0	6,948	0	0	0	0	0	0	0

81

The Diocese of Rhode Island Analysis of Revenues & Expenses - Detail January to December 2023

Date: 09/15/2023 Time: 2:07:40 PM

2024 B	00	0	0	0	0	0	0	0	0	•	> 0		o c	0 0	0	О С	0	0	0	0	959,822	2 004	,00,4	0 0	12 500	267,000	0	9,750	0	4,000	2,000	0	420	0 0	0 200	300,704		0	70,000	53,030	12,000	000'9	1,000	0	400	1,000
2023 B	00	0	0	0	0	0	0	0	0	(0 0		0 0	0 0	0 0	o C	0	0	0	0	932,689	2 004	7,00,4	0 0	12 500	279,901	0	9,750	0	4,000	5,000	0	300	0 0	0 0 0	0.15,400		0	25,000	68,443	12,000	6,000	1,000	0	400	1,000
2022 A	00	0	0	0	0	0	0	0	0	C	0 0		o c	0 0	0 0	0	0	0	0	0	837,207	2 011	, ,	o c	12 500	371,877	0	9,750	3,542	4,000	2,446	0	273	0 0	0 000	400,330		0	9,325	0	17,235	8,135	393	0	45	0
2021 A	00	0	0	0	0	0	0	0	0	C	o 0		o c	0 0	0 0	о С	0	0	0	0	713,018	0000	7,000	259	12 500	315,929	0	9,750	15,972	4,000	957	0	0	0 0	0 264 267	700,100		0	19,700	616	9,583	3,221	473	78	1,019	0
2020 A	00	0	0	0	0	0	0	0	0	c	0 0	o c	o c	0 0	0	0	0	0	0	0	716,756	0000	1,460	,- -	12 500	324,233	15,000	9,750	15,972	4,000	4,075	0	314	0 0	200 520	303,320		39,000	7,675	3,101	8,119	2,163	919	0	335	0
2019 A	00	0	0	0	0	0	0	0	0	c	0 0	0 0	o c	o	0	0 0	0	0	0	0	670,227	1500	10.235	1 964	10,000	336,699	15,000	9,749	15,972	4,000	5,755	0	692	7	1,18/	4 1 2, 7 3 4		1,360	11,600	6,785	20,046	19,009	9//	0	394	0
2018 A	1,592	92	0	270	09	0	0	0	0	d	0 0		o c	0 0	0 0	0 0	0	0	0	0	675,640	1 500	12 271	2.21	5,000	350,256	20,000	9,749	15,972	4,000	159	0	1,252	0 0 0	1,008	423,420		0	12,034	16,807	18,368	7,605	1,400	0	430	0
2017 A	20,245	1,104	1,179	0	300	360	813	84	87,480	700	44,691	2,973	336	9	4.022	5,604	1,179	0	1,247	60,202	843,151	1 500	2,300 8,432	3.084	5,000	379,570	20,000	9,749	15,486	4,000	5,061	1,000	1,941	0 0	189	433,320		0	12,500	11,226	21,543	7,794	443	0	391	0
2016 A	0 0	0	0	0	0	0	0	21,409	21,409	201	58,464 4,206	4,200	203 418	368	5.262	7,618	1,159	360	2,026	80,147	851,306	1 500	7 701	2 594	5,000	383,911	21,000	9,749	15,486	4,000	3,351	0	1,184	0 7	1,00,1	427,117		0	11,030	11,591	17,388	7,385	3,694	0	477	0
2015 A	0 0	0	0	0	0	0	0	0	0	7000	73,080	0,440	332 403	460	6.577	8,629	1,139	360	2,612	99,040	856,769	1 500	7 078	2,719	5,000	395,132	16,000	9,749	15,486	0	822	0	479	598	3,234	437,010		0	3,875	17,238	18,092	7,983	7,062	0	331	0
2014 A	3.713	0	491	0	0	0	0	0	65,128	1	73,080	336	330 453	460	6.577	8.215	1,089	360	2,439	98,465	873,610	1 500	7,300	1,004	5,000	432,551	16,000	9,749	15,486	0	0	0	445	595	2,310	49.1,294		0	2,584	16,846	21,140	7,269	4,083	0	280	0
Accounts	01.5101.404 - Medical Lay 01.5101.405 - Medical Lav	01.5111.404 - Dental Lay	01.5111.405 - Dental Lay	01.5121.403 - Life Insurance	01.5121.404 - Life Insurance	01.5121.405 - Life Insurance Lay	01.5160.405 - Travel & Professional Expens	01.5760.405 - Development Office	Total Deactivated Development	Deactivated Canon for Programs	01.5010.134 - Salaries	01.3040.134 - 30clal 3eculity	01.3030.134 - Wolkels Compensation 01.5060.134 - RILIC	01 5080 134 - I TD	01 5091 134 - Pension I av	01.5101.134 - Medical Lay	01.5111.134 - Dental Lay	01.5121.134 - Life Insurance Lay	01.5160.134 - Travel & Professional Expens	Total Deactivated Canon for Programs	Total COMPENSATION & BENEFITS	GOVERNANCE 01 5162 102 - Lambeth Conference	01.5102.102 - Lambert Comercine 01.5430.160 - Andio & Supplies	01.3430.100 - Addio & Supplies 01.5651.160 - Meals	01 5760 148 - Denuties	01.5760.215 - Episcopal Church Assessmen	01.5760.260 - RI State Council of Churches	01.5760.265 - Synod Assessment	01.5760.470 - Bishop Search Process	01.5761.148 - EYE/Youth	01.5761.160 - Program/Speaker	01.5761.260 - RI Interfaith Power & Light	01.5762.420 - Council, Finance Standing, P&	01.5765.420 - 2015 Task Force	U1.3769.420 - Other Meetings	DIOCESAN PROGRAM & ADMIN	Admin Expense	01.5030.122 - Consultants	01.5030.130 - Consultant & Freelancers	01.5030.406 - Consultant	01.5160.102 - Travel & Professional Expens	01.5160.122 - Travel & Professional	on 5160.130 - Travel & Professional Expens	01.5160.408 - Travel & Professional Expens	01.5160.409 - Travel & Professional Expens	01.5160.410 - Travel & Professional Expens

The Diocese of Rhode Island Analysis of Revenues & Expenses - Detail January to December 2023

Date: 09/15/2023 Time: 2:07:40 PM

2024 B	8,224 13,492 0	1,350	4,054 788	0 161	336	4,463 2,657	4,922 6,245	1,431	0	50,000	2,750	500	8,753 1,256	2,000	1,000	200	36,000 8 228	2,443	4,000	4,000	129,821	24,000	20,000	515,226		0	0 000	2007,1	279	0	3,000	0	0	12,000 0
2023 B	8,224 13,492 0 0	1,350	4,054 788	0 161	336	4,463 2,657	4,922 6,245	1,431	0	41,202 8.048	2,750	200	8,753	2,000	1,000	200	32,500 8 228	2,443	029	820	74,591	21,379	00	372,038		0	0 000	2007,1	279	0	3,000	0	0	12,000 0
2022 A	9,714 13,475 0	2,775	2,980 567	147 503	97	2,024 2,947	5,502	681	0	53,571	4,748	0	6,425	2,025	125	240	39,517 4 999	1,500	2,110	1,608	30,973 0	20,960	0 42 445	307,150		0	0 0	421	169	1,175	1,703	0	0	5,345 0
2021 A	7,226 12,881 0	1,400	4,234 757	0 391	99	2,346	5,069	251	0	44,083 10.713	4,748	2,423	6,784 366	535	0	0	57,138 1 462	1,500	1,105	1,916	40,029	19,215	5,720	279,330		0	0	277	2,110	0	0 0	1.005	0	3,380 0
2020 A	6,525 11,314 0	8,175	2,624 509	0 116	1,724	4,337 2,220	4,154	1,065	0	42,027 7.311	2,690	281	9,723	1,954	169	1,152	36,803 12 120	07,120	6,852	3,733	22,333 292,296	20,745	00	572,606		0	0 000	738	134	2	2,290	2.484	0	0 0
2019 A	13,865 12,044 0	9,186	5,703 758	0 53	581	4,700 1,343	5,278	3,208	0	44,312 14.000	449	153	10,370 3 345	0,0	800	380	30,207 13 922	0,352	2,768	0	56,870 0	19,760	0 0	322,949		0	0 00	1,697	451	1,766	4,415	3.330	0	2,821 4,025
2018 A	14,303 10,129 4,664 0	8,334	6,372 791	0 324	392	4,334 1,250	4,567	3,204	0	43,626 8.979	459	85	13,672	2,337	3,926	4,011	18,996 13,342	0,5,0	862	0	31,820 0	18,825	0 0	284,171		0	0 0	1 786	272	∞	3,718	0.888	0	2,781 1,750
2017 A	12,577 9,607 5,071 502	15,686	5,459 911	0 472	172	4,164 1,500	4,692	2,761	0	42,101 9.607	648	5,594	13,894 2 467	0,40	1,250	1,385	13,188	000,02	5,247	0	13,646	18,265	0 0	272,931		113	0 0	1,863	1,505	0	3,180	3.712	0	6,991 2,612
2016 A	10,787 8,589 1,890 2,012	9,515	3,910 891	0 28	150	1,350	4,449	2,564	0	41,355 27.407	899	409	6,907	270	450	5,014	21,063 63	3 0	4,439	0	39,697 0	18,920	0 0	279,304		211	0	2,000	2,2,5	1,472	4,069	1.458	0	6,073 1,500
2015 A	9,529 7,529 0 3,038	2,970	4,047 477	0 150	75	1,200	4,366	2,753	0	35,727 10.302	1,240	752	10,460 2 520	2,320	805	3,436	8,452 0	0	19,347	0	8,264	21,195	00	221,173		210	587	2 303	000;	1,064	5,654	1.583	2,500	1,767 1,739
2014 A	10,983 7,885 0 2,387	7,505	6,971 34	0 533	454	4,274 1,200	4,044	2,099	1,742	17,452 11,100	101	2,158	13,580	009	1,921	3,011	17,164 837	0	3,085	0	8,269 0	19,360	00	212,655		0	469	1,850	755	0	1,714	92 1.229	2,100	0 7,155
Accounts	01.5161.102 - Entertainment/Business Expe 01.5250.415 - Telephone 01.5320.130 - Vehicle Expenses 01.5322.102 - Auto Lease	01.5500.130 - RISEN Magazine 01.5510.415 - Postage	01.5520.415 - Office Supplies 01.5529.415 - Bank/Merchant Fees	01.5530.415 - Interest 01.5540.122 - Subs. Books & Dues	01.5540.130 - Sub, Books, Dues	01.5541.415 - Internet Service	01.5542.415 - Payroll Service 01.5543.415 - Storage Unit	01.5580.415 - Supplies	01.5600.130 - Episcopal Journal/RISEN	01.5600.415 - Computer Software & Maint 01.5610.415 - Equipment Maint & Repair	01.5611.130 - Computer Software & Maint	01.5620.130 - New/Replacement Equipment	01.5620.415 - New/Replacement Equipment	01.5660.122 - Conferences	01.5660.130 - Conferences	01.5660.415 - Conf & Travel (Chancellor)	01.5680.415 - Legal Fees 01.5681.415 - Title IV Costs	01.5682.415 - HR Consulting	01.5761.130 - Website & Advertising	01.5762.130 - Tea Time Theology Expense	01.5810.415 - Contingency 01.5811.415 - DPP Grant	01.5820.415 - Audit	01.5821.415 - Church Accounting Reviews	Total Admin Expense	Formation & Training	01.5650.140 - Meetings	01.5760.140 - Program	01.5760.171 - Program	01.5761.171 - Deacons Expense	01.5761.175 - Safe Church/DiversityTraining	01.5762.140 - Psych Eval/Screening	01.5763.175 - Inew Illitiatives 01.5763.175 - Lituray & Music Events		01.5764.175 - Leadership Training 01.5766.175 - Christian Education (EFM)

The Diocese of Rhode Island Analysis of Revenues & Expenses - Detail January to December 2023

Date: 09/15/2023 Fime: 2:07:41 PM

21,524 16,059 5,500 13,200 3,500 13,500 7,800 7,800 2,800 2,000 2,000 532,905 9,059 585 1,361 3,596 5,893 671 7,021 1,541 4,475 5,083 6,970 7,000 7,376 1,264 1,264 1,852 986 1,284 2,030 2,982 1,598 318 8,545 2024 B 8,545 585 1,361 3,596 5,893 671 7,021 1,541 4,475 5,083 18,816 16,059 5,500 13,200 3,500 13,500 7,800 7,800 2,800 2,000 2,000 2,607 5,253 7,090 8,306 6,312 16,869 11,710 825 1,282 1,275 2,050 2,229 2,111 185 17,679 19,018 389,717 2023 B 17,106 17,771 6,177 12,575 6,964 12,229 4,754 8,568 737 8,813 315,963 2,100 1,738 4,522 9,592 391 7,379 1,634 3,120 3,404 23,585 5,261 6,982 5,680 12,468 10,308 1,228 1,624 1,624 2,261 2,018 2,018 10,628 18,738 10,466 2022 A 6,112 8,610 922 370 4,620 4,725 5,498 4,007 8,782 3,975 3,798 3,706 7,205 7,128 1,423 2,505 3,110 3,606 285,443 3,900 15,747 9,401 3,542 11,966 4,290 38,777 372 39,841 2021 A 000 8,393 17,990 225 1,731 2,168 4,977 756 6,128 1,431 5,020 4,333 84,237 3,340 4,176 3,098 6,062 5,061 1,613 1,399 2,671 2,836 2,768 7,652 580,258 14,493 7,215 2,174 10,516 1,146 10,230 4,075 1,979 723 2,100 2020 A 2,841 000 20,505 343,454 1,330 1,887 7,790 9,604 4,510 16,110 10,104 9,759 10,205 5,173 13,354 16,580 4,725 4,842 2019 A 13,668 7,678 2,600 4,949 4,854 2,825 3,120 9,600 16,452 6,461 15,040 31,563 3,750 11,961 301,445 17,274 2018 A 0 45 2,700 1,718 13,736 14,266 7,592 3,423 21,822 294,753 7,757 14,492 405 1,600 4,896 7,620 1,398 13,983 1,790 3,120 15,148 10,062 8,782 15,780 24,444 2017 A 1,247 38 0 000000000000 3,000 464 1,759 4,887 12,202 3,746 14,339 14,339 550 3,120 11,546 8,673 5,874 14,050 3,140 17,984 9,961 553 22,941 24,567 7,850 84,155 105,585 303,872 2016 A 1,405 11,466 12,014 6,814 18,137 8,898 4,081 2,044 27 3,892 23,369 244,542 1,500 9,615 3,648 1,489 2,226 9,573 4,705 14,856 1,410 12,517 0000000000 80,421 2015 A 71 110 6,296 31,157 21,896 10,167 4,306 12,790 1,367 1,642 3,005 4,399 3,813 4,173 1,144 4,489 101 6,456 6,003 5,396 2,059 7,105 4,398 5,684 4,166 95,599 1,800 243,811 2014 A 13.5763.315 - Learn & Lead (Moved to Train 01.5431.210 - Misc Supplies & Expense/Main 01.5440.210 - Maintenance & Repairs/Projec 21.5761.460 - St Philip Cemetery Fund Expe 01.5360.210 - New/Replacement Equipment 01.5450.210 - Major Repairs/Improvements 01.5430.415 - Misc Supplies & Expense 01.5770.140 - Discernment Program **Total DIOCESAN PROGRAM & ADMIN** 01.5320.415 - Vehicle Expenses 10.5242.275 - Electric 80 Benefit 01.5320.210 - Vehicle Expenses 01.5480.415 - Dumpster Service 01.5480.210 - Contract Services 10.5239.275 - Electric 62 Benefit 10.5240.275 - Electric 74 Benefit 10.5241.275 - Electric 78 Benefit 10.5243.275 - Electric 84 Benefit 10.5244.275 - Electric 88 Benefit 01.5490.415 - Annex Expenses 01.5482.415 - Building Cleaning 10.5259.275 - Water 62 Benefit 11.5760.310 - Misc. Expenses 01.5261.415 - Sewer Use Fee 10.5223.275 - Oil 84 Benefit 10.5224.275 - Oil 88 Benefit 10.5219.275 - Oil 62 Benefit 10.5220.275 - Oil 74 Benefit 10.5221.275 - Oil 78 Benefit 10.5222.275 - Oil 80 Benefit 01.5481.210 - Hydroponics Total Formation & Training 01.5210.415 - Insurance 01.5240.415 - Electricity 01.5210.210 - Insurance 01.5310.415 - Grounds 01.5240.210 - Electricity 01.5310.210 - Grounds Accounts Total DIO HOUSE/ANNEX 01.5481.415 - Alarm 01.5260.415 - Water 01.5230.415 - Gas 01.5230.210 - Gas 01.5220.415 - Oil 01.5220.210 - Oil **MISSION PROPERTIES** DIO HOUSE/ANNEX **EDWARDS HOMES** Total ECC 84

The Diocese of Rhode Island Analysis of Revenues & Expenses - Detail January to December 2023

Date: 09/15/2023 Time: 2:07:41 PM

Accounts	2014 A	2015 A	2016 A	2017	A 2	2018 A	2019 A	2020 A	2021 A	2022 A	2023 B	2024 B
10.5260.275 - Water 74 Benefit		0	0	0	0	0	0	303	334	234	249	250
10 5261 275 - Water 78 Benefit		0	C	C	C	C	C	373	375	268	361	282
40 F0F0 70F 1M/0+0 00 00 00 00 00 00 00 00 00 00 00 00				, ,		• •		426	202	000	100	1001
10.3202.273 - Water 60 Berrell		.	.	> (o (O	> (0.04	070	600	070	0.54
10.5263.275 - Water 84 Benefit		o	0	0	0	0	0	1,488	2,093	1,922	1,792	1,800
10.5264.275 - Water 88 Benefit		0	0	0	0	0	0	1,362	2,167	1,971	1,841	1,548
10.5279.275 - Sewer 62 Benefit		0	0	0	0	0	0	0	0	243	185	364
10.5280.275 - Sewer 74 Benefit		0	0	0	0	0	0	694	665	527	385	466
10.5281.275 - Sewer 78 Benefit		0	0	0	0	0	0	1.046	982	703	610	710
10 5282 275 - Sewer 80 Benefit			o C	o C) C	0 0	0 0	1 539	1 619	1 274	1 275	1 202
10.3202.213 - Sewel 00 Bellelli 10 5383 375 Sewer 84 Benefit			o c	o c	o c	0 0	0 0	1,265	1,019	1,27,4	088	1,02
10.3263.273 - Sewel 04 Bellelli		.	0 0	> 0	0 0	> 0	> 0	1,303	4,00,0	1,230	000	, - 1, - 1, - 1, -
10.3284.2/3 - Sewer 88 benefit	i	0 (0 (0 '	0 (0 (0 '	040	218	947	929	380
10.5300.275 - Maintenance 62 Benefit	nefit	0	0	0	0	0	0	157	157	198	674	2,960
10.5301.275 - Maintenance 74 Benefit	nefit	0	0	0	0	0	0	4,904	27,880	808	1,438	1,000
10.5302.275 - Maintenance 78 Benefit	nefit	0	0	0	0	0	0	3,080	617	2,712	750	2,000
10.5303.275 - Maintenance 80 Benefit	nefit	0	0	0	0	0	0	2.180	803	9,439	3.400	23,297
10 5304 275 - Maintenance 84 Benefit	nefit		o C	o C) C	0 0	0 0	1 111	880	33 964	750	750
10:3004:21 5 - Maintenance 04 Denoit			0 0	o c	o c	o c	o c	04 070	7 100	20,00	24 570	1 576
10.3303.27.3 - Mailliellailce 50 Dei			0 0	> 0	0 0	0 0	0 0	0,4,0,	4, 7	7,007	24,070	0,0,0
10.3400.273 - Bullding Labor		.	.	> (o (0 (O	60,02	12,030	27,032	04,000	40,000
10.5401.275 - Grounds Labor		0	0	0	0	0	0	14,451	13,720	15,247	9,000	15,000
10.5402.275 - Pest Control		0	0	0	0	0	0	1,176	1,432	1,176	1,176	1,176
10.5900.275 - Bank Fees		0	0	0	0	0	0	72	107	54	101	0
10.5901.275 - Misc Expenses		0	0	0	0	0	0	448	78	169	228	100
10.5902.275 - Bookkeeping & Admin Service	nin Service	0	0	0	0	0	0	7,002	7,002	7,002	2,006	7,002
Total EDWARDS HOMES							0	136 976	118 330	168 921	157 530	163 635
GRANT HOUSE		o	o	ò	•)	o ·	5	0			5
07 5000 138 - Salany Allocation	1 800	1 800		1 800	1 800	3 800	A 200	A 200	7 200	1 200	1 200	6 700
07.3020.130 - Galary Allocation	500;- 600;-				7,000	0,000	4,200	4,400	4,200	4,400	4,200	0,100
07.3220.130 - OII	, ,				1,723	2,012	2,400	1,920	020,-	2,013	0,029	6,000
U7.3Z4U.138 - Electricity	ο (·		1/1	422	410	100	044	170	CCC .	080	080	060
07.5250.138 - Telephone			99/	644	843	1,240	1,175	1,460	1,370	1,304	1,216	1,216
07.5360.138 - New/Replacement Equipment				0	0	126	0	0	200	0	150	150
07.5430.138 - Misc Supplies & Expense		875 87	873	1,472	74	10	182	28	572	775	200	200
07.5440.138 - Maintenance & Repairs	airs	0	576	0	10	498	326	8,265	38	0	1,623	1,623
07.5480.138 - Contract Services	#	183 4	434	511	625	138	694	1,789	531	226	200	200
Total GRANT HOUSE	7.130	30 6.130		6 544	5 491	8 945	9,608	18 297	9.651	10.028	12 414	14.914
HALLWORTH HOUSE											Î	
18.5210.440 - Insurance		0	0	0	0	0	0	0	45,107	60,938	45,000	45,000
18.5220.440 - Oil		0	0	0	0	0	0	0	3,582	669	2,500	0
18.5230.440 - Gas		0	0	0	0	0	0	0	34,250	64,380	22,856	55,165
18.5240.440 - Electric		0	0	0	0	0	0	0	32,396	41,898	43,802	43,802
18.5250.440 - Internet, Telephones & TV's	s & TV's	0	0	0	0	0	0	0	10,708	21,742	5,614	27,441
18 5260 440 - Water		0	0	0	0	0	0	0	3,332	4.067	2.578	4.340
18.5261.440 - Sewer		0	0	0	0	0	0	0	9.842	9,877	4,905	12.000
18.5431,440 - Purchase Service - Diocese	Diocese	0	0	0	0	0	0	0	94.253	106,238	106,584	80,000
18.5480.440 - Dumpster Service		0	0	0	0	0	0	0	7,538	6,893	666'9	666.9
18.5481,440 - Fire & Security Alarm	=	0	0	0	0	0	0	0	9,051	16,537	4,992	6.075
_		0	0	0	0	0	0	0	1,500	1,602	2,100	2,100
ജ 18.5610.440 - Maintenance & Repairs	airs	0	0	0	0	0	0	0	70,053	162,480	45,000	256,000
18.5611.440 - Supplies		0	0	0	0	0	0	0	9,152	16,415	1,600	14,741
18 5680 440 - Legal Fees									10,601		1,000	1,000
18 5760 440 - Miscellaneous Expenses	Sesul	o c	o c	o C	o c	0 0	0 0	39 285	5 763	102 183	13.062	13.062
10.00 to 10.					 	 	>	201,00	5		1,000	100,0

The Diocese of Rhode Island Analysis of Revenues & Expenses - Detail January to December 2023

Date: 09/15/2023 Time: 2:07:41 PM

MAY PROVIDED COTAGE	Accounts	2014 A	2015 A	2016 A	2017 A	2018 A	2019 A	2020 A	2021 A	2022 A	2023 B	2024 B
1.0.00 1	TAND UT BOW I NO 1865	c	c	c	c	c	c	30 08	347 426	615 010	308 602	567 705
1. Oil & Propage 2. 89 2. 90 1.511 1.792 2.463 2.164 1.617 1.877 3.835 3.025 1. Oil & Propage 2. 0il & Propage 3. 901 3.00 <t< td=""><td>MAY HOLISE/COTTAGE</td><td>></td><td>•</td><td>o</td><td>0</td><td>Þ</td><td>Þ</td><td>09,200</td><td>047,120</td><td>0.0</td><td>300,392</td><td>301,123</td></t<>	MAY HOLISE/COTTAGE	>	•	o	0	Þ	Þ	09,200	047,120	0.0	300,392	301,123
12. Olg Proporer 13. Olg Proporer 14. Olg Proporer 15. Ol	01.5220.110 - Oil & Propane	2.839	2.308	1,511	1,792	2.453	2.116	1.873	2.077	3,385	3.025	3,025
10. Electricity 2.89 3.01 3.00 3.06 3.06 3.06 3.06 3.06 3.06 3.06 3.06 3.06 3.06 4.66 3.66 3.09 4.07 5.06 4.04 3.06 3.06 3.06 3.06 3.06 3.06 3.06 3.06 3.06 3.06 4.04 3.06 3.06 3.06 3.06 4.04 3.06	01.5220.112 - Oil & Propane	0	0	0	0	0	0	191	1,877	1,663	2,613	2,613
10.2 Electricity 10.2	01.5240.110 - Electricity	2,899	3,301	3,000	3,306	3,892	4,023	4,867	4,502	5,546	6,265	6,265
12.0. The Part Part Part Part Part Part Part Part	01.5240.112 - Electricity	0	0	0	0	0	0	46	548	472	623	623
10. Water Supplies & Expense 68 10 36 0 <t< td=""><td>01.5250.110 - Telephone</td><td>440</td><td>999</td><td>585</td><td>474</td><td>365</td><td>368</td><td>510</td><td>644</td><td>631</td><td>650</td><td>650</td></t<>	01.5250.110 - Telephone	440	999	585	474	365	368	510	644	631	650	650
110 - Winder Supplies & Expense 689 1246 385 387 256 413 410 415 5185 516	01.5250.112 - Internet	0	0	0	0	0	0	0	26	0	0	0
10.0 Miles Expense 689 1246 384 186 1.233 1.001 1.284 1.785 1.665 1.082 1.082 1.084 1.001 1.084 1.001 1.084 1.001 1.084 1.002	01.5260.110 - Water	404	395	387	266	413	420	535	366	379	412	412
11.2 - Miss Supplies & Expense 52.8 3.2 4.0 19.0 10.2 Miss Supplies & Expense 5.6 3.2 4.0 19.0 10.2 Miss Supplies & Expense 5.6 3.2 4.0 1.0 2.1 1.0 2.1 1.0 2.1 1.0 2.1 1.0 2.1 1.0 2.1 1.0	01.5430.110 - Misc Supplies & Expense	689	1,246	384	682	1,233	1,091	2,284	752	546	1,052	1,052
110 - Purchased Service-Diocese 356 3231 1464 5386 4700 5162 6168 7655 7708 8528 110 - Purchased Service-Diocese 356 3231 1464 5386 1778 1746	01.5430.112 - Misc Supplies & Expense	528	353	40	190	30	115	79	318	55	0	0
11.2 Purchased Sewice-Obliscie 1554	01.5431.110 - Purchased Service-Diocese	5,856	3,231	1,464	5,386	4,700	5,062	6,688	7,655	7,708	8,528	8,528
10 - Purchased Sewice-Oubside 19514 20722 30340 15726 11789 16476 11562 11562 116605 118.588 1 1179 116.476 11562 11562 116.605 11700 11	01.5431.112 - Purchased Service-Diocese	936	895	0	1,718	1,788	1,213	1,740	2,140	2,130	2,843	2,843
17.2 Purchased Service-Ouiside 999 1,496 1,595 1,588 4,336 2,194 1,636 1,502 1,002 1,410 1,636 1,503 1,410 1,636 1,503 1,410 1,636 1,503 1,410 1,636 1,503 1,410 1,503	01.5432.110 - Purchased Service-Outside	19,514	20,752	30,340	15,705	11,795	16,476	11,562	18,357	16,605	18,568	15,903
11-0- Repairs & Maintenance 2.990 1445 1455 4155 415 4155 415 4155 415 4155 415 4155 415 415 4155 415	01.5432.112 - Purchased Service-Outside	686	2,790	5,346	1,752	1,588	4,336	2,194	1,960	1,623	1,002	1,002
1- Repairs & Maintenance 696 1,503 1,503 1,503 1,504 1,505 1,5	01.5451.110 - Repairs & Maintenance	2,990	1,495	11,895	488	1,141	1,632	2,122	1,555	1,205	3,718	3,718
110 - Avian Fauna Expense 656 473 712 473 390 427 669 6208 8124 10572 1010 - Avian Fauna Expense 656 5538 65238	01.5451.112 - Repairs & Maintenance	4,400	5,608	1,503	0	488	0	1,098	0	0	1,410	1,410
11-May Coltage Expenses 9,033 11,827 9,070 5,841 6,076 7,845 7,529 9,060 8,124 10,672 10,000	01.5760.110 - Avian Fauna Expense	969	473	712	473	390	427	604	236	0	748	748
USECOTTAGE 55,215 56,339 66,238 38,072 36,352 45,124 43,922 52,124 50,073 62,129 7,579 MSETT CHURCH 4457 8,624 5,549 11,213 9,483 6,143 8,447 5,833 7,579 0 800 - Forgunds 1,760 1,680 1,666 1,580 0 0 6,000 269 8,00 800 - Program 1,760 1,680 1,665 1,280 0 0 6,000 269 8,00 800 - Program 1,760 1,680 1,665 1,280 0 6,143 8,417 5,833 7,579 8,00 800 - Bad Debts Expense 5,217 1,218 1,280 22,333 6,143 4,13,763 806,808 1,062,214 7,509 8,100 800 - Bad Debts Expense 3,560 3,900 4,540 4,862 3,900 3,923 5,143 7,600 1,062,214 7,600 1,500 1,600 1,600 1,600 1,6	01.5761.110 - May Cottage Expenses	9,033	11,827	9,070	5,841	6,076	7,845	7,529	9,080	8,124	10,672	10,672
AMSEIN CHOUNDING 4,457 8,624 5,957 5,549 11,213 9,493 6,143 8,447 5,833 7,579 800- Frogram 1,760 1,680 1,680 1,686 1,685 1,590 0	Total MAY HOUSE/COTTAGE	52,215	55,339	66,238	38,072	36,352	42,124	43,922	52,124	50,073	62,129	59,464
RAGANISET 4,57 8,024 3,597 1,213 9,493 0,143 8,447 3,633 7,579 800 - Undindensation 1,760 1,686 1,590 0 0 65,000 269 8,100 7,579 800 - Maintenance 0 0 1,410 1,686 1,590 0 65,000 269 8,100 1,579 800 - Maintenance 1,760 1,410 1,665 1,290 0 65,000 269 8,100 1,579	OLD NAKKAGANSETT CHUKCH	7	0	1		0.70	0	0			1	1
RAGANSETT CHURCH 1,780 1,680 1,685 1,685 1,685 1,685 1,685 1,689 1,689 1,689 1,689 1,689 1,689 1,689 1,689 1,689 1,689 1,689 1,689 1,689 1,689 1,689 1,689 1,689 1,689 1,699	16.5310.360 - Grounds	4,45/	8,624	7,95	5,549	11,213	9,493	6,143	8,447	5,833	6/5//	6/5//
SGD. Maintenance B C C Maintenance C C C C C C C C C C C C C C C C C C C	16.5760.360 - Program	1,760	1,680	1,608	1,665	1,590	0	0	0	0	0	0
RAGANNSETT CHUNCH 6,217 10,394 8,975 7,214 12,803 22,393 6,143 73,447 6,102 15,679 1 PRODERTIES 256,253 245,172 274,496 276,958 276,958 276,958 304,410 413,763 806,808 1,062,214 780,948 1,062,	16.5771.360 - Maintenance	0	0	1,410	0	0	12,900	0	62,000	269	8,100	8,100
PROPERTIES 256,253 245,172 274,496 276,958 283,495 304,410 413,763 806,808 1,062,214 780,948 1,062,214 780,948 1,062,214 780,948 1,062,214 780,948 1,062,214 780,948 1,062,214 780,948 1,062,214 780,948 1,062,214 780,948 1,062,214 780,948 1,062,214 780,948 1,062,214 780,948 1,062,214 1,062,214 1,062,214 1,062,01	Total OLD NARRAGANSETT CHURCH	6,217	10,304	8,975	7,214	12,803	22,393	6,143	73,447	6,102	15,679	15,679
05- Bad Debts Expense 3,986 9,719 0 9,223 7,044 6,149 3,929 5,429 6,000 43- Program 3,500 3,900 4,540 4,862 3,900 3,625 3,750 3,750 4,450 3,944 43- Program 3,500 4,540 4,862 3,900 52,273 46,048 37,266 3,325 4,450 3,944 35- Medical Clergy 34,600 4,540 4,560 5,273 46,048 37,266 3,325 3,920 0 35- Miscellaneous 997 6,000 0	Total MISSION PROPERTIES MISC/OTHER	256,253	245,172	274,496	276,958	283,495	304,410	413,763	806,808	1,062,214	780,948	1,052,884
4.5 Program 3,500 3,900 4,862 3,900 3,825 3,750 4,750 4,950 4.5 Program 3,500 3,900 4,862 3,900 3,825 3,750 4,450 3,944 4.5 Program 34,860 43,872 44,539 49,608 52,273 46,048 37,266 3,750 4,550 3,940 3.5 - Miscellaneous 997 6,000 0	01 5760 005 - Bad Dehts Expense	3.986	C	9 7 19	C	9 223	7 044	6 149	3 929	5 429	9 000	6 000
35 - Medical Clergy 34,860 43,872 44,539 49,608 52,273 46,048 37,266 33,825 3,920 0 35 - Miscellaneous 997 6,000 0 1,500 0	08 5760 143 - Program	3.500	3.900	4.540	4.862	3.900	3.825	3.750	3,750	4.450	3.944	3,944
35 - Miscellaneous 450 (miscellaneous)	17.5100.435 - Medical Cleray	34,860	43.872	44,539	49,608	52,273	46.048	37,266	33,825	3,920	C	C O
35 - Pension - S. Kirby 1,000 0<	17 5430 435 - Miscellaneous	266	0009	C	1.500	193	O O	C	O C	O C	o C	o C
445 - Expenses	17.7005.435 - Pension - S. Kirbv	1.000	0	0	0	0	0	0	0	0	0	0
45 - A/R St. Mary's Home for Child 0 0 78 0	20.5760.445 - Expenses	0	0	0	31.432	0	0	0	67.077	0	7.304	7.304
45 - Bank Fees 0 0 0 0 65 0	20.5761.445 - A/R St. Mary's Home for Child	0	0	0	0	0	78	0	0	0	0	0
160 - W. Greene Trust 101,224 0<	20.5762.445 - Bank Fees	0	0	0	0	0	0	65	0	0	0	0
163 - Altar Guild Expenses 65 - Altar Guild Expenses 114 0 2,000 2,000 2,000 0 </td <td>21.9500.460 - W. Greene Trust</td> <td>101,224</td> <td>0</td>	21.9500.460 - W. Greene Trust	101,224	0	0	0	0	0	0	0	0	0	0
195 - F. Barbour Memorial Fund 1,600 0 0 2,000 2,000 2,000 0<	22.5761.463 - Altar Guild Expenses	92	114	0	0	0	0	0	0	0	0	0
995 - Charles W. Groton Scholarshi 425	24.9500.695 - F. Barbour Memorial Fund	1,600	0	0	2,000	2,000	2,000	0	0	0	0	0
HER 147,657 53,886 58,798 89,403 67,589 58,995 47,730 108,581 13,799 17,248 3,853,560 3,823,996 3,906,880 3,732,975 3,489,880 3,542,367 3,580,578 4,031,716 4,394,672 4,390,130	24.9501.695 - Charles W. Groton Scholarshi	425	0	0	0	0	0	200	0	0	0	0
3,853,560 3,828,996 3,906,880 3,732,975 3,489,880 3,542,367 3,580,578 4,031,716 4,394,672 4,390,130	Total MISC/OTHER	147,657	53,886	58,798	89,403	62,589	58,995	47,730	108,581	13,799	17,248	17,248
	Total Expenses	3,853,560	3,828,996	3,906,880	3,732,975	3,489,880	3,542,367	3,580,578	4,031,716	4,394,672	4,390,130	4,841,100

(26,304)

(317,910)

596,407

(27,103)

698,397

451,735

361,412

301,374

266,246

316,638

52,389

Net Total

The Diocese of Rhode Island Analysis of Revenues & Expenses - Detail January to December 2023

Date: 09/15/2023 Fime: 2:07:41 PM

25,000 10,672 70,000 13,500 20.000 2024 B 11,671 20,000 10,672 70,000 20,000 2023 B (35,509)(280,954) (1,186) (4,970) (9,595) (1,456) (353,739) (54,046) (661,971) (17,664) (286,859) 20,000 (2,265)(19,403)383,303 (79,183)421,540) (69,711) 779,301) (60,588 150,177 2022 A 20,000 33,007 392,205 25,543 12,134 70,738 46,026 2021 A 165,739 120,619 298 2,149 4,037 630 121,642 23,369 343,472 177,427 25,796 979 11,814 64,282 20,000 2020 A 156,386 36,780 20,000 47,921 525 (7,507)2019 A 20,000 46,464 284,953) (34, 138)(34,680)(73,070)190,447 134,645 148,858 (26,853)(69,823)2018 A 2,155 (4,380) 20,000 130,915 90,896 26,271 249,466 206,437 27,263 31,331 95,841 2017 A (132) (33) (3,212) (1,216) (10,590) 25,000 70,000 (7,781) 1,658 2,090 (2,366) (187)(8,627) (5,939) (2,150)(761)1,081) (3,310) (51) 2016 A 11,827 70,000 00 (12,149) (100,559) (509) 1,913 (86,165) (60,582) 1,619) 15,445) 30,000 111,827 (327) (42,201) 12,401) (33,060)36,683 (14,398)16,567) (37 30,176 2015 A 9,033 70,000 27,067 12,000 27,067 30,000 75,167 50,690 923 (2) 393 532 115 4,338 4,273 6,362 4,842 1,667 29,716 (7,085) 12,406 9,407 151 4,181 (59) 1,626 6,045 2,777 26,613 9,726 2014 A 01.3082.130 - McSparren-Lee Grant (RISEN) 01.3210.324 - Diocesan Resource Fund Gran 01.3214.320 - Diocesan Resource Fund Gran 01.3083.130 - McSparren-Lee Grant (Tea Ti 01.3810.415 - Gain(Loss) Sale of Equipment 01.3800.102 - Unrealized Gain(Loss) Invest 01.3800.122 - Unrealized Gain(Loss) Invest 01.3800.415 - Unrealized Gain(Loss) Invest 01.3800.465 - Unrealized Gain(Loss) Invest 02.3800.106 - Unrealized Gain(Loss) Invest 03.3079.107 - Gain (Loss) Sale DIT 03.3800.107 - Unrealized Gain(Loss) Invest 04.3800.108 - Unrealized Gain (Loss) Inves 07.3800.138 - Unrealized Gain(Loss) Invest 08.3800.143 - Unrealized Gain(Loss) Invest 01.3800.110 - Unrealized Gain(Loss) Invest 01.3800.130 - Unrealized Gain(Loss) Invest 01.3800.140 - Unrealized Gain(Loss) Invest 01.3800.175 - Unrealized Gain(Loss) Invest 01.3800.210 - Unrealized Gain(Loss) Invest 01.3800.220 - Unrealized Gain(Loss) Invest 05.3800.109 - Unrealized Gain(Loss) Invest 06.3800.136 - Unrealized Gain(Loss) Invest 07.3079.138 - Gain(Loss) Sale DIT 10.3800.275 - Unrealized Gain(Loss) Invest 11.3800.310 - Unrealized Gain(Loss) Invest 12.3800.313 - Unrealized Gain(Loss) Invest 12.3810.313 - Gain(Loss) Sale of Property 01.3211.212 - Annual Appeal Grant to City 01.3810.210 - Gain(Loss) Sale of Vehicle 01.3810.102 - Gain(Loss) Sale of Vehicle 02.3210.106 - Episcopal Charities Grant 01.3191.112 - Grants from May House 12.3079.313 - Gain(Loss) DIT FD0599 01.3079.210 - Gain(Loss) Investment 01.3100.175 - McSparren-Lee Grant Total INTERNAL TRANSFERS (EXCLUDE) 01.3100.220 - Episc Charities Grant 01.3212.212 - Episc Charities Grant 02.3079.106 - Gain(Loss) Sale DIT 08.3079.143 - Gain(Loss) Sale DIT 11.3079.310 - Gain(Loss) Sale DIT 13.3079.315 - Gain(Loss) Sale DIT 01.3210.210 - Charities Grant ECC 01.3079.102 - Gain(Loss) Sale DIT 01.3079.415 - Gain(Loss) Sale DIT 01.3213.320 - Mission Dept Grant INTERNAL TRANSFERS (EXCLUDE) Accounts Non-Operating Revenue **GAINS (LOSSES)**

87

The Diocese of Rhode Island Analysis of Revenues & Expenses - Detail January to December 2023

Date: 09/15/2023 Time: 2:07:42 PM

Accounts	2014 A	2015 A	2016 A	2017 A	2018 A	2019 A	2020 A	2021 A	2022 A	2023 B	2024 B
13.3800.315 - Unrealized Gain(Loss) Invest	20,969	(61,879)	(11,513)	113,625	(119,090)	162,923	107,499	153,319	(252,384)	0	0
15.3079.350 - Gain(Loss) Sale DIT	0	0	789	0	0	0	0	0	0	0	0
15.3800.350 - Unrealized Gain(Loss) Invest	3,667	(10,838)	(1,973)	22,594	(23,562)	33,036	22,850	32,487	(54,407)	0	0
16.3079.360 - Gain(Loss) Sale DIT	0	0	0	0	0	245	62	12,106	0	0	0
16.3800.360 - Unrealized Gain(Loss) Invest	5,839	(17,388)	(1,568)	38,453	(40,437)	54,652	36,357	50,608	(87,209)	0	0
17.3800.435 - Unrealize Gain(Loss)Invest(S	38,933	(116,332)	(10,003)	259,812	(273,506)	379,788	256,447	363,909	(610,965)	0	0
18.3079.440 - Gain(Loss) Sale DIT	0	0	0	0	0	0	8,395	44,373	0	0	0
18.3800.440 - Unrealized Gain(Loss) Invest	17,273	(31,294)	(2,525)	72,895	(78,728)	110,917	(21,280)	27,224	(41,972)	244,226	(46,517)
19.3810.441 - Gain(Loss) Sale of Property	0	0	0	0	0	0	0	228,442	209,810	0	0
19.4501.441 - Mission Properties	569,300	4,074,800	(6,186)	775,600	0	0	0	0	0	2,669	2,669
20.3079.445 - Gain(Loss) Sale DIT	14,493	7,466	131	0	0	0	0	55,962	0	0	0
20.3800.445 - Unrealized Gain(Loss) Invest	5,989	(42,588)	(4,459)	124,425	(137,745)	199,962	141,715	183,950	(344,831)	0	0
20.3810.445 - Gain(Loss) Sale of Property	0	(10,654)	0	0	0	0	0	0	0	0	0
21.3079.460 - Gain(Loss) Sale DIT	320	61	51	270	148	0	164	405	0	0	0
21.3800.460 - Unrealized Gain(Loss) Invest	2,190	(7,248)	(283)	15,786	(17,088)	23,710	16,049	22,269	(35,814)	0	0
24.3079.695 - Gain(Loss) Sale DIT	194	0	0	486	447	470	93	0	0	0	0
24.3800.695 - Unrealized Gain(Loss) Invest	17,063	(43,947)	(4,340)	94,965	(97,863)	131,595	86,630	121,208	(198,376)	(3,713)	(3,713)
25.3800.042 - Unrealized Gain(Loss) Invest	73,748	(207,977)	(20,814)	449,525	(459,483)	629,341	400,658	566,294	(1,018,224)	0	0
Total GAINS (LOSSES)	959,792	2,878,732	(114,692)	3,428,219	(2,786,848)	3,994,360	2,685,100	3,942,545	(6,230,137)	243,182	(47,561)
ADDITIONS TO INVESTIGATION OF THE COLUMN THE	7	070		7	1	Ċ	•	0	•	c	•
01.4500.122 - DII Additions - The Canon Fu	150	1,246	400	9/9	1/5	20	0	3,000	0	0	0
01.4500.140 - DIT Additions - S. Martin Educ	0	200	0	0	0	0	0	0	0	0	0
01.4500.210 - DIT Additions - ECC	2,655	42,475	35,555	33,171	63,963	101,885	82,195	504,555	202,394	0	0
01.4500.415 - DIT Additions - Administration	0	297	0	30,852	0	0	0	0	0	0	0
01.4502.210 - ECC Capital Gifts	0	0	0	0	0	0	0	0	87,916	0	0
08.4500.143 - DIT Additions - Sacred Music	0	0	0	84,085	0	0	0	0	0	0	0
10.4500.275 - Additions to DIT	0	0	0	0	0	567,406	31,500	0	0	0	0
12.4500.313 - DIT Additions - Diocese Reso	25,812	40,764	71,308	4,016	4,850	679,302	5,132	11,535	6,911	0	0
16.4500.360 - DIT Additions - ONC	0	0	1,000	0	25	1,000	15,000	0	0	0	0
18.4500.440 - Additions To DIT	0	0	0	0	0	0	132,750	0	0	0	0
20.4500.445 - DIT Additions - Revolving Loa	20,000	0	0	0	0	0	0	0	0	0	0
24.4500.695 - DIT Additions - Parish Funds	2,000	0	0	0	0	0	0	0	0	0	0
25.4500.042 - DIT Additions - Eps Charities	21,250	10,825	0	0	0	0	4,500	0	0	0	0
Total ADDITIONS TO INVEST/RESERVES	104,867	96,108	108,263	152,798	69,013	1,349,643	271,077	519,090	297,221	0	0
Total Non-Operating Revenue	1,239,827	3,086,667	97,641	3,676,858	(2,617,405)	5,449,085	3,053,706	4,561,896	(5,800,374)	383,725	91,611
"											

The Diocese of Rhode Island Analysis of Revenues & Expenses - Detail January to December 2023

Date: 09/15/2023 Time: 2:07:42 PM

Accounts	2014 A	2015 A	2016 A	2017 A	2018 A	2019 A	2020 A	2021 A	2022 A	2023 B	2024 B
Non-Operating Expenses DEPRECIATION											
01.5321.102 - Mobile Equip/Depr Expense	0	0	2,950	5,899	5,899	5,738	7,543	7,543	7,543	7,543	3,771
01.5321.210 - Depr Expense/Vehicle	986	986	1,275	2,481	2,904	2,411	1,495	169	5,532	5,532	5,532
01.5321.415 - Depr Expense/Vehicle	0	0	0	0	0	0	2,766	5,532	0	0	0
01.5621.110 - Depr Expense/Equipment	206	1,012	1,012	1,012	1,012	1,012	1,012	1,012	1,012	1,012	1,012
01.5621.210 - Depr Expense/Equipment	1,978	2,344	2,710	4,162	4,586	3,998	4,173	4,346	2,969	1,591	1,591
01.5621.415 - Depr Expense/New Equipment	7,288	9,368	10,668	11,859	12,576	11,844	11,844	8,759	6,008	2,280	2,280
01.6981.110 - Depr Expense Land & Bldg	13,832	15,399	15,399	12,095	8,792	8,792	8,792	8,792	8,792	8,792	11,457
01.6981.112 - Depr Expense Land & Bldg	2,181	2,181	2,181	2,181	2,181	2,181	2,181	2,181	2,181	2,181	2,181
01.6981.210 - Depr Exp Land & Bldgs ECC	7,635	4,423	4,907	5,354	6,125	7,349	8,195	10,207	13,397	12,861	14,575
01.6981.214 - Depr Expense Building	7,605	7,605	7,605	7,605	7,605	7,605	7,605	7,605	7,605	7,605	7,605
01.6981.415 - Depr Expense Land & Bldgs	29,115	30,111	30,248	30,385	29,711	30,344	30,978	29,226	16,287	5,100	000'9
07.6981.138 - Depr Exp Bldg Improvements	1,102	1,685	1,685	1,685	1,685	1,425	1,165	1,590	2,015	2,015	0
10.5403.275 - Depr Expense Land & Blgg	0	0	0	0	0	0	450	1,598	2,295	2,295	2,295
16.6981.360 - Depr Expense Land & Bldg O	0	0	0	0	0	029	1,301	1,874	2,447	1,301	1,301
18.6981.440 - Depr Expense Hallworth Hous	0	0	0	0	0	0	0	0	3,930	3,038	3,038
19.6981.441 - Depr Expense Building	5,330	4,510	3,691	3,691	3,691	3,691	3,691	3,691	2,669	2,669	2,669
19.6982.441 - Depr Exp Bldgs HH	10,990	10,990	10,990	10,791	7,713	0	0	0	0	0	0
Total DEPRECIATION	88,547	90,614	95,320	99,199	94,479	87,040	93,189	94,123	84,682	65,815	65,307
Total Non-Operating Expenses	88,547	90,614	95,320	99,199	94,479	87,040	93,189	94,123	84,682	65,815	65,307

0

(5,288,649)

4,440,671

3,658,914

5,813,780

(2,350,473)

3,879,032

268,568

3,312,691

1,203,669

Net Operating Total

APPENDIX III

FINANCIAL STATEMENTS

December 31, 2022 with summarized comparative financial information as of and for the year ended December 31, 2021

WITH INDEPENDENT AUDITOR'S REPORT

TABLE OF CONTENTS

	Page No.
INDEPENDENT AUDITOR'S REPORT	3 - 4
STATEMENT OF FINANCIAL POSITION	
December 31, 2022 with comparative financial	
information for December 31, 2021	5
STATEMENT OF ACTIVITIES	
For the year ended December 31, 2022 with summarized comparative	
financial information for the year ended December 31, 2021	6
STATEMENT OF FUNCTIONAL EXPENSES	
For the year ended December 31, 2022 with summarized comparative	
financial information for the year ended December 31, 2021	. 7
STATEMENT OF CASH FLOWS	
For the year ended December 31, 2022 with comparative	
financial information for the year ended December 31, 2021	8
NOTES TO FINANCIAL STATEMENTS	
December 31, 2022 with summarized comparative financial information	
as of and for the year ended December 31, 2021	9 - 25

CAMPANA, SARZA & TATEWOSIAN, LLP

CERTIFIED PUBLIC ACCOUNTANTS 300 METRO CENTER BLVD., SUITE 225 WARWICK. RI 02886

> TELEPHONE: 401-773-7873 FAX: 401-773-7875

MEMBER AMERICAN INSTITUTE OF CERTIFIED PUBLIC ACCOUNTANTS

INDEPENDENT AUDITOR'S REPORT

To the Diocesan Council of The Diocese of Rhode Island Providence, Rhode Island

Opinion

We have audited the accompanying financial statements of The Diocese of Rhode Island (a nonprofit organization), which comprise the statement of financial position as of December 31, 2022, and the related statements of activities, functional expenses, and cash flows for the year then ended, and the related notes to the financial statements.

In our opinion, the financial statements referred to above present fairly, in all material respects, the financial position of The Diocese of Rhode Island as of December 31, 2022, and the changes in its net assets and its cash flows for the year then ended in accordance with accounting principles generally accepted in the United States of America.

Basis for Opinion

We conducted our audit in accordance with auditing standards generally accepted in the United States of America. Our responsibilities under those standards are further described in the Auditor's Responsibilities for the Audit of the Financial Statements section of our report. We are required to be independent of The Diocese of Rhode Island and to meet our other ethical responsibilities in accordance with the relevant ethical requirements relating to our audit. We believe that the audit evidence we have obtained is sufficient and appropriate to provide a basis for our audit opinion.

Responsibilities of Management for the Financial Statements

Management is responsible for the preparation and fair presentation of the financial statements in accordance with accounting principles generally accepted in the United States of America, and for the design, implementation, and maintenance of internal control relevant to the preparation and fair presentation of financial statements that are free from material misstatement, whether due to fraud or error.

In preparing the financial statements, management is required to evaluate whether there are conditions or events, considered in the aggregate, that raise substantial doubt about The Diocese of Rhode Island's ability to continue as a going concern within one year after the date that the financial statements are available to be issued.

Auditor's Responsibilities for the Audit of the Financial Statements

Our objectives are to obtain reasonable assurance about whether the financial statements as a whole are free from material misstatement, whether due to fraud or error, and to issue an auditor's report that includes our opinion. Reasonable assurance is a high level of assurance but is not absolute assurance and therefore is not a guarantee that an audit conducted in accordance with generally accepted auditing standards will always detect a material misstatement when it exists. The risk of not detecting a material misstatement resulting from fraud is higher than for one resulting from error, as fraud may involve collusion, forgery, intentional omissions, misrepresentations, or the override of internal control. Misstatements, including omissions, are considered material if there is a substantial likelihood that, individually or in the aggregate, they would influence the judgment made by a reasonable user based on the financial statements.

In performing an audit in accordance with generally accepted auditing standards, we:

- Exercise professional judgment and maintain professional skepticism throughout the audit.
- Identify and assess the risks of material misstatement of the financial statements, whether due to fraud or error, and design and perform audit procedures responsive to those risks. Such procedures include examining, on a test basis, evidence regarding the amounts and disclosures in the financial statements.
- Obtain an understanding of internal control relevant to the audit in order to design audit procedures that are appropriate in the circumstances, but not for the purpose of expressing an opinion on the effectiveness of The Diocese of Rhode Island's internal control. Accordingly, no such opinion is expressed.
- Evaluate the appropriateness of accounting policies used and the reasonableness of significant accounting estimates made by management, as well as evaluate the overall presentation of the financial statements.
- Conclude whether, in our judgment, there are conditions or events, considered in the aggregate, that raise substantial doubt about The Diocese of Rhode Island's ability to continue as a going concern for a reasonable period of time.

We are required to communicate with those charged with governance regarding, among other matters, the planned scope and timing of the audit, significant audit findings, and certain internal control related matters that we identified during the audit.

Report on Summarized Comparative Information

m Sz + Itum, Lc/

We have previously audited The Diocese of Rhode Island's 2021 financial statements, and we expressed an unmodified audit opinion on those audited financial statements in our report dated October 13, 2022. In our opinion, the summarized comparative information presented herein as of and for the year ended December 31, 2021, is consistent, in all material respects, with the audited financial statements from which it has been derived.

October 2, 2023

STATEMENT OF FINANCIAL POSITION

December 31, 2022

with comparative financial information for December 31, 2021

ASSETS	2022	<u>2021</u>
CASH AND CASH EQUIVALENTS	\$ 1,264,427	\$ 634,391
RECEIVABLES:		
Apportionment, net	10,132	1,512
Loans	475,154	465,177
Other	411	86,855
Total receivables	485,697	553,544
BENEFICIAL INTEREST IN PERPETUAL TRUSTS	478,625	616,506
ENDOWMENT INVESTMENTS	33,843,280	40,231,710
PROPERTY AND EQUIPMENT, Net	9,416,449	8,707,947
TOTAL ASSETS	\$ 45,488,478	\$ 50,744,098
LIABILITIES AND NET AS	SETS	
ACCOUNTS PAYABLE AND ACCRUED EXPENSES	\$ 362,398	\$ 367,490
NET AGGETG		
NET ASSETS: Without donor restrictions	21 202 140	22 211 020
With donor restrictions	21,303,140 23,822,940	22,211,939 28,164,669
with dollor restrictions	23,022,940	20,104,009
TOTAL NET ASSETS	45,126,080	50,376,608
TOTAL LIABILITIES AND NET ASSETS	\$ 45,488,478	\$ 50,744,098

STATEMENT OF ACTIVITIES

For the year ended December 31, 2022 with summarized comparative financial information for the year ended December 31, 2021

	Without Restric			Vith Donor Restrictions		2022 <u>Total</u>		2021 <u>Total</u>
REVENUE AND OTHER SUPPORT:								
Apportionment	\$ 1,53	39,567	\$	0	\$	1,539,567	\$	1,552,365
Contributions		0		783,682		783,682		1,017,143
Program services revenue	29	7,479		0		297,479		152,333
Interest income		7,680		0		7,680		6,533
Investment returns designated for								
current operations	47	72,065		960,545		1,432,610		1,403,668
Rental income	1,27	70,282		0		1,270,282		305,922
Net assets released from restrictions	1,76	59,445		(1,769,445)		. 0		0
Total operating revenue								
and other support	5,35	6,518		(25,218)	_	5,331,300		4,437,964
EXPENSES:								
Program expenses	3.36	53,217		0		3,363,217		2,965,308
Administration and finance		37,996		0		987,996		879,962
Fundraising and development		88,598		0		38,598		96,476
Total operating expenses		39,811		0		4,389,811		3,941,746
CHANGES IN NET ASSETS BEFORE								
OTHER CHANGES	96	66,707		(25,218)		941,489		496,218
OTHER CHANGES:								
Investment returns (losses) not								
designated for current operations	(2,06	55,913)		(4,216,751)		(6,282,664)		3,779,364
Change in value of beneficial interests			,					
in perpetual trusts		0		(137,880)		(137,880)		59,419
Gain on sale of property	19	90,407		0		190,407		105,670
Center for Reconciliation distribution		0	_	38,120	_	38,120	_	0
Total other changes	(1,87	75,506)		(4,316,511)	_	(6,192,017)		3,944,453
TOTAL CHANGES IN NET ASSETS	(90	08,799)		(4,341,729)		(5,250,528)		4,440,671
NET ASSETS, January 1	22,21	1,939		28,164,669	-	50,376,608		45,935,937
NET ASSETS, December 31	\$ 21,30	03,140	\$	23,822,940	<u>\$</u>	45,126,080	\$	50,376,608

STATEMENT OF FUNCTIONAL EXPENSES

For the year ended December 31, 2022

with summarized comparative financial information for the year ended December 31, 2021

	Prog	Program Service	Adm	Administration	Fundr	Fundraising and	٠	2022		2021 Tetal
	il	- IVIIIISULY		rillalice	DEV	Development		10tal		10141
Compensation	\$	901,690	∽	512,836	⊗	23,136	∽	1,437,662	↔	1,387,444
Congregation grants		442,187		0		0		442,187		548,141
Support to National Church & Province		381,627		0		0		381,627		325,679
Charitable grants to others		261,134		0		0		261,134		283,820
Programs		234,976		0		0		234,976		164,126
Buildings and grounds		929,442		101,078		0		1,030,520		690,174
Depreciation		66,004		23,271		0		89,275		110,862
Office expenses		18,999		69,761		12,117		100,877		87,753
Professional services and bank fees		13,727		248,786		2,072		264,585		197,491
Conferences		43,255		240		0		43,495		19,478
Miscellaneous		2,779		28,714		0		31,493		37,840
Travel		30,148		2,360		0		32,508		16,938
Communications		14,206		950		1,273		16,429		24,176
Education		2,968		0		0		2,968		22,908
Consultants		20,075		0		0		20,075		24,916
	\$	3,363,217	\$	984,996	8	38,598	S	4,389,811	S	3,941,746

gSee accompanying notes to financial statements.

STATEMENT OF CASH FLOWS

For the year ended December 31, 2022

with comparative financial information for the year ended December 31, 2021

		<u>2022</u>		<u>2021</u>
Changes in 12th 22245	\$	(5.250.529)	ď	4 440 671
Changes in net assets Adjustments to reconcile changes in net assets to net	Э	(5,250,528)	\$	4,440,671
cash provided by operating activities:				
Depreciation		89,275		110,862
Realized and unrealized (gains) losses - investments		6,282,664		(3,779,361)
Realized and unrealized (gains) losses - beneficial		0,202,001		(3,777,301)
interest in perpetual trusts		137,880		(59,420)
Realized gain on sale of property and equipment		(190,407)		(105,670)
(Increase) decrease in receivables		67,847		(38,419)
Increase (decrease) in accounts payable and				,
accrued expenses		(5,092)		68,529
Net cash provided by operating activities		1,131,639		637,192
CASH FLOWS FROM INVESTING ACTIVITIES:				
Purchase of property and equipment		(838,532)		(447,279)
Proceeds on sale of property and equipment		231,163		304,083
Additions to investments		(742,550)		(1,891,718)
Withdrawals from investments		848,316		858,760
Net cash used by investing activities		(501,603)		(1,176,154)
NET INCREASE (DECREASE) IN CASH AND				
CASH EQUIVALENTS		630,036		(538,962)
CASH AND CASH EQUIVALENTS, January 1		634,391		1,173,353
CASH AND CASH EQUIVALENTS, December 31	\$	1,264,427	\$	634,391
SUPPLEMENTAL DISCLOSURES OF CASH FLOW INFORM	1AT	ION:		
CASH PAID FOR:				
Interest	\$	0	\$	0
Taxes	•	0	•	0
NON CASH INVESTING ACTIVITIES		0		0

See accompanying notes to financial statements.

NOTES TO FINANCIAL STATEMENTS

December 31, 2022 with summarized comparative financial information as of and for the year ended December 31, 2021

Note 1. PRINCIPAL ACTIVITY AND SIGNIFICANT ACCOUNTING POLICIES

Organization

The Diocese of Rhode Island ("Diocese") is a nonprofit religious corporation established under the laws of the State of Rhode Island. The Diocese is dedicated to establishing, developing, and furthering the mission of The Episcopal Church in Rhode Island.

The Diocese is supported by apportionment amounts received from member parishes, investment income, grants and contributions received from various donors, program related fees, and rental income.

The accompanying financial statements do not include the activities of any of the following funds or entities: The Diocesan Investment Trust; Cathedral of St. John; and the individual parishes and missions within the Diocese.

Comparative Financial Information

The accompanying financial statements include certain prior-year summarized comparative information in total but not by net asset class. Such information does not include sufficient detail to constitute a presentation in conformity with accounting principles generally accepted in the United States of America (GAAP). Accordingly, such information should be read in conjunction with our audited financial statements for the year ended December 31, 2021, from which the summarized information was derived.

Cash Equivalents

The Diocese considers all highly liquid instruments with an original maturity of three months or less, which are neither held for nor restricted by donors for long-term purposes, to be cash and cash equivalents. Cash and highly liquid financial instruments restricted to building projects, endowments that are perpetual in nature, or other long-term purposes are excluded from this definition.

Receivables

Accounts receivable are stated at the amount management expects to collect on outstanding balances. Management determines the allowance for uncollectable accounts receivable based on historical experience, an assessment of economic conditions, and a review of subsequent collections. Balances that are still outstanding after management has used reasonable collection efforts are written off through a charge to the valuation allowance and either a credit to accounts receivable or reclassification as a grant to the church whose debt was relived. The Diocese has established an allowance for uncollectable accounts receivable at December 31, 2022 of \$5,429.

NOTES TO FINANCIAL STATEMENTS

December 31, 2022 with summarized comparative financial information as of and for the year ended December 31, 2021

Property and Equipment

The Diocese records property and equipment additions over \$6,000 at cost, or if donated, at fair value on the date of donation. Missions and other real property in the name of the Diocese at January 1, 1982 were recorded at appraised value. Depreciation and amortization are computed using the straight-line method over the estimated useful lives of the assets ranging from three to thirty years, or in the case of capitalized leased assets or leasehold improvements, the lesser of the useful life of the asset or the lease term. When assets are sold or otherwise disposed of, the cost and related depreciation or amortization are removed from the accounts, and any resulting gain or loss is included in the statement of activities. Costs of maintenance and repairs that do not improve or extend the useful lives of the respective assets are expensed currently.

The Diocese reviews the carrying values of property and equipment for impairment whenever events or circumstances indicate that the carrying value of an asset may not be recoverable from the estimated future cash flows expected to result from its use and eventual disposition. When considered impaired, an impairment loss is recognized to the extent carrying value exceeds the fair value of the asset. There were no indicators of asset impairment during the years ended December 31, 2022 and 2021.

Beneficial Interests in Perpetual Trusts

The Diocese is named as an irrevocable beneficiary of several perpetual trusts held and administered by independent trustees. Perpetual trusts provide for the distribution of the net income of the trusts to the Diocese; however, the Diocese will never receive the assets of the trusts. At the date the Diocese receives notice of a beneficial interest, a contribution with donor restrictions of a perpetual nature is recorded in the statement of activities, and a beneficial interest in perpetual trust is recorded in the statement of financial position at the fair value of the underlying trust assets. Thereafter, beneficial interests in the trusts are reported at the fair value of the trusts' assets in the statement of financial position, with trust distributions and changes in fair value recognized in the statement of activities.

Investments

The Diocese records investment purchases at cost, or if donated, at fair value on the date of donation. Thereafter, investments are reported at their fair values in the statement of financial position. Net investment return/(loss) is reported in the statement of activities and consists of interest and dividend income, realized and unrealized capital gains and losses, less external and direct internal investment expenses. The Diocese's investments are in pooled investment funds held by the Diocesan Investment Trust, a separate non-regulated investment fund organized to provide investment options to the Diocese, its parishes, and other related organizations. The investments in the Diocesan Investment Trust are carried at estimated fair value based principally upon the quoted market prices of the underlying assets of the trust.

NOTES TO FINANCIAL STATEMENTS

December 31, 2022 with summarized comparative financial information as of and for the year ended December 31, 2021

Net Assets

Net assets, revenues, gains, and losses are classified based on the existence or absence of donor or grantor-imposed restrictions. Accordingly, net assets and changes therein are classified and reported as follows:

Net Assets Without Donor Restrictions – These are net assets available for use in general operations and not subject to donor (or certain grantor) restrictions. Over the years, the Diocese has designated certain net assets without donor restrictions, for an operating reserve that functions as an endowment.

Net Assets With Donor Restrictions – These are net assets subject to donor (or certain grantor) restrictions. Some donor restrictions are temporary in nature, such as those that will be met by the passage of time or other events specified by the donor. Other donor restrictions are perpetual in nature, where the donor stipulates that resources be maintained in perpetuity. Donor restrictions are released when a restriction expires, that is, when the stipulated time has elapsed, when the stipulated purpose for which the resource was restricted has been fulfilled, or both.

Revenue and Revenue Recognition

Revenue is recognized when earned. Contributions are recognized when cash, securities or other assets, an unconditional promise to give, or notification of a beneficial interest is received. Conditional promises to give – that is, those with a measurable performance or other barrier and a right of return – are not recognized until the conditions on which they depend have been substantially met. There are no unrecognized contributions at December 31, 2022.

Functional Allocation of Expenses

The costs of program and supporting services activities have been summarized on a functional basis in the statements of activities. The statements of functional expenses present the natural classification detail of expenses by function. Accordingly, certain costs have been allocated among the programs and supporting services benefited.

Income Taxes

The Diocese qualifies as a tax-exempt organization under Section 501(c)(3) of the Internal Revenue Code and, therefore, has no provision for federal income taxes. In addition, the Diocese qualifies for the charitable contribution deduction under Section 170(b)(1)(A).

NOTES TO FINANCIAL STATEMENTS

December 31, 2022 with summarized comparative financial information as of and for the year ended December 31, 2021

Reclassifications

Certain reclassifications of amounts previously reported have been made to the accompanying consolidated financial statements to maintain consistency between periods presented. The reclassifications had no impact on previously reported net assets.

Estimates

The preparation of financial statements in conformity with generally accepted accounting principles requires management to make estimates and assumptions that affect the reported amounts of assets and liabilities at the date of the financial statements and the reported amounts of revenues and expenses during the reporting period. Actual results could differ from those estimates, and those differences could be material.

Financial Instruments and Credit Risk

The Diocese manages deposit concentration risk by placing cash, money market accounts, and certificates of deposit with financial institutions generally considered to be creditworthy. At times, amounts on deposit may exceed insured limits or include uninsured investments in money market mutual funds. To date, no losses have occurred in any of these accounts. Credit risk associated with accounts receivable and promises to give is considered to be limited due to high historical collection rates. Investments are made by diversified investment managers whose performance is monitored by an investment committee. Although the fair values of investments are subject to fluctuation on a year-to-year basis, the investment committee believes that the investment policies and guidelines are prudent for the long-term welfare of the organization.

Date of Management's Review

Subsequent events were evaluated through October 2, 2023, which is the date the financial statements were available to be issued.

Note 2. LIQUIDITY AND AVAILABILITY

Minimum financial assets available for general expenditure, that is, assets without donor or other restrictions limiting their use, within one year of the balance sheet date comprise the following:

		<u>2022</u>		<u>2021</u>
Cash and cash equivalents	\$	650,352	\$	422,144
Accounts receivable		10,543		88,367
Distributions from beneficial interest in perpetual trusts		30,000		24,000
Endowment spending-rate distributions and appropriations	1	<u>,410,000</u>	1	,405,000
	\$ 2	<u>2,100,895</u>	<u>\$ 1</u>	<u>,939,511</u>

NOTES TO FINANCIAL STATEMENTS

December 31, 2022 with summarized comparative financial information as of and for the year ended December 31, 2021

Endowment funds consist of donor-restricted endowments and funds designated by the Diocesan Council as endowments. Income from donor-restricted endowments is restricted for specific purposes, with the exception of the amounts available for general use. Donor-restricted endowment funds are not available for general expenditure.

Diocesan Council-designated endowment of \$11,375,205 is subject to an annual spending rate as described in Note 5. Although spending from this Diocesan Council-designated endowment is not intended in amounts greater than those appropriated for general expenditure as part of the annual budget approval and appropriation, these funds could be made available for spending if necessary.

As part of its liquidity management plan, the Diocese invests cash in excess of daily requirements in short-term investments, certificates of deposit, and money market funds. Occasionally, the Diocese designates a portion of any operating surplus to its operating reserve fund maintained in the Diocesan Investment Trust. This designated portion was \$357,987 in 2022 and \$584,895 in 2021.

Note 3. FAIR VALUE MEASUREMENTS AND DISCLOSURES

The Diocese reports certain assets at fair value in the financial statements. Fair value is the price that would be received to sell an asset or paid to transfer a liability, in an orderly transaction in the asset or liability's principal or most advantageous market at the measurement date under current market conditions, regardless of whether that price is directly observable or estimated using another valuation technique. Inputs used to determine fair value refer broadly to the assumptions that market participants would use in pricing the asset or liability, including assumptions about risk. Inputs may be observable or unobservable. Observable inputs are inputs that reflect the assumptions market participants would use in pricing the asset or liability based on market data obtained from sources independent of the reporting entity. Unobservable inputs are inputs that reflect the reporting entity's own assumptions about the assumptions market participants would use in pricing the asset or liability based on the best information available. A three-tier hierarchy categorizes the inputs as follows:

Level 1 - Quoted prices (unadjusted) in active markets for identical assets or liabilities that Diocesan managers can access at the measurement date.

Level 2 – Inputs other than quoted prices included within Level 1 that are observable for the asset or liability, either directly or indirectly. These include quoted prices for similar assets or liabilities in active markets, quoted prices for identical or similar assets or liabilities in markets that are not active, inputs other than quoted prices that are observable for the asset or liability, and market-corroborated inputs.

Level 3 – Unobservable inputs for the asset or liability. In these situations, Diocesan managers develop inputs using the best information available in the circumstances.

NOTES TO FINANCIAL STATEMENTS

December 31, 2022 with summarized comparative financial information as of and for the year ended December 31, 2021

In some cases, the inputs used to measure the fair value of an asset or a liability might be categorized within different levels of the fair value hierarchy. In those cases, the fair value measurement is categorized in its entirety in the same level of the fair value hierarchy as the lowest level input that is significant to the entire measurement. Assessing the significance of a particular input to entire measurement requires judgment, taking into account factors specific to the asset or liability. The categorization of an asset within the hierarchy is based upon the pricing transparency of the asset and does not necessarily correspond to our assessment of the quality, risk, or liquidity profile of the asset or liability.

The Diocese uses net asset value (NAV) per share, as a practical expedient to estimate the fair values of pooled investment funds, which do not have readily determinable fair values. Investments that are measured at fair value using NAV per share as a practical expedient are not classified in the fair value hierarchy.

The fair values of beneficial interests in perpetual trusts are determined by us using the fair values of trust investments as reported by their trustees.

The following table presents assets measured at fair value on a recurring basis or by using NAV per share as a practical expedient at December 31, 2022:

	·	1 1	T.	1.0	T 12	Investme Measure	ed	ar.	1
	<u>Leve</u>	11	Lev	<u>el 2</u>	Level 3	at NAV	_	10	<u>otal</u>
Beneficial interests Pooled investment funds –	\$	0	\$	0	\$ 478,625	\$	0	\$	478,625
Diocesan Investment Trust		0		0	0	_33,843	,280	_33	3,843,280
Investments at fair value	\$	0	\$	0	<u>\$ 478,625</u>	\$33,843	,280	<u>\$34</u>	<u>1,321,905</u>

The following table presents assets measured at fair value on a recurring basis or by using NAV per share as a practical expedient at December 31, 2021:

	Lev	el 1	Lev	<u>vel 2</u>	Level 3	Investments Measured at NAV		<u>Total</u>
Beneficial interests Pooled investment funds –	\$	0	\$	0	\$ 616,506	\$	0	\$ 616,506
Diocesan Investment Trust		0		0	0	40,231,71	0	40,231,710
Investments at fair value	\$	0	\$	0	\$ 616,506	<u>\$40,231,71</u>	0	\$40,848,216

NOTES TO FINANCIAL STATEMENTS

December 31, 2022 with summarized comparative financial information as of and for the year ended December 31, 2021

A description of the valuation methodologies used for assets measured at fair value follows. There have been no changes to the methodologies used.

- i. Beneficial interests: Valued at the carrying value utilized by the trustee financial institutions.
- ii. Pooled Investment Funds Diocesan Investment Trust (DIT): Valued at the net asset value of shares on last day of the fiscal year, which is the basis for transactions at that date.

The following is a reconciliation of the beginning and ending balance of assets measured at fair value on a recurring basis using significant unobservable inputs (Level 3) for the years ended December 31, 2022 and 2021:

	Beneficial Interests	s in Perpetual Trusts
	<u>2022</u>	<u>2021</u>
Beginning balance	\$ 616,506	\$ 557,086
Investment return, net	(114,874)	80,910
Distributions	(23,007)	(21,490)
Ending balance	<u>\$ 478,625</u>	<u>\$ 616,506</u>

The following table summarizes investments for which fair value is measured using net asset value per share as a practical expedient as of December 31, 2022 and 2021:

December 31, 2022 Pooled investment funds –	Fair Value	Redemption Frequency	Redemption Notice Period
Diocesan Investment Trust	\$33,843,280	Daily	Daily
		Redemption	Redemption
<u>December 31, 2021</u>	Fair Value	Frequency	Notice Period
Pooled investment funds –			
Diocesan Investment Trust	\$40,231,710	Daily	Daily

Pooled Investments are held in the DIT. Funds are invested to provide long-term growth of capital and income. The asset allocation objectives for the DIT in 2022 and 2021 were in the ranges of 40-75% for equities, 25-60% for fixed income, and 0-20% in cash. The portfolio is allocated among several investment managers and holds cash, securities, equities, mutual funds, and alternative investments.

NOTES TO FINANCIAL STATEMENTS

December 31, 2022 with summarized comparative financial information as of and for the year ended December 31, 2021

Note 4. PROPERTY AND EQUIPMENT

Property and equipment consist of the following at December 31, 2022 and 2021:

	<u>2022</u>	<u>2021</u>
Land and buildings	\$ 13,348,645	\$ 12,749,614
Equipment	157,589	157,589
Motor vehicles	199,296	106,054
Total	13,705,530	13,013,257
Less accumulated depreciation	4,289,081	4,305,310
Property and equipment, net	<u>\$ 9,416,449</u>	<u>\$ 8,707,947</u>

Depreciation expense for 2022 and 2021 was \$89,275 and \$110,862 respectively.

Note 5. ENDOWMENT

The Diocese's endowment consists of approximately 100 individual funds established for a variety of purposes, including both donor-restricted endowment funds and funds designated by the Diocese to function as endowments. Net assets associated with endowment funds, including funds designated by the Diocese to function as endowments, are classified and reported based on the existence or absence of donor-imposed restrictions.

Interpretation of Relevant Law

The Diocese has interpreted the Rhode Island Uniform Prudent Management of Institutional Funds Act (UPMIFA) as requiring the preservation of the fair value of the original gift as of the date of the donor-restricted endowment funds, unless there are explicit donor stipulations to the contrary. At December 31, 2022 and 2021, there were no such donor stipulations. As a result of this interpretation, the Diocese retains in perpetuity (a) the original value of initial and subsequent gift amounts donated to the Endowment and (b) any accumulations to the endowment made in accordance with the direction of the applicable donor gift instrument at the time the accumulation is added. Donor-restricted amounts not retained in perpetuity are subject to appropriation for expenditure by the Diocese in a manner consistent with the standard of prudence prescribed by UPMIFA. The Diocese considers the following factors in making a determination to appropriate or accumulate donor-restricted endowment funds:

- The duration and preservation of the fund
- The purposes of the Diocese and the donor-restricted endowment fund
- General economic conditions
- The possible effect of inflation and deflation
- The expected total return from income and the appreciation of investments
- Other resources of the Diocese
- The investment policies of the Diocese

NOTES TO FINANCIAL STATEMENTS

December 31, 2022 with summarized comparative financial information as of and for the year ended December 31, 2021

Net assets comprising true endowment funds and funds designated by the Diocese to function as endowments are invested in the Diocesan Investment Trust and managed by the Diocesan Commission on Investments which functions as the Trust's Board. The classification of net assets in endowment funds are as follows at December 31, 2022 and 2021:

		2022	
	Without Donor Restrictions	With Donor Restriction	
Diocesan Council-designated Endowment funds	\$ 11,375,205	\$ 0	\$ 11,375,205
Donor-restricted endowment funds: Original donor-restricted gift amount required to be maintained in			
perpetuity by donor	0	3,215,191	3,215,191
Accumulated investment gains	0	7,147,442	7,147,442
Term endowment	0	12,105,442	12,105,442
	<u>\$11,375,205</u>	<u>\$ 22,468,075</u>	<u>\$33,843,280</u>
		2021	
	Without Donor	With Donor	r
	Restrictions	Restriction	s <u>Total</u>
Diocesan Council-designated Endowment funds	\$ 13,157,958	\$ 0	\$ 13,157,958
Donor-restricted endowment funds: Original donor-restricted gift amount required to be maintained in			
perpetuity by donor	0	3,215,191	3,215,191
Accumulated investment gains	0	9,046,169	9,046,169
Term endowment	0	14,812,392	14,812,392
	\$ 13,157,958	\$ 27,073,752	\$ 40,231,710

NOTES TO FINANCIAL STATEMENTS

December 31, 2022 with summarized comparative financial information as of and for the year ended December 31, 2021

Funds with Deficiencies

From time to time, certain donor-restricted endowment funds may have fair values less than the amount required to be maintained by donors or by law (underwater endowments). The Diocese has interpreted UPMIFA to permit spending from underwater endowments in accordance with prudent measures required under law. At December 31, 2022 and 2021, there were no funds with fair values less than the amount required to be maintained by donors.

Investment and Spending Policies

The Diocese has adopted investment and spending policies for the endowment that attempt to provide a predictable stream of funding for programs and operations while seeking to maintain the purchasing power of the endowment assets. Over time, long-term rates of return should be equal to an amount sufficient to maintain the purchasing power of the endowment assets, to provide the necessary capital to fund the spending policy, and to cover the costs of managing the endowment investments. To satisfy this long-term rate-of-return objective, the investment portfolio is structured on a total-return approach through which investment returns are achieved through both capital appreciation (realized and unrealized) and current yield (interest and dividends). The Diocese targets a diversified asset allocation to achieve its long-term return objectives within prudent risk constraints.

Each year, the Diocese uses an endowment spending-rate formula to determine the maximum amount to spend from the endowment, including any individual endowments deemed to be underwater. The rate, determined and adjusted from time to time by the Diocese's Commission on Investments, is applied to the average fair value of the endowment investments for the prior sixteen quarters. The normal spending range is 4% to 5% with the objective being to hold the spending rate to no more than 5% over time. In establishing this policy, the Diocese's Commission on Investments considered the long-term expected return on the endowment and set the rate with the objective of maintaining the purchasing power of the endowment over time.

NOTES TO FINANCIAL STATEMENTS

December 31, 2022 with summarized comparative financial information as of and for the year ended December 31, 2021

Changes in endowment net assets for the year ended December 31, 2022 are as follows:

	Without Donor	With Donor	m . 1
	Restrictions	Restrictions	<u>Total</u>
Endowment net assets,			
beginning of the year	\$ 13,157,958	\$ 27,073,752	\$ 40,231,710
Investment return:			
Dividend and interest income	467,160	942,442	1,409,602
Gains (losses)	(2,065,913)	(4,216,751)	(_6,282,664)
Total investment return			
Total investment return	(1,598,753)	(3,274,309)	(4,873,062)
Other changes:			
Contributions	0	202,394	202,394
Transfers to endowment funds	357,987	182,169	540,156
Appropriation of endowment	331,701	102,109	510,150
assets for expenditure	(541,987)	(1,715,931)	(2,257,918)
-			
Total other changes	(184,000)	(1,331,368)	(_1,515,368)
Endowment net assets,			
end of the year	\$ 11,375,205	\$ 22,468,075	\$ 33,843,280
on the year	<u>\$ 11,575,255</u>	<u>\$ 22,100,072</u>	<u>\$\sigma_22,0\;\25,200</u>
Changes in endowment net assets for the year	r ended Decembe	er 31, 2021 are as	s follows:
	W'il (D	W''' D	
	Without Donor	With Donor	m . 1
	Restrictions	Restrictions	<u>Total</u>
Endowment net assets,			

	Without Donor Restrictions	With Donor Restrictions	<u>Total</u>
Endowment net assets,		•	
beginning of the year	<u>\$ 12,082,197</u>	\$ 23,337,193	\$ 35,419,390
·			
Investment return:			
Dividend and interest income	458,337	923,841	1,382,178
Gains (losses)	1,294,632	2,484,732	3,779,364
Total investment return	1,752,969	3,408,573	5,161,542
Other changes:			
Contributions	0	507,555	507,555
Transfers to endowment funds	584,895	799,266	1,384,161
Appropriation of endowment			
assets for expenditure	(1,262,103)	(978,835)	(2,240,938)
Total other changes	(677,208)	327,986	(349,222)
Endowment net assets,			
end of the year	<u>\$ 13,157,958</u>	<u>\$ 27,073,752</u>	<u>\$40,231,710</u>

NOTES TO FINANCIAL STATEMENTS

December 31, 2022 with summarized comparative financial information as of and for the year ended December 31, 2021

Note 6. LOANS RECEIVABLE

The Diocese maintains a revolving loan fund for the purpose of granting loans to parishes and missions in need of financial assistance. The Diocese approved new loans totaling \$149,000 and \$291,429 in 2022 and 2021, respectively, and collected \$139,023 and \$105,589 from repayments of loan principal and interest in 2022 and 2021, respectively. At December 31, 2022, fourteen (14) loans were outstanding totaling \$475,154 and at December 31, 2021 seventeen (17) loans were outstanding totaling \$465,177. Interest is charged on the loan balances at an annual rate ranging from 1.50% to 3.75%. The loans mature at various dates until the year 2029.

In 2020, Diocesan Council authorized a deferral of payments for churches participating in the Revolving Loan Fund from June 2020 through June 2021. The intent of the deferral was simply to assist churches with cash flow by reducing their debt service payments for their Revolving Loan balance during the period most impacted by the COVID pandemic. The terms of the loan payment deferral included no requirement for monthly payments including interest during the deferral period. The term of each loan was extended by one year to match the deferral period so the total residual balance and total interest charged on the loans remained the same. Loan repayments resumed in 2021, and all loans were current at December 31, 2022.

Based on credit worthiness established by the Diocese's review process when granting loans and its experience with the churches maintaining other payments to the Diocese such as their apportionment assessments, the Diocese does not view the Revolving Loan accounts as impaired and does not believe there is any risk of default on the remaining loans.

Note 7. FUNCTIONALIZED EXPENSES

The financial statements report certain categories of expenses that are attributed to more than one program or supporting function. Therefore, expenses require allocation on a reasonable basis that is consistently applied. Compensation costs such as salaries and wages, benefits, and payroll taxes have been allocated on the basis of estimates of time and effort. Depreciation and buildings and grounds expenses have been allocated on the basis of each individual property or building's primary use. Professional services, information technology, communications, and other expenses, have been allocated according to account-level information about the function supported by the expense.

NOTES TO FINANCIAL STATEMENTS

December 31, 2022 with summarized comparative financial information as of and for the year ended December 31, 2021

Note 8. NET ASSETS WITH DONOR RESTRICTIONS

Net assets with donor restrictions consisting of property and investments are restricted for the following purposes at December 31, 2022 and 2021:

Tone wing purposes at 2 common 51, 2022 and 2021.				
		2022		<u>2021</u>
Subject to expenditure for specified purpose:				
Congregational Development	\$	64,218	\$	50,472
Youth and Family		4,213	(141,032)
Outreach and Advocacy		183,858		69,240
Office of the Bishop		163,613		137,187
Custodial		198,173		96,379
		614,075	·	212,246
Endowments:				
Subject to appropriation and expenditure when				
a specified event occurs:				
Congregational Development		1,420,334		1,673,124
Youth and Family		1,396,861	2	2,229,996
Outreach and Advocacy		2,682,022	3	3,207,790
Office of the Bishop		3,454,789	. 4	4,057,719
Custodial		3,151,435		3,643,762
		12,105,441	14	4,812,391
Subject to endowment spending policy				
and appropriation:				
Congregational Development		1,264,709		1,497,025
Youth and Family		76,172		89,684
Outreach and Advocacy		2,752,576		3,258,199
Office of the Bishop		3,692,532	4	4,370,527
Custodial		2,576,645		3,045,926
		10,362,634		2,261,361
Total endowments		22,468,075	_2′	7,073,752
Not subject to spending policy or appropriation:				
Revolving loans		50,000		50,000
Beneficial interests in perpetual trusts:		50,000		30,000
Office of the Bishop		371,182		476,402
Custodial		107,443		140,104
Land:		107,443		140,104
Youth and Family		107,693		107,693
Custodial		107,093		107,093
Custodiai				
	-	740,790		878,671
Total net assets with donor restrictions	<u>\$ 2</u>	23,822,940	\$ 28	3,164,669

NOTES TO FINANCIAL STATEMENTS

December 31, 2022 with summarized comparative financial information as of and for the year ended December 31, 2021

Net assets were released from donor restrictions by incurring expenses satisfying the restricted purposes or by occurrence of other events specified by donors as follows for the years ended December 31, 2022 and 2021:

	<u>2022</u>	<u>2021</u>
Satisfaction of purpose restrictions:		
Congregational Development	\$ 87,067	\$ 57,761
Youth and Family	118,603	189,085
Outreach and Advocacy	96,739	174,983
Office of the Bishop	1,681	5,843
Custodial	2,775	5 0
	306,865	
Distributions from beneficial interests in		
perpetual trusts:		÷
Office of the Bishop	17,325	9,241
Restricted-purpose spending-rate		•
distributions and appropriations:		
Congregational Development	77,729	103,595
Youth and Family	787,364	•
Outreach and Advocacy	226,070	•
Office of the Bishop	265,238	•
Custodial	88,854	•
	1,445,255	
Total net assets released from donor restrictions	<u>\$ 1,769,445</u>	\$ 1,287,144

Note 9. NET ASSETS DESIGNATED BY THE BOARD

Net assets without donor restrictions designated by Diocesan Council consisting of property and investments are restricted for the following purposes at December 31, 2022 and 2021:

		<u>2022</u>		<u>2021</u>
Designated for operating reserve:				
Administration and Finance	\$	413,072	\$	465,177
Custodial		553,408	_	85,937
		966,480	_	551,114
Designated for endowment:				•
Congregational Development		7,927		9,383
Youth and Family		367,824		373,304
Office of the Bishop		50,958		60,318
Administration and finance		9,536,075	1	0,957,317
Custodial	·	1,412,421		1,623,412
	<u>1</u>	11,375,205	_1	3,023,734

NOTES TO FINANCIAL STATEMENTS

December 31, 2022 with summarized comparative financial information as of and for the year ended December 31, 2021

T . 1	•		1	•
Invested	1n	nronerty	and	equipment:
III V CSICU	111	property	ana	equipinent.

Youth and Family	1,564,388	849,167
Office of the Bishop	110,993	130,522
Administration and finance	7,344,152	7,426,631
Custodial	184,751	89,463
	9,204,284	8,495,783
Total net assets designated by the Board	<u>\$ 21,545,969</u>	<u>\$ 22,070,631</u>

Note 10. EMPLOYEE BENEFITS

The Diocese has a defined benefit pension plan covering certain retired lay employees. Benefits are based on years of service and the employee's average earnings for the highest five (5) consecutive years. The Diocese's funding policy is to annually contribute the amount required under the minimum funding standards.

The Diocese participates in a defined contribution plan to cover active lay employees. Contributions are made by the Diocese at a minimum of five percent of an employee's salary to a maximum of nine percent. The Diocese contributed \$55,524 and \$47,866 to this plan in 2022 and 2021, respectively.

The Diocese participates in The Church Pension Fund, a defined benefit plan to cover active clergy. Contributions are 18% of total compensation and require no clergy contribution. The Diocese contributed \$89,676 and \$84,245 to this plan in 2022 and 2021, respectively.

Note 11. CONCENTRATION OF CREDIT RISK

The Diocese maintains its cash in bank deposit accounts which, at times, may exceed the federally insured limit. The accounts are guaranteed by the Federal Deposit Insurance Corporation (FDIC) up to certain limits. The Diocese had approximately \$747,000 and \$182,000 in excess of the FDIC insured limits at December 31, 2022 and 2021, respectively. The Diocese has not experienced any losses in the accounts.

Note 12. TRANSACTIONS WITH PARISHES AND RELATED ORGANIZATIONS

The Diocese collected approximately \$1,678,590 in 2022 and \$1,658,001 in 2021 from member parishes, missions, and other related entities for apportionment, repayment of revolving loans, expense reimbursements for salaries, and rents. Approximately \$490,715 of total receivables at year-end 2022, and \$466,689 at year-end 2021, represent amounts owed by member parishes and missions for these transactions.

NOTES TO FINANCIAL STATEMENTS

December 31, 2022 with summarized comparative financial information as of and for the year ended December 31, 2021

The Diocese paid \$378,877 in 2022 and \$315,929 in 2021 in assessments to its national organization, the Domestic and Foreign Missionary Society of the Protestant Episcopal Church in the United States of America (The Episcopal Church). Payments to the church pension fund sponsored by The Episcopal Church for lay employees and clergy employed by the Diocese amounted to \$145,200 in 2022 and \$132,111 in 2021.

Certain of these transactions are separately disclosed in the financial statements and footnotes.

The Episcopal Diocese of Rhode Island established the Diocesan Investment Trust under a Declaration of Trust and by special act of the General Assembly of the State of Rhode Island. The Episcopal Diocese of Rhode Island was also made Trustee of the Trust by that Declaration. Investments maintained by the Trust on behalf of the Episcopal Diocese of Rhode Island represent approximately 63% of the fair market value of the assets held by the Trust. The remainder of the assets held by the Trust are investments by churches affiliated with the Diocese of Rhode Island.

Note 13. LEASES

The Diocese (the lessor) leases several properties to others under various lease agreements.

Approximate future minimum lease income to be received from such non-cancelable operating leases is as follows:

<u>Year</u>	<u>Amount</u>
2023	\$ 441,510
2024	74,535
2025	44,860
2026 and thereafter	. 0

Note 14. LINE OF CREDIT

The Diocese obtained a \$1,500,000 revolving line of credit with a bank in 2022, secured by real estate owned by the Diocese. The Diocese also expensed one-time costs of \$31,972 in 2022 to obtain the line of credit. The line requires an annual maintenance fee of \$5,000, subject to waiver by maintaining a certificate of deposit with the lender with a minimum balance of \$150,000. The Diocese is currently maintaining that certificate of deposit. Borrowings under the line bear interest at the bank's prime rate plus 0.250% (7.75% at December 31, 2022). Accrued interest and principal are due at maturity (June 16, 2027). At December 31, 2022, there was no outstanding balance.

NOTES TO FINANCIAL STATEMENTS

December 31, 2022 with summarized comparative financial information as of and for the year ended December 31, 2021

Note 15. RISKS AND UNCERTAINTIES

COVID-19

Revenue of the Diocese is dependent on contributions and apportionment fees charged to affiliated churches, which are predominantly supported by contributions from individuals and investment income. Developments in response to the coronavirus pandemic may still have future impacts on the Diocese and its affiliated churches' contribution revenue and therefore may affect future revenue.

The Diocese is closely monitoring its investments, revenues, and liquidity as well as the financial status of its affiliates to guard against any negative effects from the corona virus and recent market declines. These financial statements do not include any adjustments related to these events.

Affiliated entity

An affiliated not-for-profit healthcare provider ceased its operations, and all its patients were transferred to other, appropriate facilities on or by August 1, 2020. The closure of this enterprise is not expected to require economic assistance from the Diocese. These financial statements do not include any adjustments related to this event.